

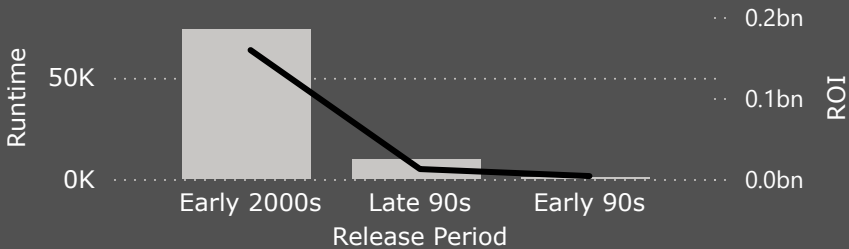
MOVIE INDUSTRY ANALYSIS

Insights

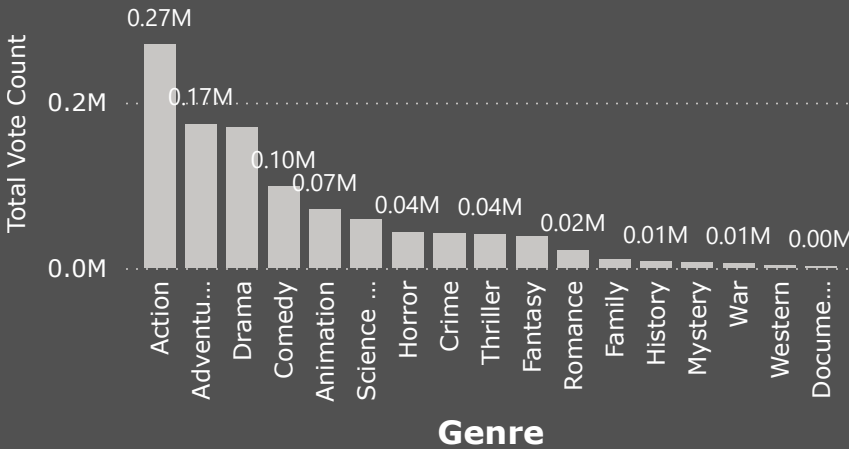
- Total Budget: 366M & Total Revenue: 123bn. Indicating high profits, with a massive revenue-to-budget ratio.
- Universal Pictures, Columbia Pictures, and Paramount Pictures have the highest popularity and vote averages. These companies likely produce the most well-received films.
- The USA (280 863 revenue, 23 661 ROI) leads, but Canada and Australia

Total Runtime and ROI by Release Year

● Sum of runtime ● Sum of ROI



Total Vote Count per Genre



Total Budget
366M

Total Revenue
123bn

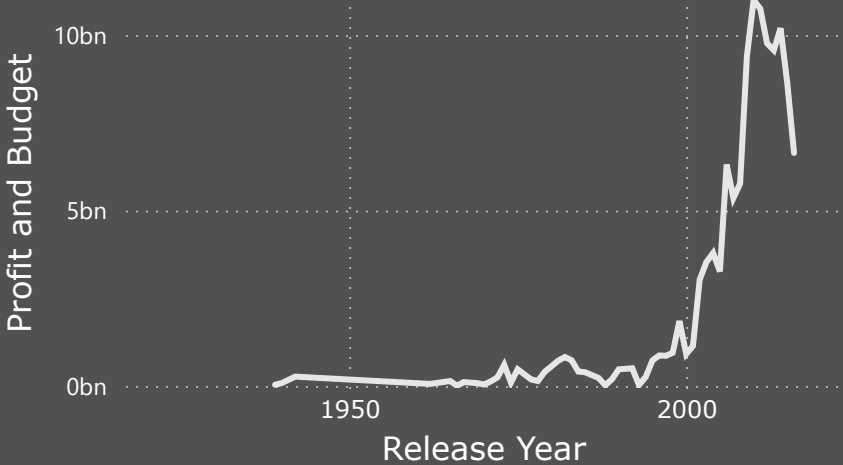
Search Movie Title

All

production_company	Sum of popularity	Sum of vote_average
Universal Pictures	2,093.31	381.30
Columbia Pictures	1,794.96	260.90
Paramount Pictures	2,396.03	243.40
Walt Disney Pictures	1,743.85	197.50
New Line Cinema	1,139.69	193.90
Village Roadshow Pictures	1,194.99	132.30
Twentieth Century Fox Film Corporation	1,077.13	129.60
Summit Entertainment	621.44	83.60
Total	28,412.09	4,831.00

production_country	Sum of revenue	Sum of ROI
Australia	2184538574	264916
Austria	7938872	5192
Bahamas	141195658	256619
Belgium	72629670	28851
Brazil	8784318	3313
Bulgaria	11798122	8226
Canada	4466635575	1094522
China	3014787638	234864
Czech Republic	302469017	17183
Denmark	1777699	6049
Finland	21148829	7732
France	1691614910	510238
Germany	2515202265	880427
Total	123098325741	174997554

Total Profit and budget



Total Budget per Release Period

