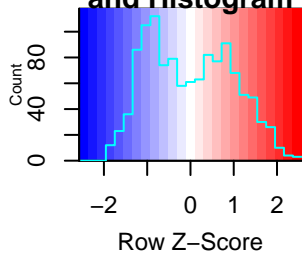
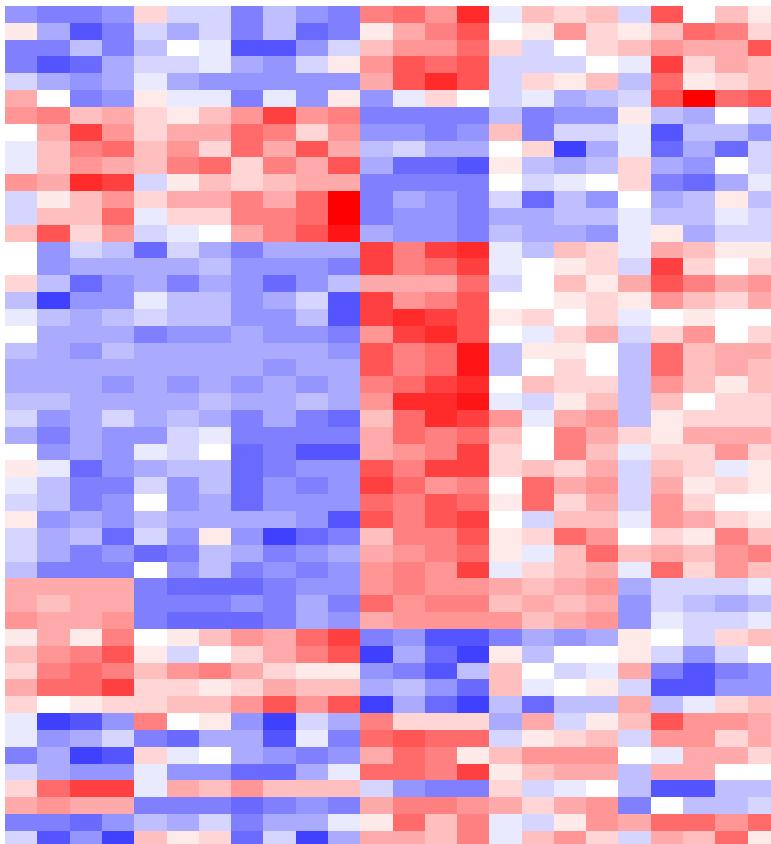
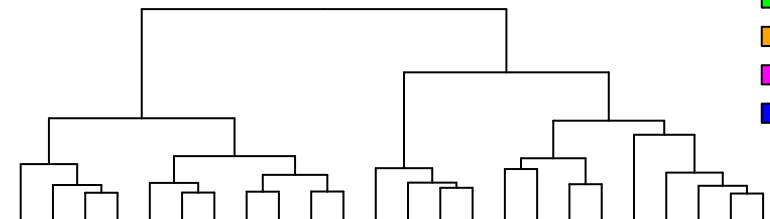


# Color Key and Histogram



## DEGs FS\_Th – FS\_beads

- FS\_beads
- FS\_Th
- B\_beads
- B\_Th
- FS\_ThCSE
- B\_ThCSE



CDC14B  
OSBP2  
SLC12A2  
CYP27B1  
ITGA3  
ENPP2  
CARD17  
PTPRN2  
TBC1D4  
HS.495112  
FAM105A  
RTP4  
ZBP1  
LGALS9  
F12  
HS.415576  
MAST4  
C9ORF21  
LOC440731  
TNFRSF8  
FAM150B  
LOC285016  
DHRS9  
LOC728816  
BCAT1  
TUBB3  
KBTBD11  
PALLD  
CA2  
NAPSA  
SLC25A4  
HS.66187  
EMP1  
RCAN2  
AK3L1  
P4HA1  
HS.10862  
SP110  
CD38  
P2RY5  
UBASH3A  
CASP1  
BATF  
PRDX4  
PAPD5  
B4GALT5  
RAB8B  
BNIP3  
IL17F  
S100A6

112 122 52 42 94 34 24 22 92 12 102 113 43 63 53 64 114 54 44 14 93 33 23 13