



Maji Ndogo Water

National water survey results

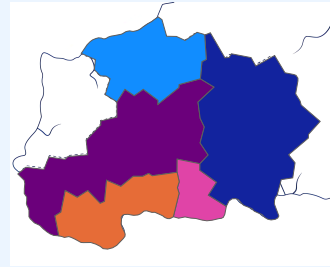
Sokoto

Kilimani

Hawassa

Amanzi

Akatsi



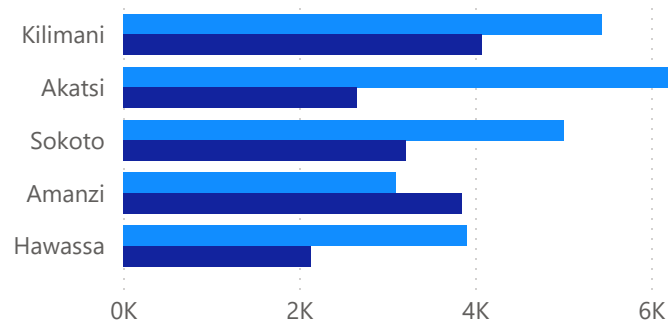
Total Budget (USD)

\$147M

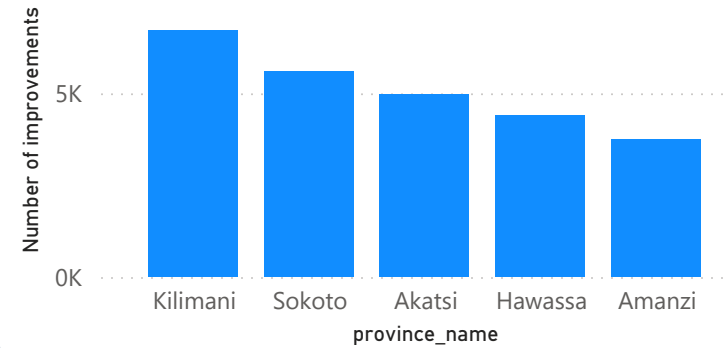
%Pop Access to basic water

14%

● Rural ● Urban



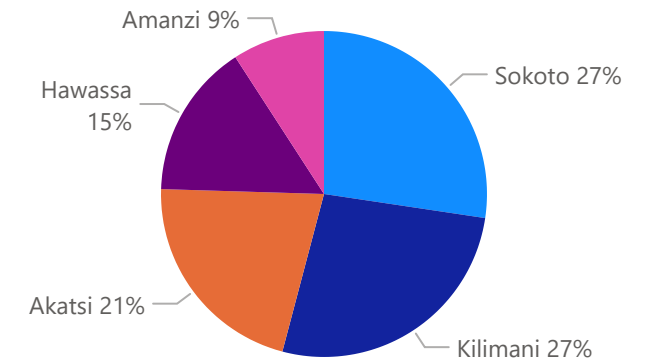
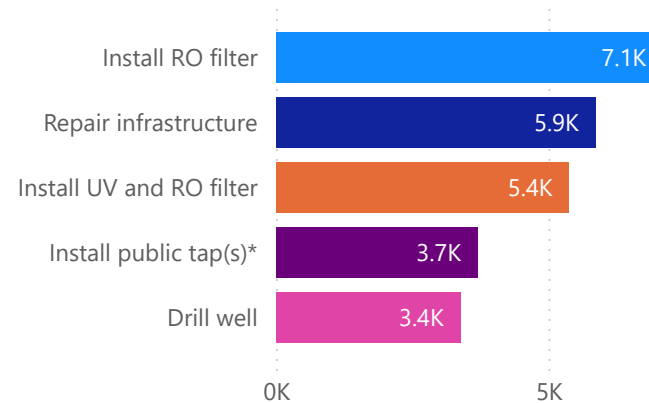
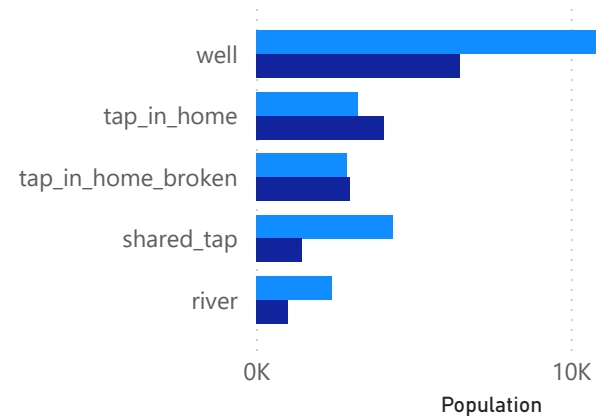
Number of improvements



Province

Improvements

Province	Population	Qty	Budget
Sokoto	5774434	5603	40,151,475.00
Kilimani	6584764	6700	39,249,225.00
Akatsi	5993306	4963	31,355,075.00
Hawassa	3843810	4384	22,553,325.00
Amanzi	5431826	3748	13,428,275.00
Total	27628140	25398	146,737,375.00





Sokoto Report

National

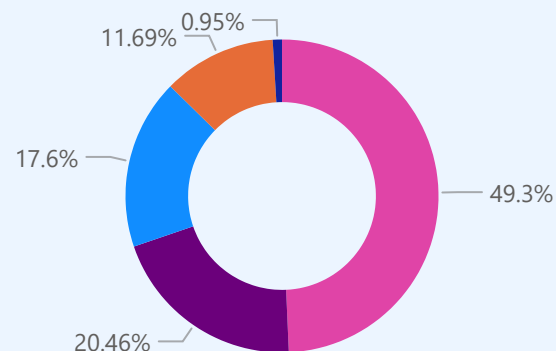
Kilimani

Hawassa

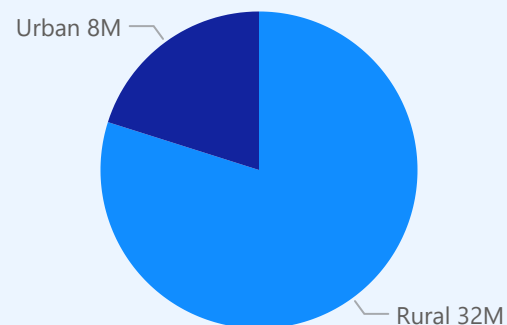
Amanzi

Akatsi

Budget Allocation



Rural/Urban Spending

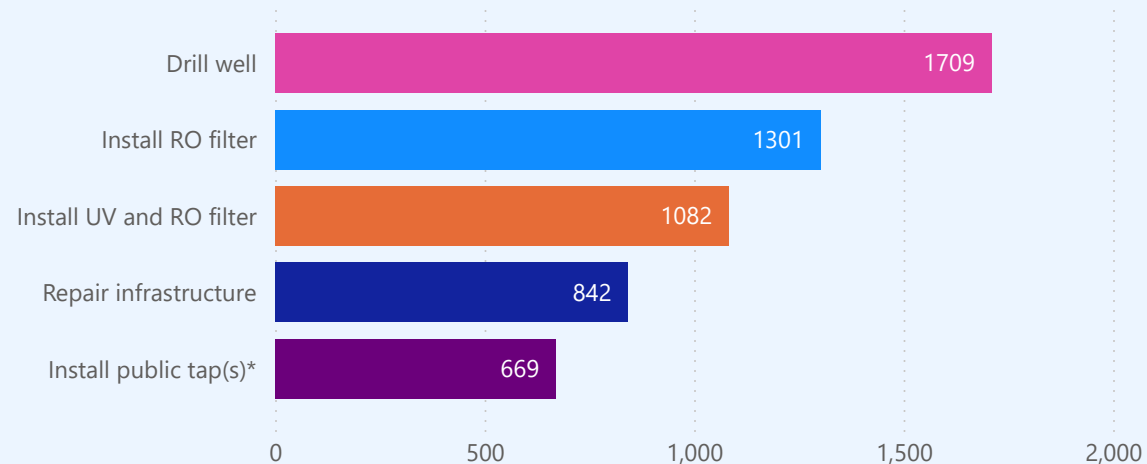


Total Budget

\$40.15M

Aggregated_improvements	Qty	Budget
Drill well	1709	\$19,796,500
Install RO filter	1301	\$7,066,500
Install UV and RO filter	1082	\$4,692,800
Repair infrastructure	842	\$381,675
Install public tap(s)*	669	\$8,214,000
Total	5603	\$40,151,475

Improvements



town_name	Population	Count of improvement	Budget	Cost/Citizen
Rural	3989718	3852	\$32,075,025	\$8.04
Ilanga	420790	415	\$1,768,950	\$4.20
Majengo	338162	332	\$1,555,550	\$4.60
Kofi	295438	278	\$1,394,350	\$4.72
Bahari	259578	254	\$1,204,700	\$4.64
Marang	256826	265	\$1,183,900	\$4.61
Cheche	213922	207	\$969,000	\$4.53
Total	5774434	5603	\$40,151,475	\$6.95



Kilimani Report

National

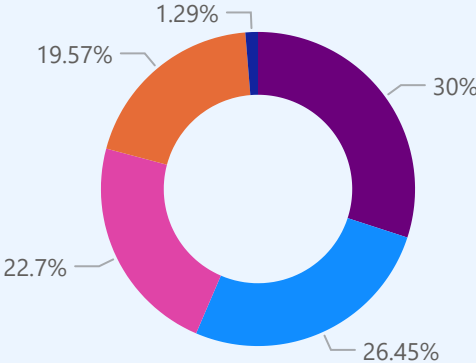
Sokoto

Hawassa

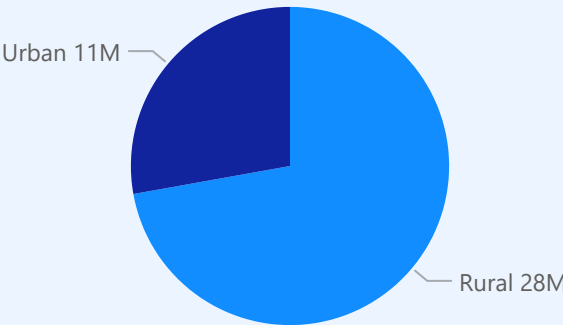
Amanzi

Akatsi

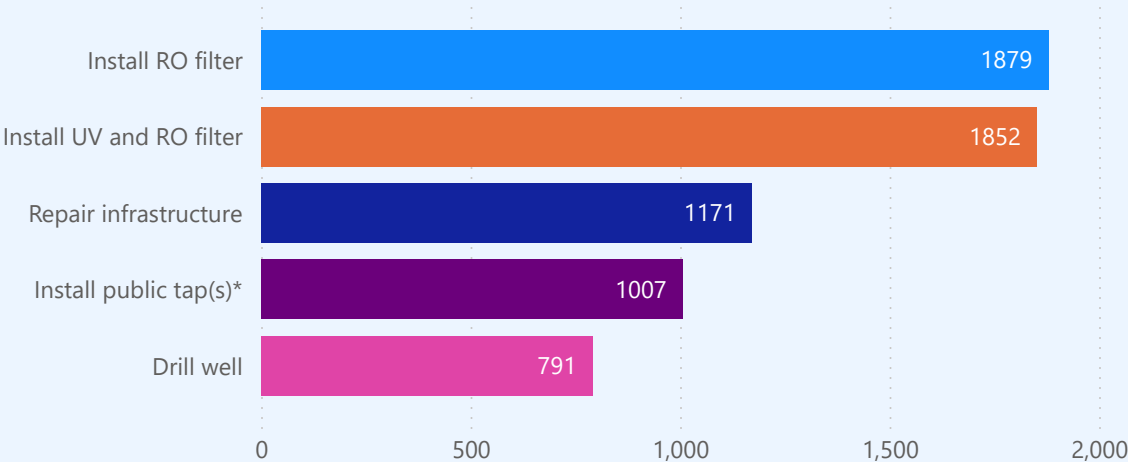
Budget Allocation



Rural/Urban Spending



Improvements



Total Budget

\$39.25M

Aggregated_improvements	Qty	Budget
Install RO filter	1879	\$10,380,300
Install UV and RO filter	1852	\$7,680,000
Repair infrastructure	1171	\$505,925
Install public tap(s)*	1007	\$11,775,000
Drill well	791	\$8,908,000
Total	6700	\$39,249,225

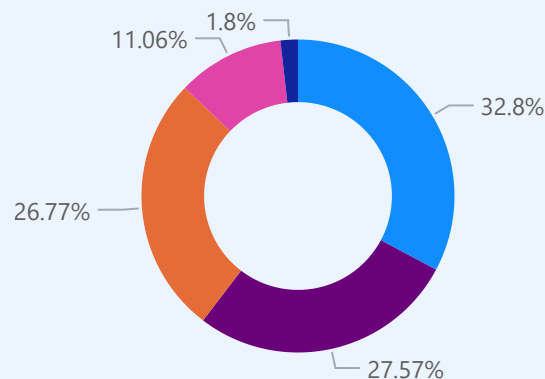
town_name	Population	Count of improvement	Budget	Cost/Citizen
Rural	4054284	4033	\$28,331,025	\$6.99
Zuri	857186	540	\$3,357,400	\$3.92
Mrembo	494438	655	\$2,332,650	\$4.72
Harare	416282	533	\$1,834,050	\$4.41
Isiqalo	392316	499	\$1,786,250	\$4.55
Amara	370258	440	\$1,607,850	\$4.34
Total	6584764	6700	\$39,249,225	\$5.96



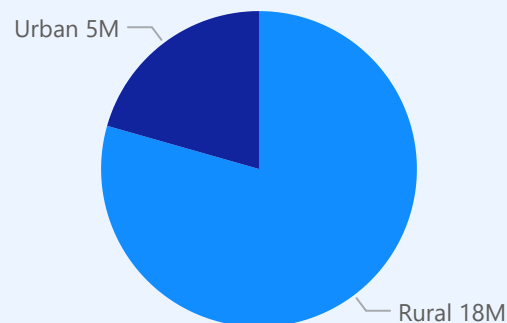
Hawassa Report

- National
- Sokoto
- Kilimani
- Amanzi
- Akatsi

Budget Allocation



Rural/Urban Spending

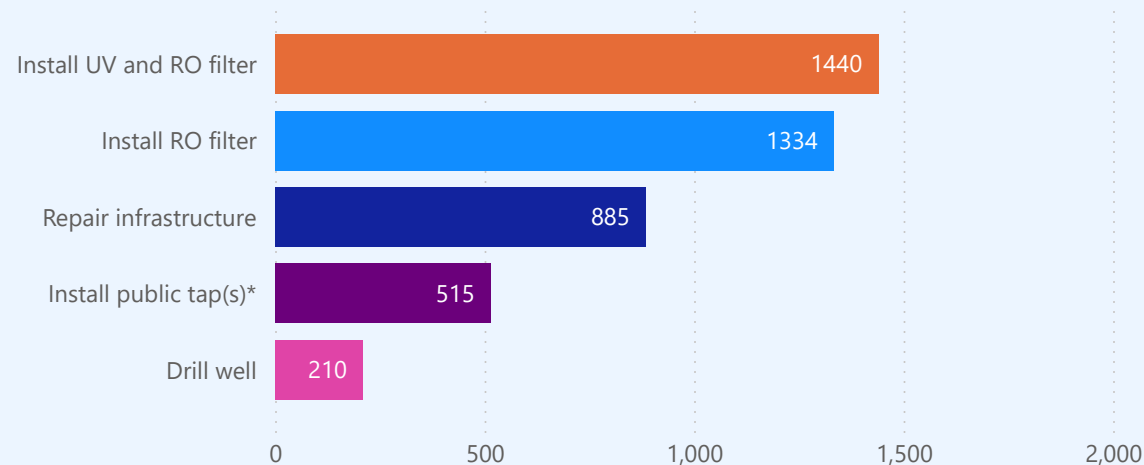


Total Budget

\$22.55M

Aggregated_improvements	Qty	Budget
Install UV and RO filter	1440	\$6,036,800
Install RO filter	1334	\$7,398,300
Repair infrastructure	885	\$405,475
Install public tap(s)*	515	\$6,218,000
Drill well	210	\$2,494,750
Total	4384	\$22,553,325

Improvements



town_name	Population	Count of improvement	Budget	Cost/Citizen
Rural	2859154	2928	\$17,909,325	\$6.26
Serowe	235050	129	\$329,350	\$1.40
Amina	179894	342	\$1,100,050	\$6.11
Deka	163128	277	\$827,350	\$5.07
Djenne	145316	256	\$863,200	\$5.94
Zanzibar	137956	235	\$773,700	\$5.61
Yaounde	123312	217	\$750,350	\$6.08
Total	3843810	4384	\$22,553,325	\$5.87



Amanzi Report

National

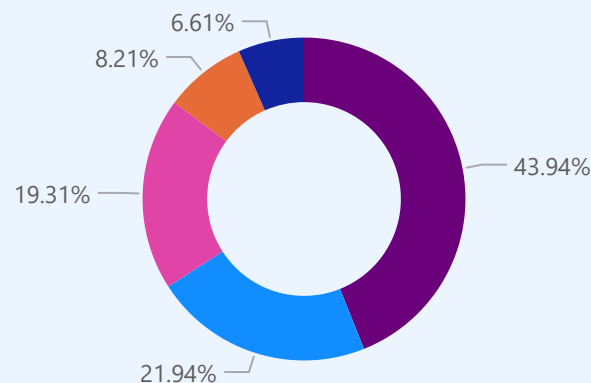
Sokoto

Kilimani

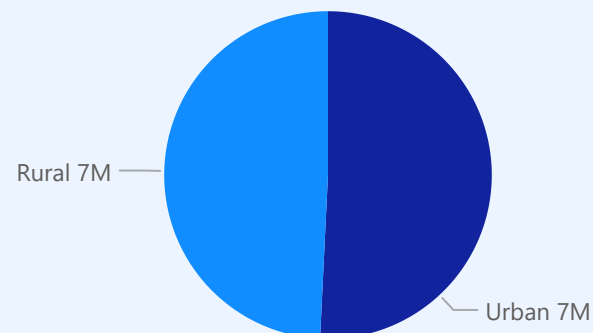
Hawassa

Akatsi

Budget Allocation



Rural/Urban Spending

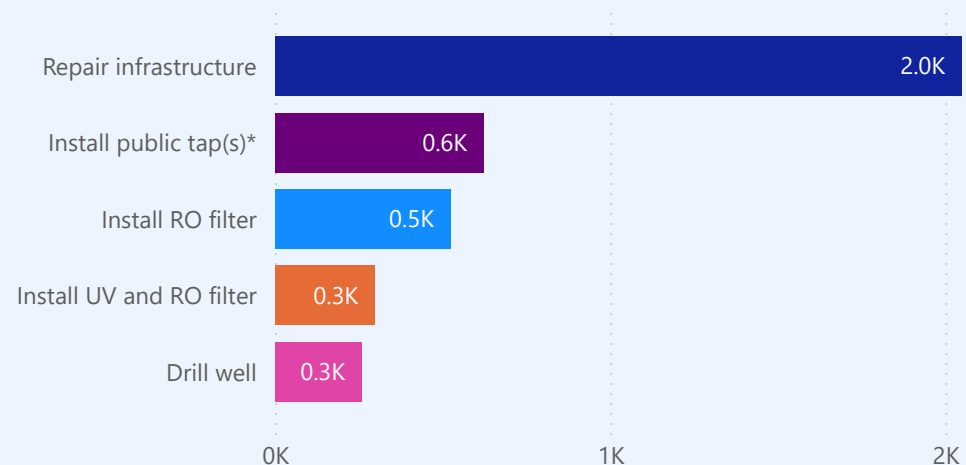


Total Budget

\$13.43M

Aggregated_improvements	Qty	Budget
Repair infrastructure	2048	\$887,075
Install public tap(s)*	622	\$5,900,000
Install RO filter	523	\$2,946,300
Install UV and RO filter	297	\$1,102,400
Drill well	258	\$2,592,500
Total	3748	\$13,428,275

Improvements



town_name	Population	Count of improvement	Budget	Cost/Citizen
Rural	2135046	1702	\$6,610,425	\$3.10
Asmara	834026	503	\$1,722,900	\$2.07
Dahabu	747662	200	\$1,251,750	\$1.67
Pwani	497522	296	\$905,500	\$1.82
Amina	458596	589	\$1,286,100	\$2.80
Bello	385324	246	\$960,300	\$2.49
Abidjan	373650	212	\$691,300	\$1.85
Total	5431826	3748	\$13,428,275	\$2.47



Akatsi Report

National

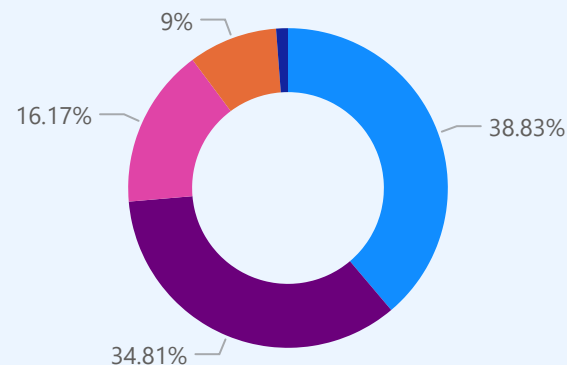
Sokoto

Kilimani

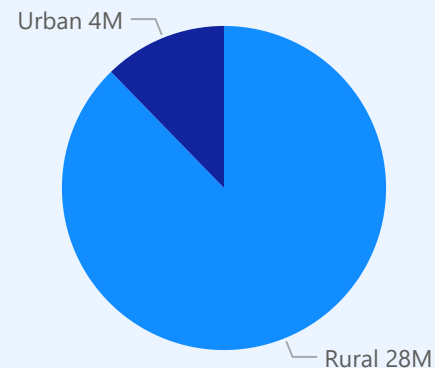
Hawassa

Amanzi

Budget Allocation



Rural/Urban Spending

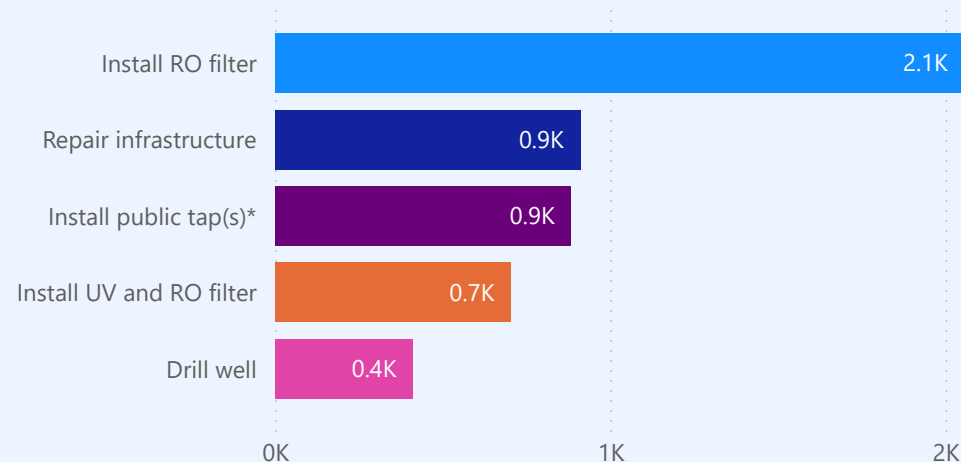


Total Budget

\$31.36M

Aggregated_improvements	Qty	Budget
Install RO filter	2056	\$12,173,700
Repair infrastructure	910	\$374,325
Install public tap(s)*	883	\$10,916,000
Install UV and RO filter	703	\$2,820,800
Drill well	411	\$5,070,250
Total	4963	\$31,355,075

Improvements



town_name	Population	Count of improvement	Budget	Cost/Citizen
Rural	4602096	3545	\$27,504,825	\$5.98
Lusaka	568068	575	\$1,540,250	\$2.71
Harare	419920	422	\$1,121,200	\$2.67
Kintampo	403222	421	\$1,188,800	\$2.95
Total	5993306	4963	\$31,355,075	\$5.23