









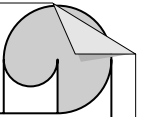
RESPONDA AS QUESTÕES DE ACORDO COM O TEXTO O MOTORISTA

QUAL O NOME DO MOTORISTA?


QUEM É PACIENTE?

QUEM FAZ BARULHO?


O QUE O MOTORISTA FAZ PARA ACALMAR AS CRIANÇAS?

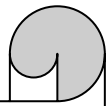


Faça a tradução das frases




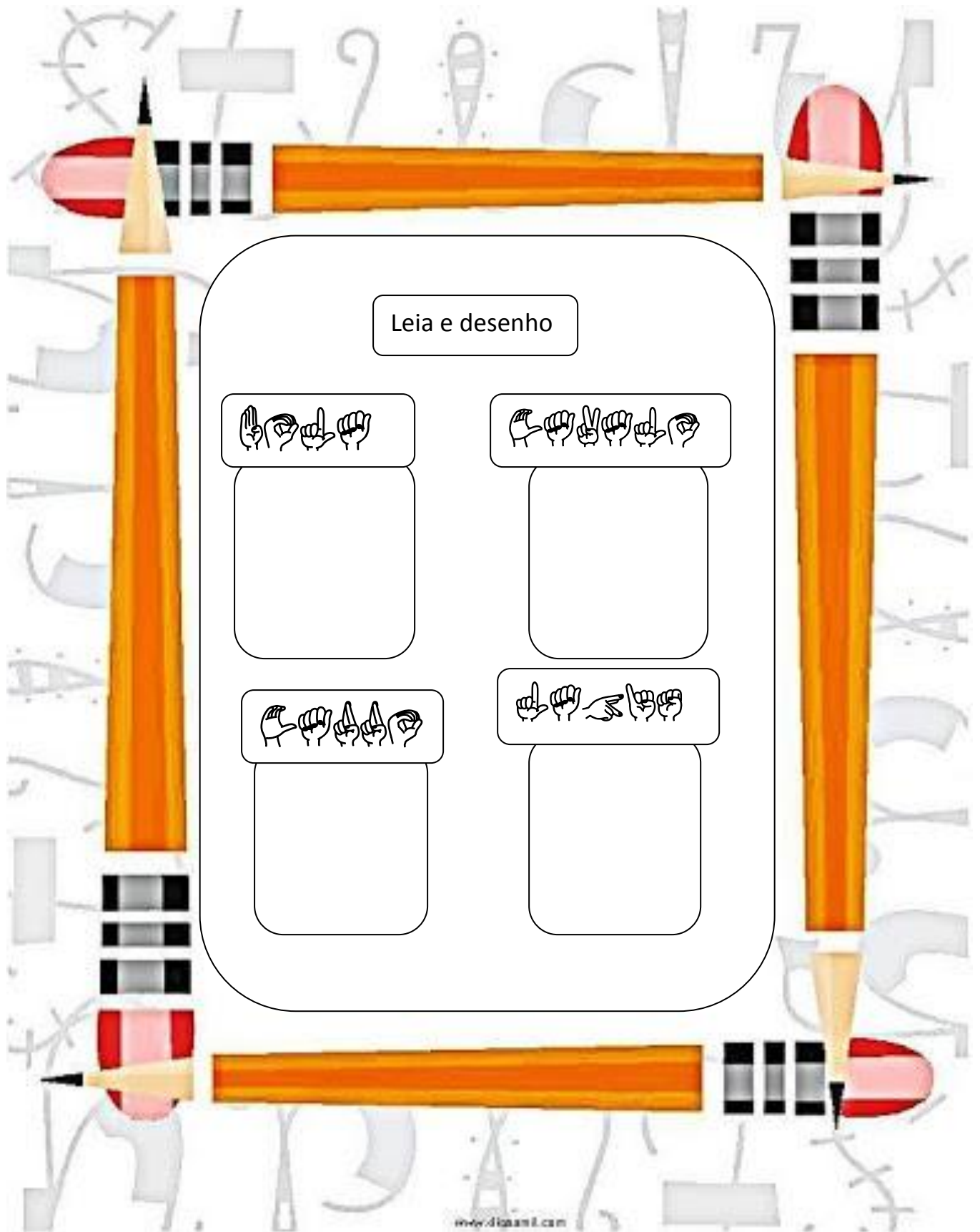
Escreva 3 palavras com 3 letras e 2 palavras com 5 letras retire das frases









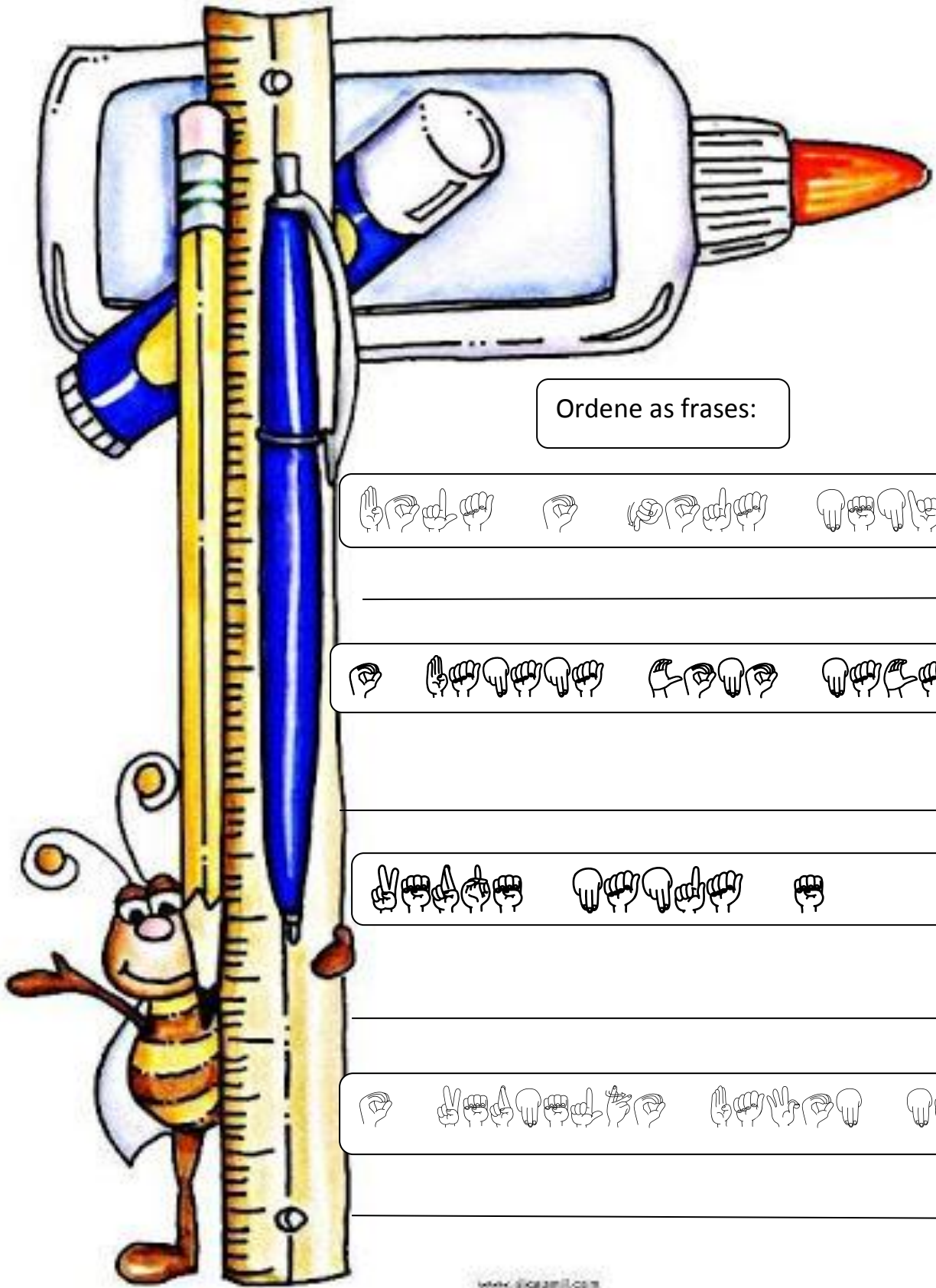
Faça a tradução das palavras e escreva no livrinho:



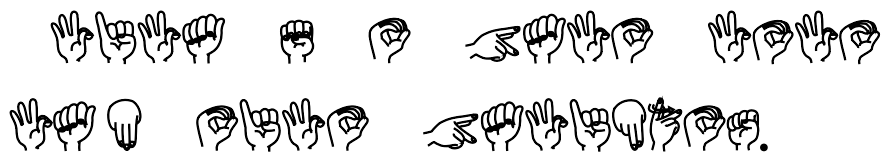
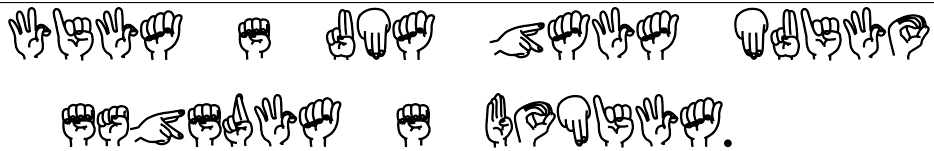


Leia e desenho





A sequence of 11 hand gestures illustrating the steps of a complex movement. The gestures are arranged in a single row, separated by spaces. The first gesture shows a hand with the index finger pointing up. The second gesture shows a hand with the index finger pointing up and the thumb pointing down. The third gesture shows a hand with the index finger pointing up and the thumb pointing down. The fourth gesture shows a hand with the index finger pointing up and the thumb pointing down. The fifth gesture shows a hand with the index finger pointing up and the thumb pointing down. The sixth gesture shows a hand with the index finger pointing up and the thumb pointing down. The seventh gesture shows a hand with the index finger pointing up and the thumb pointing down. The eighth gesture shows a hand with the index finger pointing up and the thumb pointing down. The ninth gesture shows a hand with the index finger pointing up and the thumb pointing down. The tenth gesture shows a hand with the index finger pointing up and the thumb pointing down. The eleventh gesture shows a hand with the index finger pointing up and the thumb pointing down.



QUEM É A PATA? _____

QUANTOS FILHOS ELES TEM? _____


QUAL O NOME DO PATO? _____

COMO TITA CUIDA DOS PATINHOS? _____





LEIA DEPOIS LIGUE




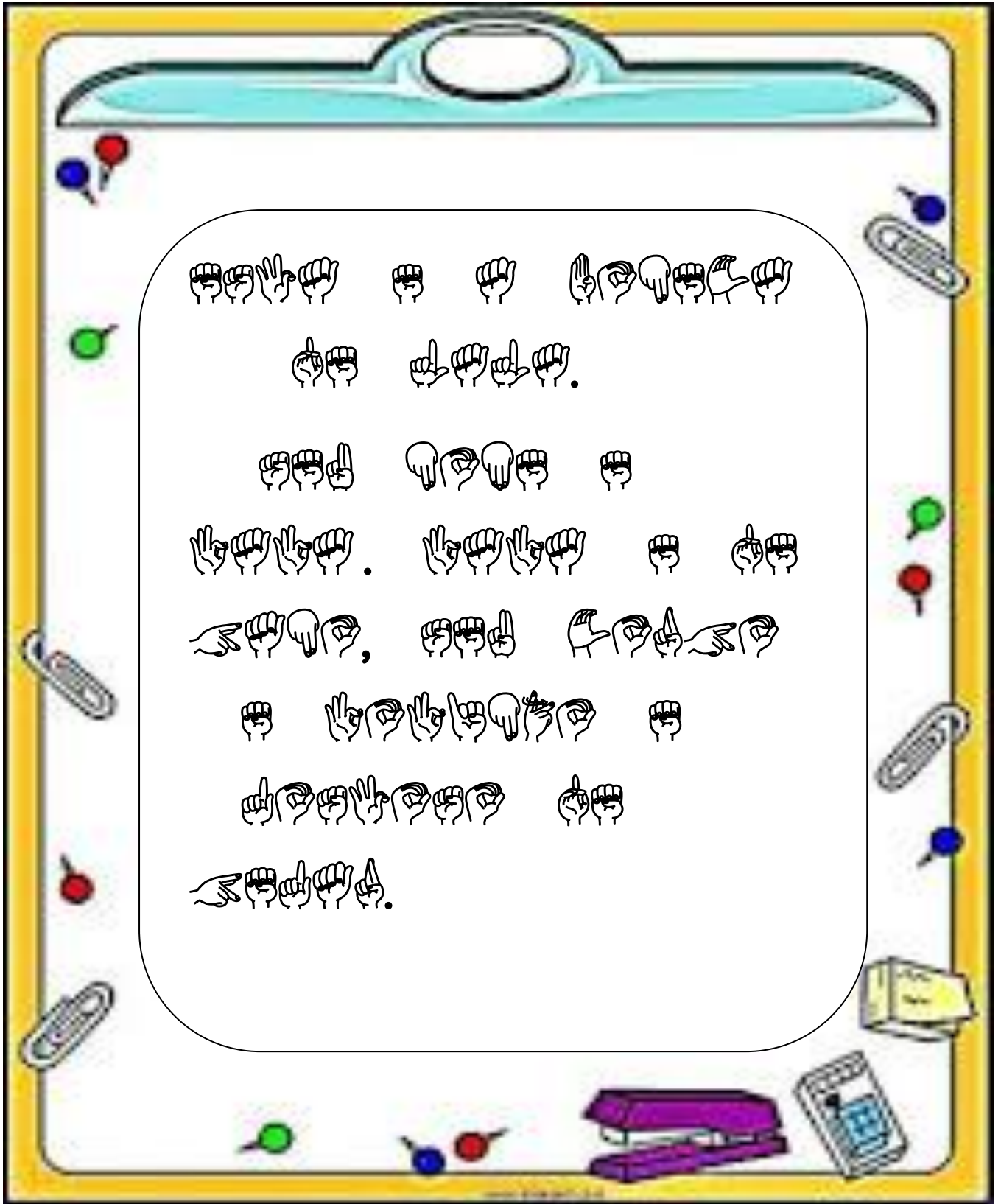


എ ഏ ഐ ഐ ഐ ഐ ഐ ഐ ഐ ഐ
ഐ ഐ ഐ ഐ, എ എ ഐ ഐ ഐ ഐ
ഐ ഐ ഐ ഐ:

- ഐ ഐ! ഐ ഐ! ഐ ഐ
ഐ! എ ഐ ഐ ഐ ഐ ഐ ഐ
ഐ ഐ ഐ ഐ ഐ എ
ഐ ഐ ഐ ഐ ഐ.









FAÇA A TRADUÇÃO DO
TEXTO: A BONECA DE LALÁ



Faça a tradução do nome dos materiais escolar












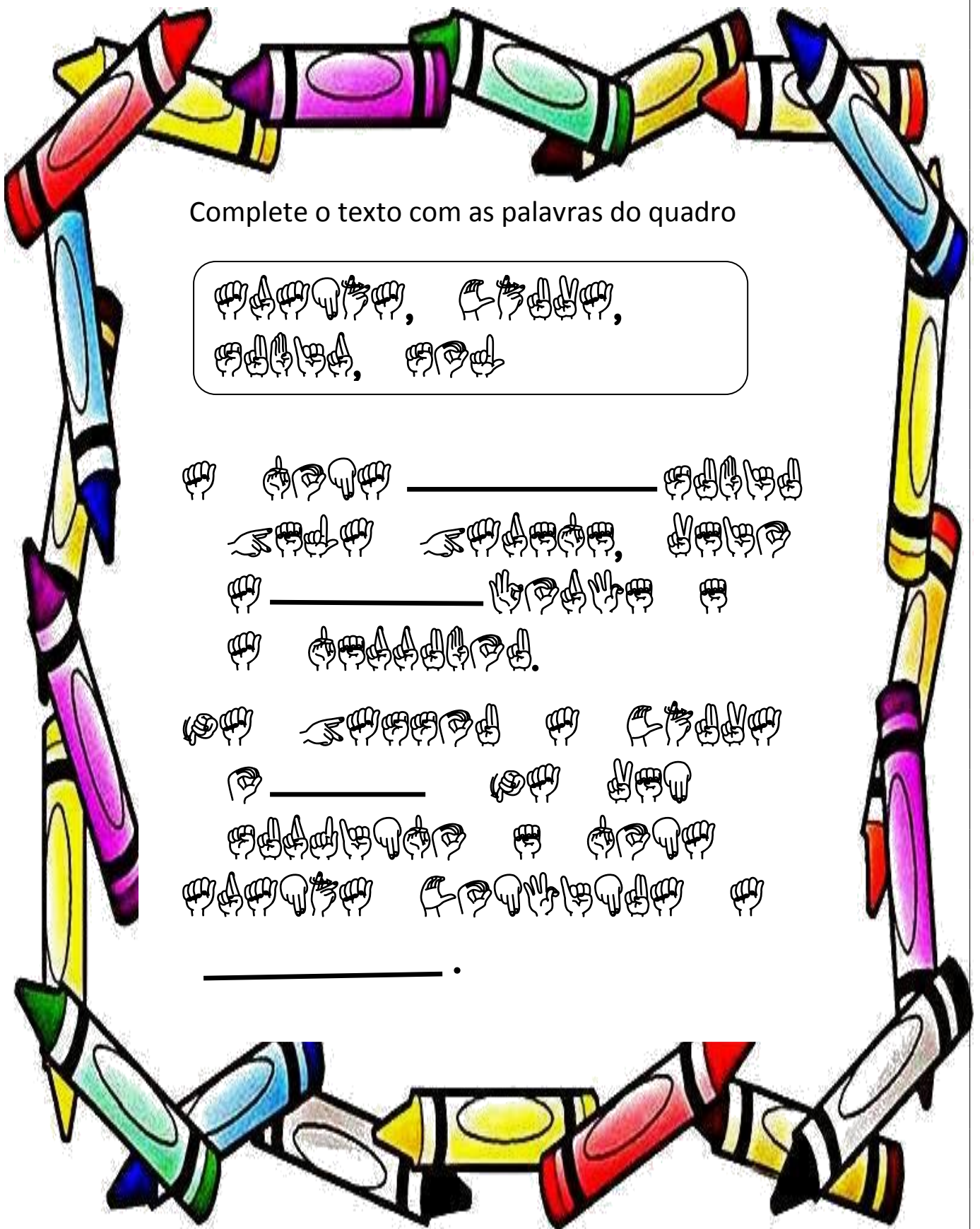












Complete o texto com as palavras do quadro

Hand gestures representing the words: **comida**, **brinquedo**, **animais**, **plantas**

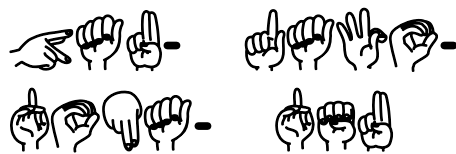
Hand gestures representing the words: **comida**, **brinquedo**, **animais**, **plantas**

Hand gestures representing the words: **comida**, **brinquedo**, **animais**, **plantas**

_____ .



Complete o texto com as palavras do quadro



_____ fotografar _____
_____ filme _____
_____ câmera _____
_____ tripé _____.



www.dicasemil.com

