

minimal.css *style guide*

01. Typography

Heading 1

Helvetica Neue, light. 36pt, #4A4A4A

Heading 2

Helvetica Neue, light. 24pt, #4A4A4A

Heading 3

Helvetica Neue, light. 20pt, #4A4A4A

Paragraph

Helvetica Neue, light. 14pt, #4A4A4A


Title

Helvetica Neue, light. 48pt #000000, .title

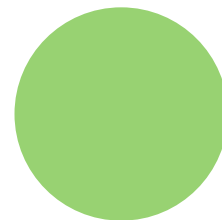
Subtitle

Helvetica Neue, light italic. 24pt #000000, .subtitle


02. Color




#7EB8D9
.blue




#98D272
.green




#F5DE6C
.yellow



#FFC273
.orange



#FF6A61
.red



#9761A8
.purple

03. Text Classes

Paragraph

*Helvetica Neue, 400 .bold, *

Paragraph

Helvetica Neue, light .italic, <i>

PARAGRAPH

Helvetica Neue, light .uppercase

paragraph

Helvetica Neue, light .lowercase

Paragraph

Monaco, 400 .code, <code>

Paragraph

Helvetica Neue, light .pull-left

Paragraph

Helvetica Neue, light .pull-right

Paragraph

Helvetica Neue, light .centered

Paragraph

Helvetica Neue, light. 24pt .lead

Paragraph

Helvetica Neue, light. 14pt .caption

minimal.css *style guide*

04. Buttons

Paragraph

Helvetica Neue, light
.btn-blue

Paragraph

Helvetica Neue, light
.btn-green

Paragraph

Helvetica Neue, light
.btn-yellow

Paragraph

Helvetica Neue, light
.btn-orange

Paragraph

Helvetica Neue, light
.btn-red

Paragraph

Helvetica Neue, light
.btn-purple

06. Blockquotes

Innovation distinguishes between
a leader and a follower.
Steve Jobs, Apple

Design is not just what it looks like and feels
like. Design is how it works.
Steve Jobs, Apple

.pull-right

05. Images

Width: 100%

Responsive Image
.responsive

Image with a border
.border
5px #4A4A4A

Image in a circle
.circle

Note

*.border and .circle also work
with block elements.*