



# Project Unilib

A SHORT VIEW OF OUR PROJECT



# Team Information

Group no: 08

Group name: Sneaky Stars

Team member 1:

Name: Nowshin Alam Owishi

Registration no.: 2018331022



Team member 2:

Name: Tahsina Bintay Azam

Registration no.: 2018331072



# Motivation For Our Project

We were always fascinated by how websites were made . This project gave us the chance to turn our fascination into a reality. We were pretty sure that we were going to work with JavaScript but we were a little confused about choosing the framework and the database. As we saw MERN stack was gaining more and more popularity day by day we decided to work with that. But some features we thought would be a lot easier if we used PostgreSQL. So, we used both in our projects by combining them together. We wanted to make something useful but unique. Then we thought why don't we make a web app that would bring all the study-related components of our varsity life in one place. So, we proceeded with this idea and the outcome is this project.

# Backend

Runtime Environment - Node(v14.18.1)

Rest API - Express (v4.17.1) - web framework for [Node.js](https://nodejs.org/en/)

GraphQL - Apollo Client (3.4.17)

Sending Mails - MailGun (v0.22.0)

Database -

- MongoDB Atlas
- PostgreSQL

Storage : (For uploading pdfs) - Firebase(v8.8.1)

# Frontend

User interface – React v17.0.2

CSS framework – Bootstrap v5.1.3

File Upload-Multer v1.4.4

For Creating HTTP requests –Axios v0.22.0

# Account Types



**Admin**

He controls the library management system, supervises user account, creates account for teacher.



**User- Student**

Basic user. He can communicate with other users through forums.



**User - Teacher**

Basic user. He can communicate with other users through forums.

# The registration Process: Students



Click to register

Shows a form like this. Student must fill every fields

Name

Session

Email

Registration Number

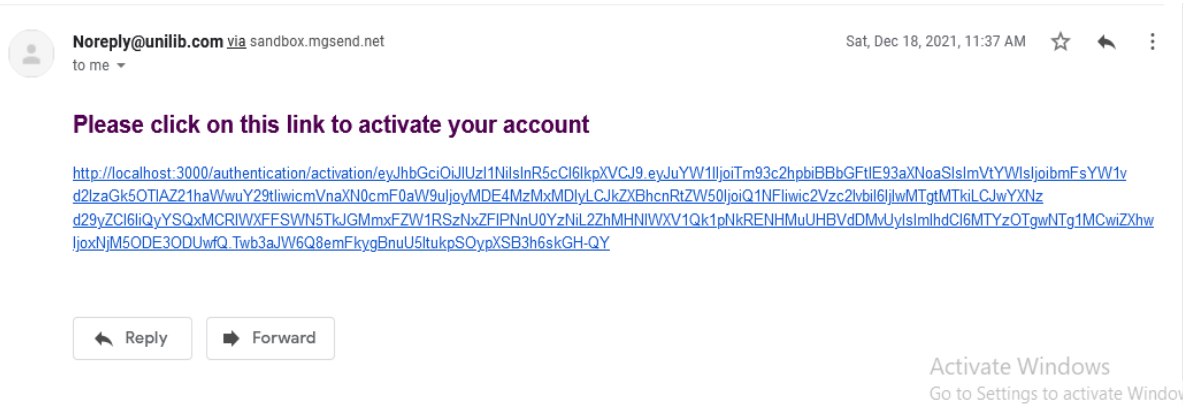
Department

Password



Activate Windows  
Go to Settings to activate Windows.

# The Verification and Login Process : Students



The activation link is sent to the provided email.  
Click on the link.

That link directs you to the login page. Now  
type your email and password and get started!

Email


Password

Login





# Login



Registered user may enter the application by clicking here

That redirects to the login page. Fill out the fields and press login to enter the application.

Email  
nowshin05.no@gmail.cor

Password  
.....


Login





# Feature Details for Admin





UNILIB

 Edit Account

 Check Reports

 Manage Users

 Issued Book List


 Register Teacher

Upload Book


Admin

Library


Log out

 Name


Tahsina Azam

 Registration Number


2018331094

 Department

CSE

 Contact

tahsina72@student.sust.edu

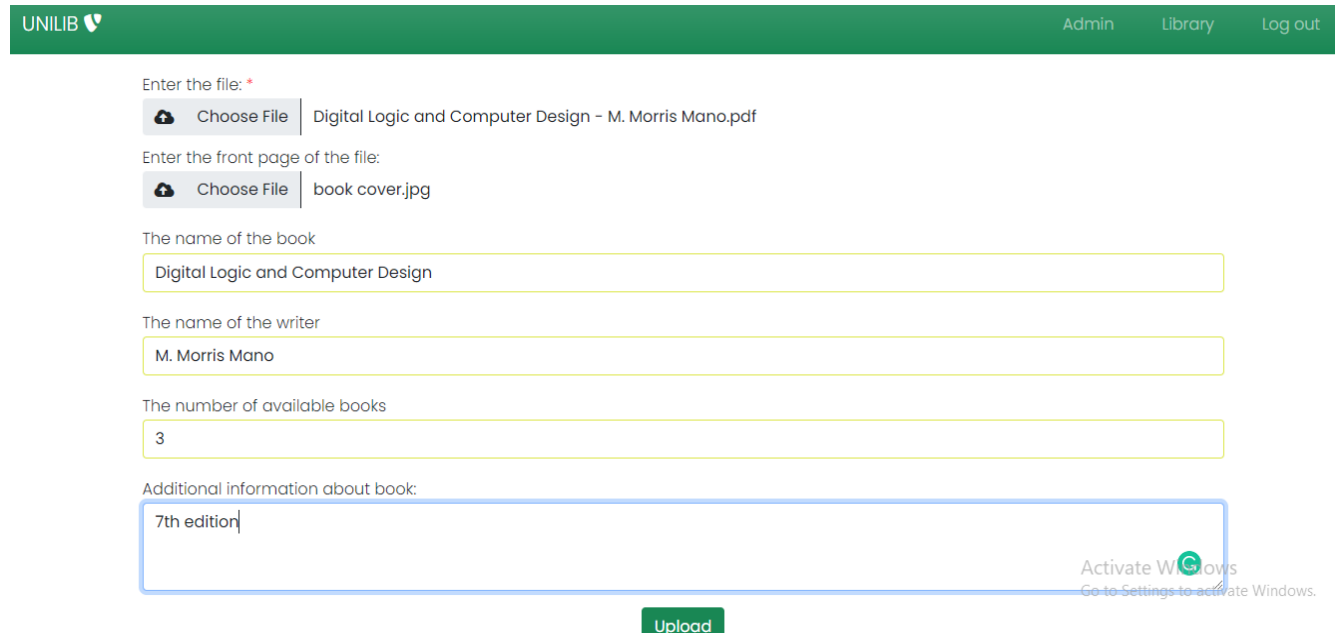
 Session

2018-19

Activate Windows

Go to Settings to activate Windows.

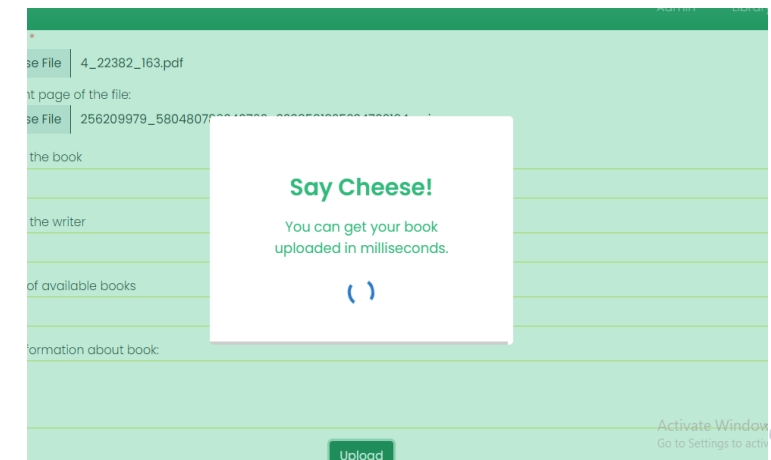
# Admin Feature: Upload Books



The screenshot shows the UNILIB Admin interface. At the top, there's a green header with the UNILIB logo and navigation links for Admin, Library, and Log out. The main form is titled 'Enter the file: \*' and includes a 'Choose File' button and a text input field containing 'Digital Logic and Computer Design - M. Morris Mano.pdf'. Below this, there's another section 'Enter the front page of the file:' with a 'Choose File' button and a text input field containing 'book cover.jpg'. The form continues with three text input fields: 'The name of the book' (containing 'Digital Logic and Computer Design'), 'The name of the writer' (containing 'M. Morris Mano'), and 'The number of available books' (containing '3'). A larger text area for 'Additional information about book:' contains '7th edition'. At the bottom right of the form, there's a green 'Upload' button. A small 'Activate Windows' watermark is visible in the bottom right corner of the form area.

A popup messages arrives while the book is getting uploaded in the storage.

Admins upload the first few pages of available hard copies with necessary information. In the case of soft copies, they can upload the whole book.



# Admin Feature: Edit and Delete Books

## Book's Informations

Title	Digital Logic and Computer Design
Author	M. Morris Mano
Number	3
Pdf Link	<a href="#">Click here to read the book</a>
Description	7th edition

Edit Book

Delete Book

Activate Windows  
Go to Settings to activate Win

Title

Author

Number of Books Available

Description

Pdf Link


Update Book

They can see and edit the book’s details, or even delete them

Activate Windows



# Admin Feature: Issue Books




**Name:** R

**Email:**  
nowshin22@student.sust.edu

**Reg. number:** 9684

**Department:** CSE

Issue This Book



**Name:** Q

**Email:** a@gmail.com

**Reg. number:** 2329

**Department:** 201

Issue This Book

Admin can issue books to any users.

They can see and search in the lists of issued books and change status from issued to returned and inform user with a email that he got back the issued book.

Type here to search issues

**User Email:**  
Nalamowishi999@Gmail.Com

**Issued Book:**  
61c02be3ea18c5d50aa9d4a4

**date:** 2022-01-02

**time:** 20:44

**status:** returned

✓

**User Email:** Atahsinam@Gmail.Com

**Issued Book:**  
61c02aa3ea18c5d50aa9d488

**date:** 2022-01-02

**time:** 23:19

**status:** returned

✓

**User Email:**  
Tahsina.Sheeva@Gmail.Com

**Issued Book:**  
61cf4605f86229cad10b69be

**date:** 2022-01-04

**time:** 23:36

**status:** returned

✓

# Admin Feature: Check Reports

**User Email:**

Tahsina.Sheeva@Gmail.Com

**Report Type:** Request for a book

**Subject:** please increase the  
copies of this book.



Admin solve problems for other users, and examine user reports.

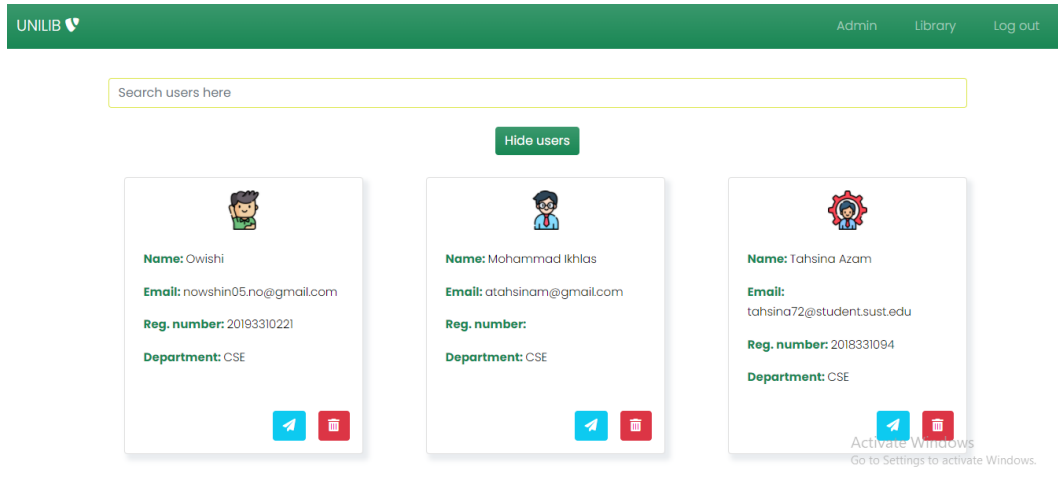
Write the subject of the email

Write the body of the email

Send

They respond to user reports and reply to them if needed.

# Admin Feature: Managing Users



They can investigate all users, delete specific user accounts and contact with them if needed.

The message which is sent from admin, the user receives it in his email.

Hello there! Contacting you from unilib :)

1

The book you requested is available now. Thanks for your cooperation

2

Send

Unilib admin Inbox x

**Noreply@unilib.com** via [sandbox.mgsend.net](#)  
to me ▾


**Hello there! Contacting you from unilib :)**


The book you requested is available now. Thanks for your cooperation


Reply


Forward


# Admin Feature: Account Registration for Teachers


   
Name


   
Session

   
Email

   
Role

   
Department









Admins fill out the forms for the teacher, where the role is Teacher. It will directly create account for teachers.

We must keep in mind that admin cannot create account for themselves. The developers are the creators of the admin account.



# Feature Details: The Users



-  [Edit Account](#)
-  [Other Users](#)
-  [Recent Uploads](#)
-  [Account History](#)


 Name
Owishi
 Registration Number
20193310221
 Department
Cse
 Contact
nowshin05.no@gmail.com
 Session
2018-19

# User feature: Getting Books from Library

Type here to search books



YOUR NAME  
Author: mizuki



DIGITAL LOGIC AND  
COMPUTER DESIGN  
Author: M. Morris Mano

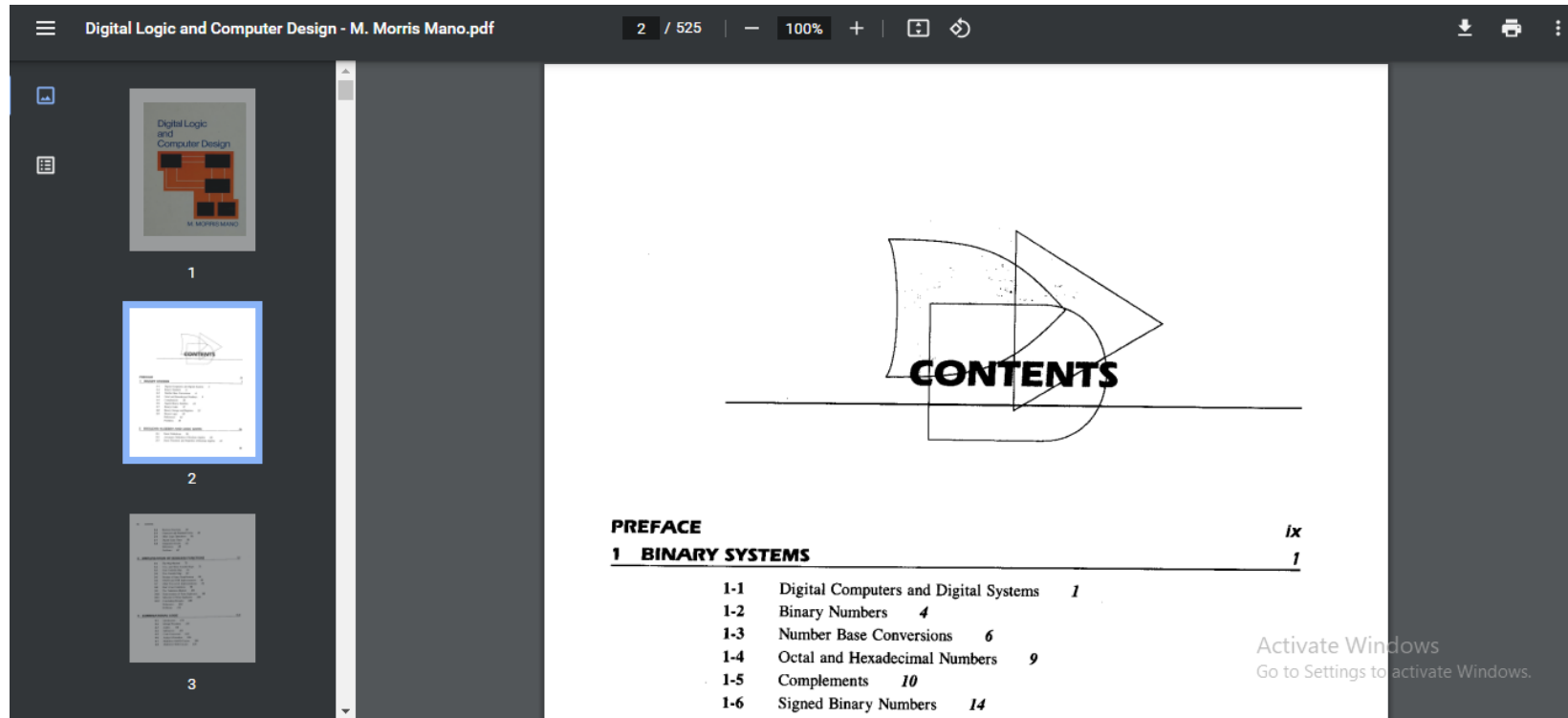
Users can search for a book. There is also a sorted book list where users can find out the recently uploaded books.

They can read about the book's information by clicking on the name.

## Book's Informations

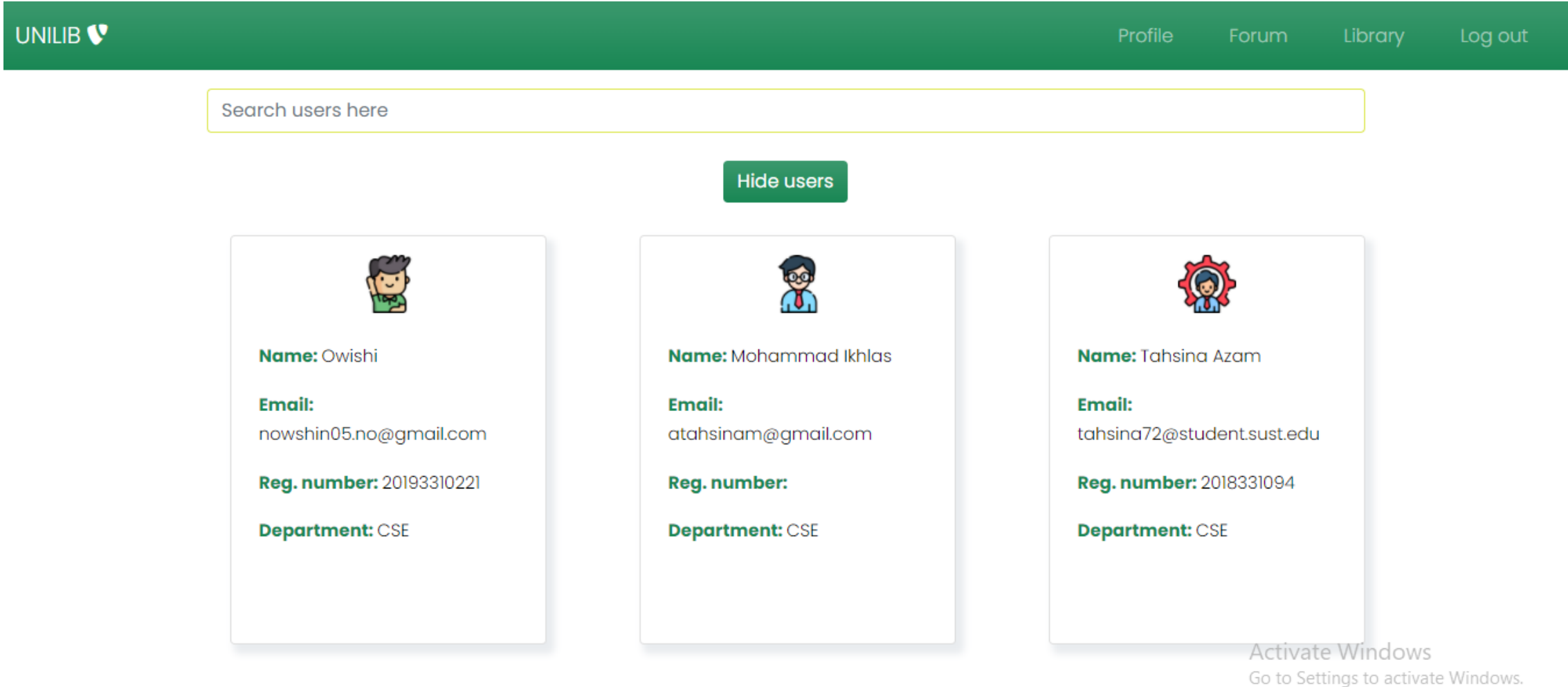
Title	Java
Author	Sheeva
Number	3
Pdf Link	<a href="#">Click here to read the book</a>
Description	A great book for learning Java

# User Feature: Reading Books



They can see the pdf, even download the pdf if they want.

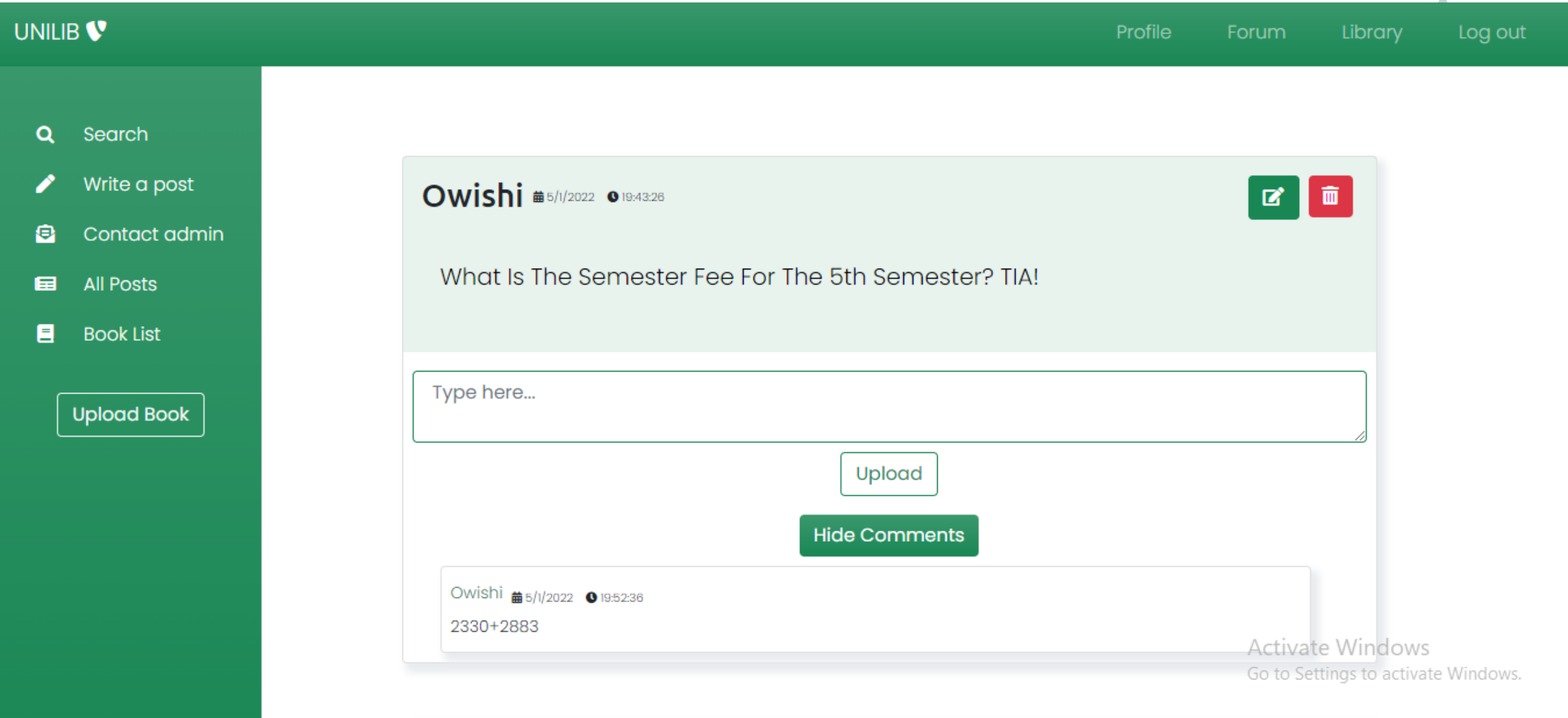
# User feature: Visiting Other Users



Users can see other users. They can search for specific users or admins.



# User Feature: The Forum



# Forum Feature: Uploading Posts and Comments

What Is The Semester Fee For The 5th Semester? TIA!

Post now

Users can upload a post and other users can comment down.

Owishi

5/1/2022 19:43:26

What Is The Semester Fee For The 5th Semester? TIA!

Write a comment

Upload

Hide Comments

Owishi



5/1/2022 19:52:36

2330+2883


# Forum Feature: Updating and Deleting Posts

Owishi

5/1/2022 19:43:26



What is the semester fee for the 5th semester? What's the deadline?  
TIA!



Submit

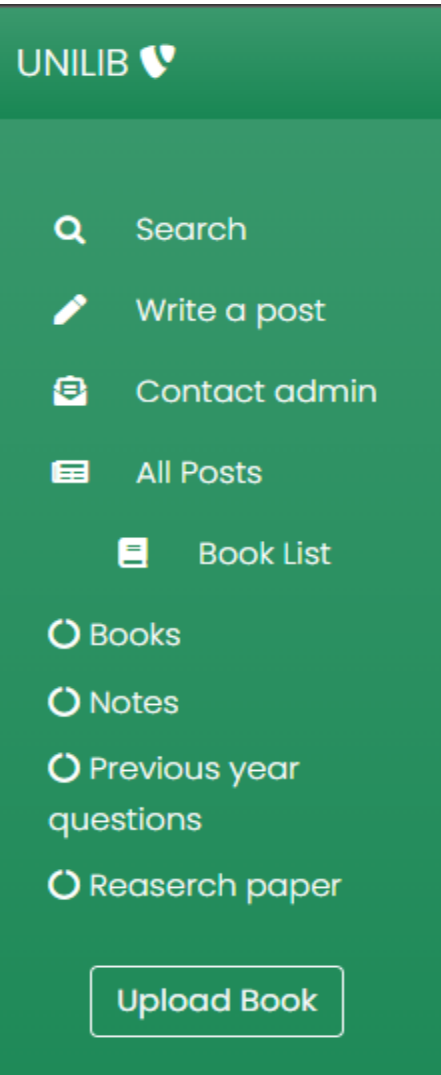
Write a comment

Upload

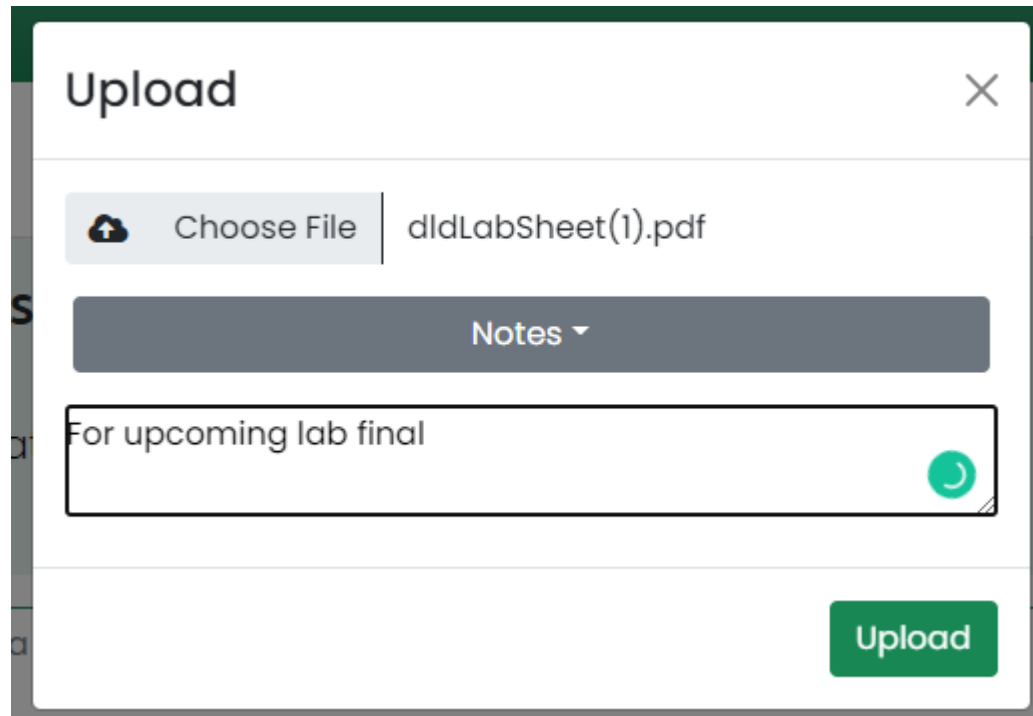
Show comments

Users can update or delete the post later if they want.

# Forum Feature: Updating and Reading Books



Users can upload a book.  
The categories are sorted  
and shown in the sidebar.



Upload

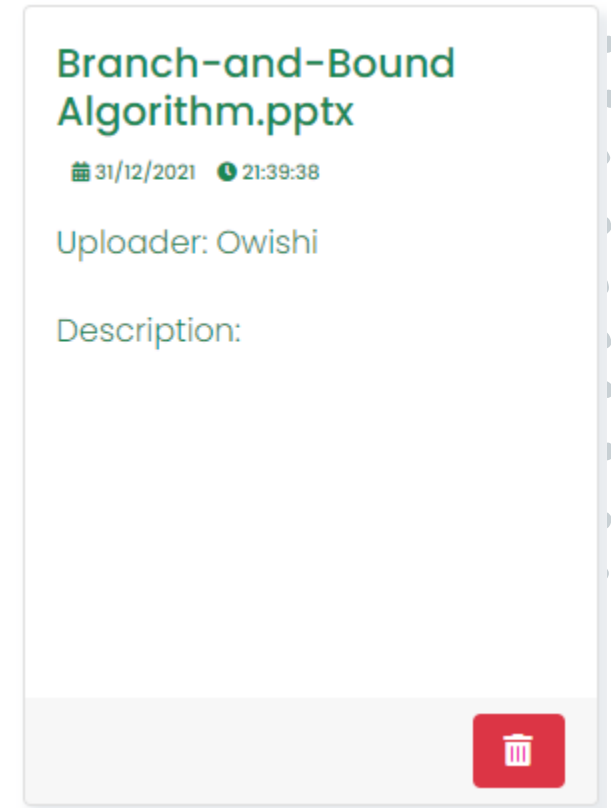
Choose File | dldLabSheet(1).pdf

Notes ▾

For upcoming lab final

Upload

User can read or  
download files by  
clicking on the  
screen.





# Forum Feature: Contacting With Admin

## Profile Feature: Seeing The Other Users

They can conduct with admins. They can search, request, recommend, or even report on books or other users.

They can search or see other user profiles

Choose category ▾

Request for a book

Feedback on a book

Report a user

Others

Send

Search users here

Hide users



**Name:** Owishi

**Email:**  
nowshin05.no@gmail.com

**Reg. number:** 20193310221

**Department:** CSE



**Name:** Mohammad Ikhlas

**Email:**  
atahsinam@gmail.com

**Reg. number:**

**Department:** CSE



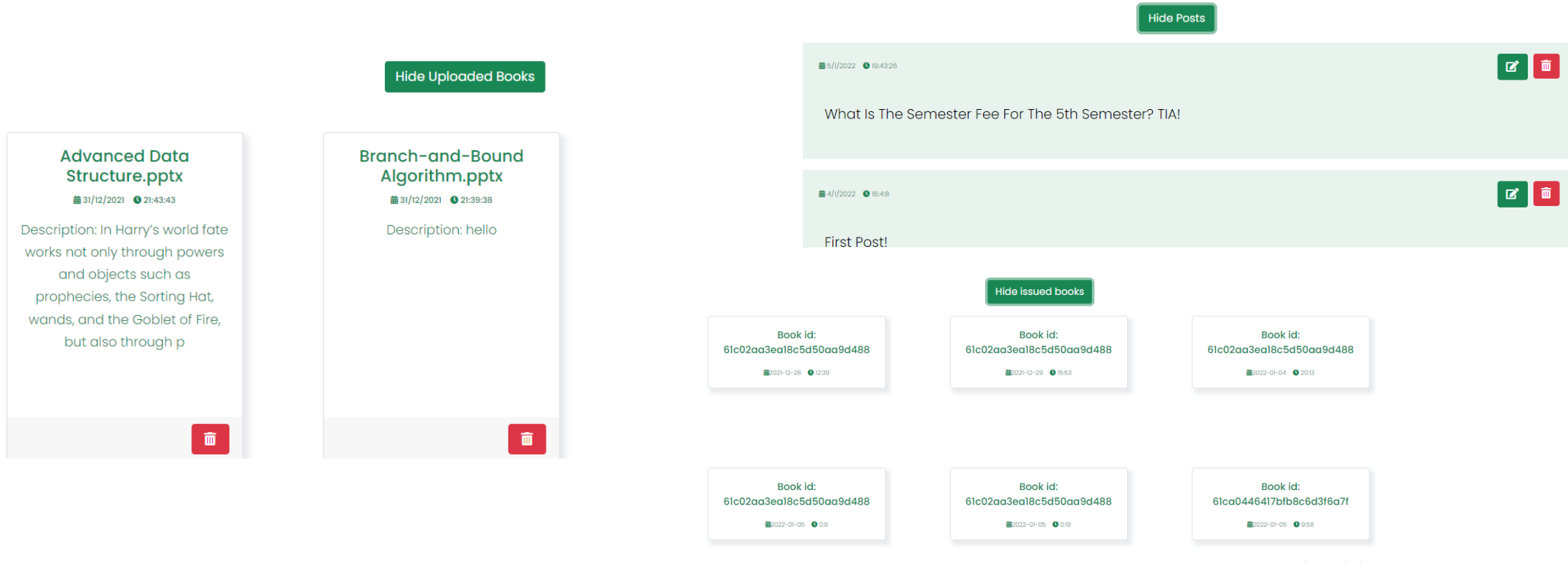
**Name:** Tahsina Azam

**Email:**  
tahsina72@student.sust.edu

**Reg. number:** 2018331094


**Department:** CSE


# User Feature: Visiting Account History





User can visit his account history. They can see all the books issued from library and the posts uploaded by them. They can modify the uploaded files and even delete them.


# Common Feature of Users and Admin: Editing Profile




 Name  
owishi

 Session  
2018-19

 Email  
nowshin05.no@gmail.com

 Registration Number  
20193310221


 Department  
cse

[Update](#)

Both types of the users can edit and modify their profile.

# Homepage footers

Leave us a message here

 Send

Any person can send message to the admins, and they can share their opinion about the project in contact with us. Again, we described our motto and features in 'about us' to provide a clear idea about the project

## An Extra Feature To Fulfil The Aim of Unilib:

It is not just a conduct system between users and libraries. It is more than that. To make it more flexible for users, we introduced Forum. It is free from the admin's supervision.

### Features of Forum:

- Users can search for books by title and author.
- They can share notes, books, research papers with users.
- They can delete books uploaded by them.
- They can download the pdfs from the library.
- They are free to discuss their academic issues. They can search or delete posts.

We tried our best to implement all the features perfectly. In the end, Unilib is a user-friendly library and resource management system. It assembles a swift media for academic help for both students and teachers.

Contributors: [Nowshin Alam Owishi](#) [Tahsina Bintay Azam](#)

© 2021 Copyright: Dept. of CSE, SUST, BD

Activate Windows  
Go to Settings to activate Windows.

# Implemented features

## **Students and Teachers - the users**

- Access the library to view all the books.
- Update their account details.
- Access the given pdf link to read the index or first few pages of the books.
- Search books by name/writer's name and even subject (if given in the description).
- Also check the availability of books in the library and all the other details.
- See the list of books they have been issued with date and time and details.
- Search for other users by their name/role /department /email.
- Write posts in forum.
- Delete their posts in forum.
- Update their posts in forum.
- Comment on their and others posts in forum.
- Search out posts of a specific person and also resources from forum.
- Contact admin from forum.
- When users return the issued book from library they get a confirmation mail about returning the book.
- All the resources in the forum would be available in one place and students and teachers can upload any type of file in the forum.
- Users can read those uploaded books online and even download them.

## Admins

- Admin account is created by the administrator who has direct access to the database.
- Log in with the same page as users.
- Register users directly.
- Update their account details.
- See other users with account.
- Delete the account of a person if reported and verified fake.
- Also delete his own account.
- Directly contact a user via email from the manage user section.
- Admins have a separate library.
- Add new books in the library (with their pdfs and picture of the front page of the book).
- See the details of the books and edit them and delete them.
- Issue books and see all the issued books in one place.
- Search issued book history by issue dates and they can change the book status from issued to returned.
- View all the reports sent to them.
- Delete reports .
- Reply to the reports if they consider the report important.
- Search other users in their list by their name/role /department /email in manage user section.

## Other implemented features

- Cookie-based authentication.
- Completely hashed passwords.
- Protected routes.

# Unimplemented Features

- User can't delete their accounts. Only admin can.
- Voting (upvoting/downvoting) options in the post.



# Contribution

Team member 1 - Nowshin Alam Owishi

In 55% submission -

Backend and frontend of Forum

In 100% submission -

1. Frontend of the whole project - 70%
2. Backend and frontend of the Forum part

Team member 2 - Tahsina Bintay Azam

In 55% submission -

Backend and frontend except Forum

In 100% submission -

1. Frontend of the whole project - 30%
2. Backend except the Forum part

It is a rough calculation of our contribution. Basically we participated and practiced more or less in every field as required. We couldn't create an accurate picture as contributions are mixed up.