

ARAGAN INTERNATIONAL PETROL



SALES DISTRIBUTION DASHBOARD

MONTH

Apr	Feb	Jun	Nov
Aug	Jan	Mar	Oct
Dec	Jul	May	Sep

TOTAL_SALES

\$984.5...

Sum of ACTUAL AMOUNT

TOP 3 CUSTOMER

Customer33

\$60,927

Sum of ACTUAL AMOUNT

Customer22

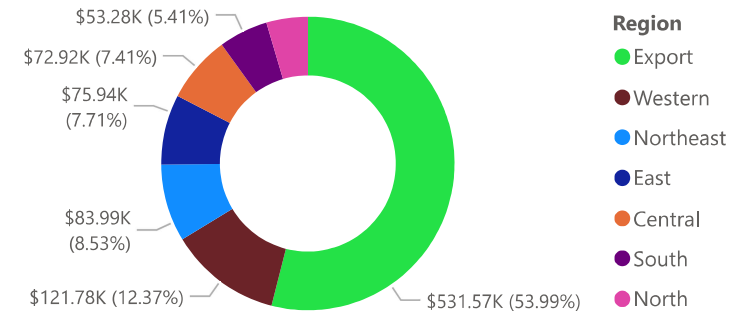
\$45,110

Sum of ACTUAL AMOUNT

Customer23

\$43,064

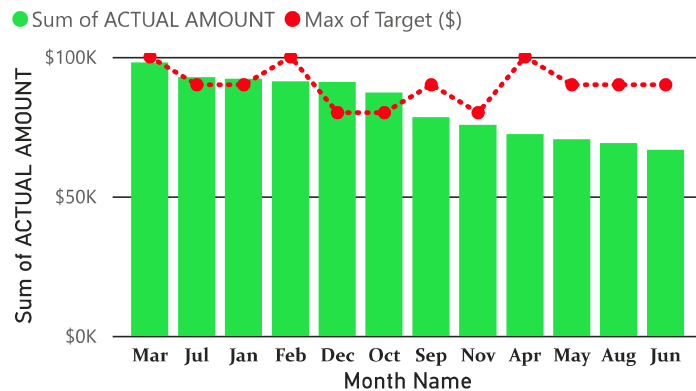
REGIONAL_SALES



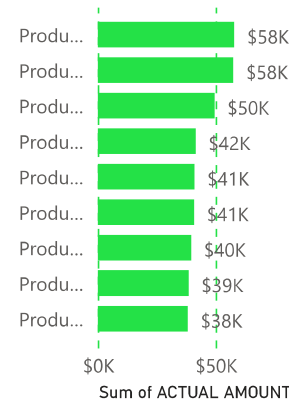
REGION

- ☐ Central
- ☐ East
- ☐ Export
- ☐ North
- ☐ Northeast
- ☐ South
- ☐ Western

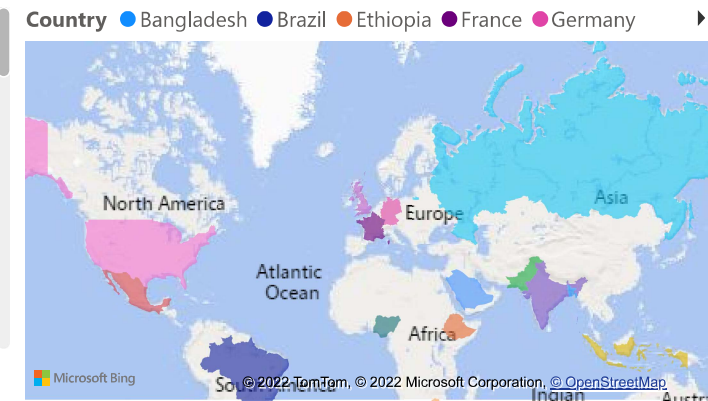
MONTHLY TARGET SALES (\$)



PRODUCT_SALES



MAP VISUALIZATION BY COUNTRY



ARAGAN INTERNATIONAL PETROL



CUSTOMERS ' INSIGHT

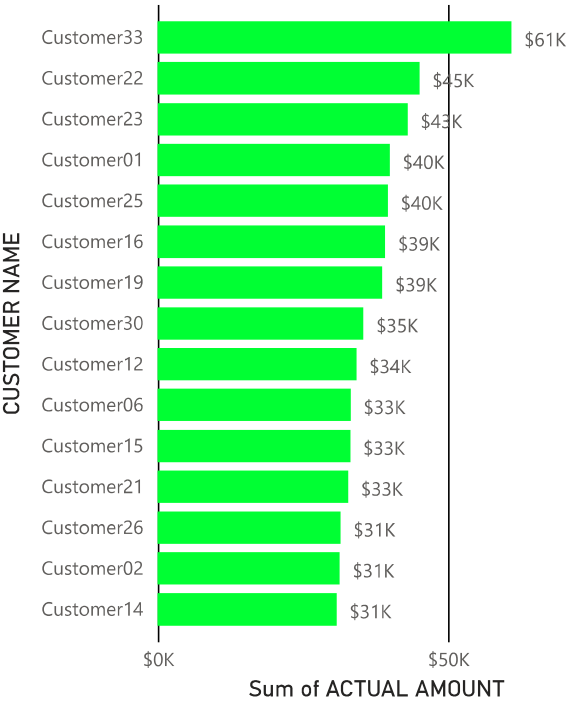
MONTH

Sep	Jul
Oct	Jan
Nov	Feb
May	Dec
Mar	Aug
Jun	Apr

TOTAL SALES

\$984.56K

PURCHASE'S MADE BY CUSTOMERS



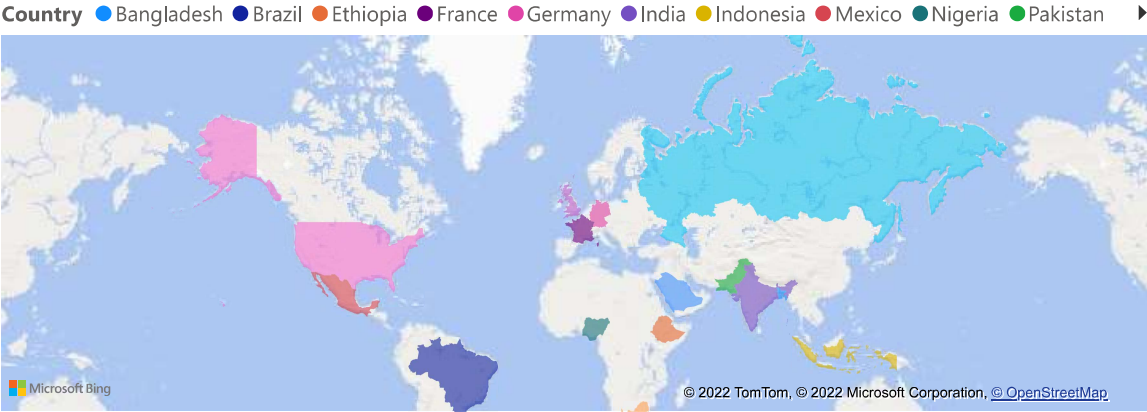
REGION

- ☐ Central
- ☐ East
- ☐ Export
- ☐ North
- ☐ Northeast
- ☐ South
- ☐ Western

TOP 5 CUSTOMERS INSIGHT

CUSTOMER NAME	PRODUCT COUNT	QUANTITY	ACTUAL AMOUNT
Customer33	35	545	\$60,927
Customer22	34	519	\$45,110
Customer25	31	476	\$39,653
Customer23	28	365	\$43,064
Total	153	2252	\$228,745

SALES BY COUNTRY



ARAGAN INTERNATIONAL PETROL



SALES DISTRIBUTION DASHBOARD

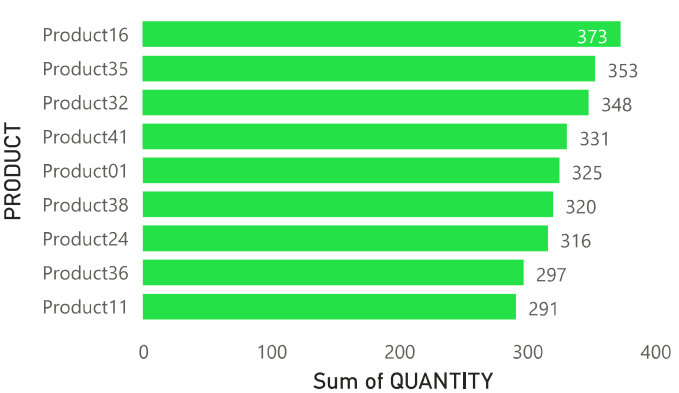
MONTH

Apr	Jun
Aug	Mar
Dec	May
Feb	Nov
Jan	Oct
Jul	Sep

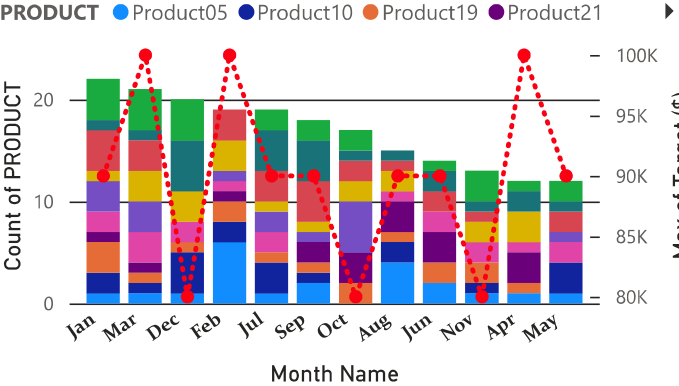
REGION

- ☐ Central
- ☐ East
- ☐ Export
- ☐ North
- ☐ Northeast
- ☐ South
- ☐ Western

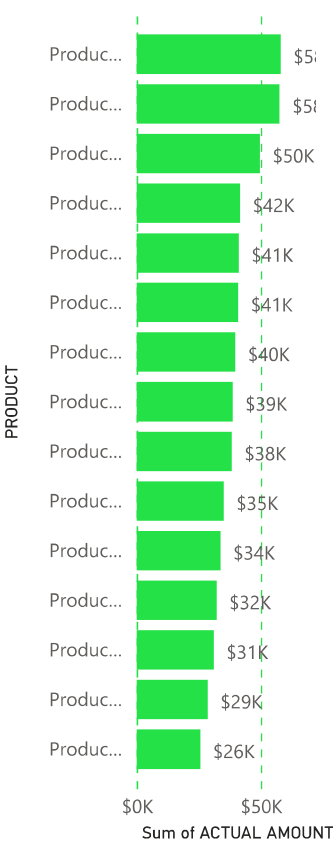
HIGHEST QUANTITY PURCHASED



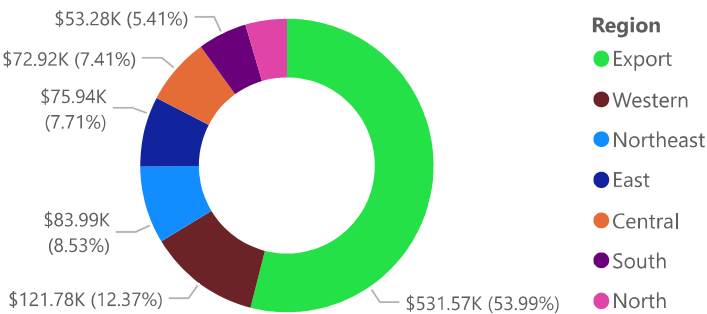
MONTHLY TARGET SALES (\$)



PRODUCT_SAEs



REGIONAL_SALES



MAP VISUALIZATION BY COUNTRY

