

Cucumber Report

02.Eyl.2022 01:54:23

Start : Eyl 02, 1:54:14.717 AM

End : Eyl 02, 1:54:22.671 AM

Duration : 7.954 s

Features

Scenarios

Steps

PASSED - 1

FAILED - 0

SKIPPED - 0

PASSED - 1

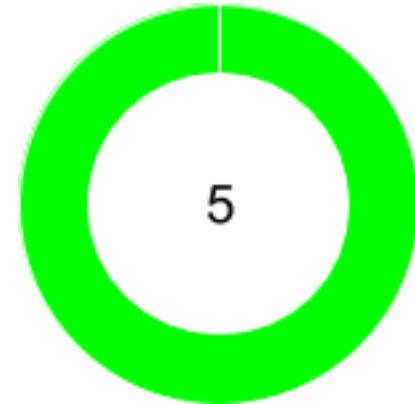
FAILED - 0

SKIPPED - 0

PASSED - 5

FAILED - 0

SKIPPED - 0

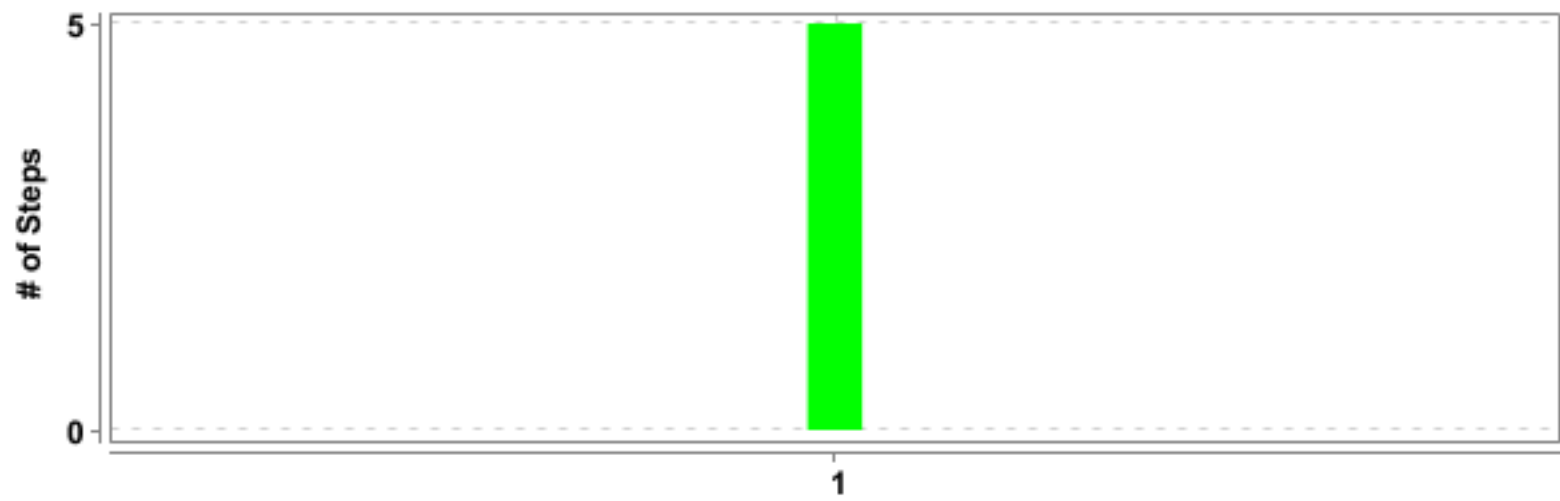


Feature		Scenario				Step			
Name	Duration	T	P	F	S	T	P	F	S
<u>Dynamic Table</u>	7.954 s	1	1	0	0	5	5	0	0

Tag	Scenario				Feature			
Name	<i>T</i>	<i>P</i>	<i>F</i>	<i>S</i>	<i>T</i>	<i>P</i>	<i>F</i>	<i>S</i>
@AllCode	1	1	0	0	1	1	0	0
@DynamicTable	1	1	0	0	1	1	0	0





#	Feature Name	T	P	F	S	Duration
1	<u>Dynamic Table</u>	1	1	0	0	7.954 s

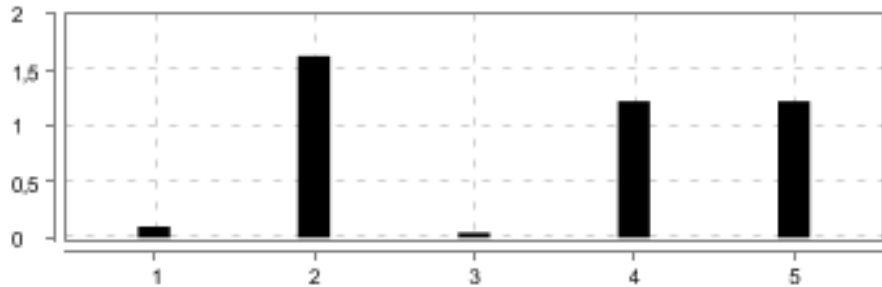



#	Feature Name	Scenario Name	T	P	F	S	Duration
1	<u>Dynamic Table</u>	<u>Going Dynamic Table Page and Get Value of CPU Load for Chrome</u>	5	5	0	0	7.954 s

Dynamic Table

PASSED	DURATION - 7.954 s	Scenarios		Steps	
/ 1:54:14.717 AM // 1:54:22.671 AM /		Total - 1		Total - 5	
		Pass - 1		Pass - 5	
		Fail - 0		Fail - 0	
		Skip - 0		Skip - 0	

Going Dynamic Table Page and Get Value of CPU Load for Chrome

<div>PASSED</div> <div>DURATION - 7.954 s</div>		<div></div>	<div>Steps</div> <div>Total - 5</div> <div>Pass - 5</div> <div>Fail - 0</div> <div>Skip - 0</div>		<div></div>
<div>/ 1:54:14.717 AM // 1:54:22.671 AM /</div>					
<div>Dynamic Table</div>					
<div>@AllCode @DynamicTable</div>					

#	Step / Hook Details	Status	Duration
1	Given Controlling on the Home Page	PASSED	0.099 s
2	When click "Dynamic Table" title	PASSED	1.627 s
3	Then should see "Dynamic Table" Page	PASSED	0.043 s
4	When get "Chrome" "CPU" value	PASSED	1.220 s
5	Then compare with value on the yellow label "Chrome" "CPU"	PASSED	1.222 s