



Overall



Vehicle Type



Revenue



Cancellation



Ratings

Date

Date

27-07-2024

08-06-2080

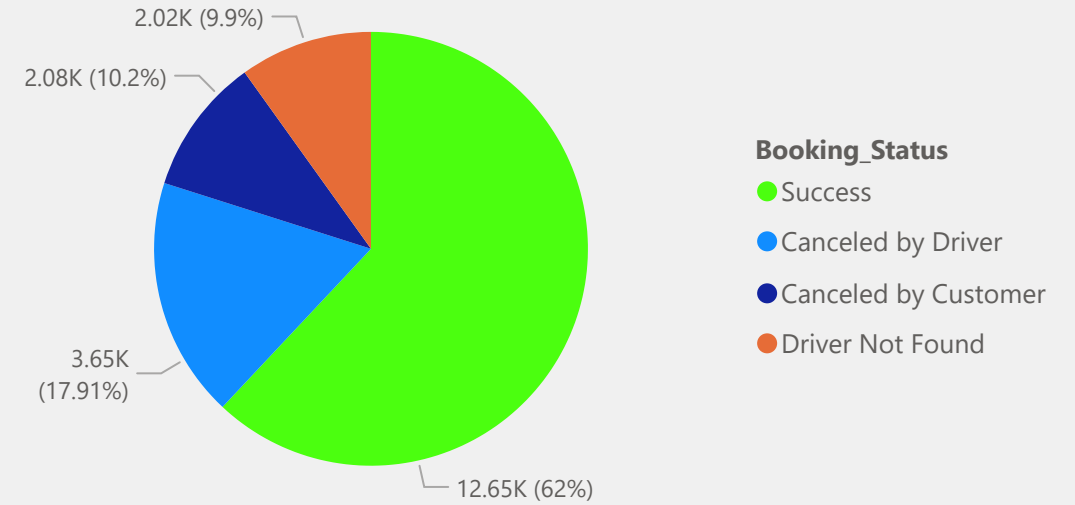
Total Bookings

20407

Total Booking Value

11M

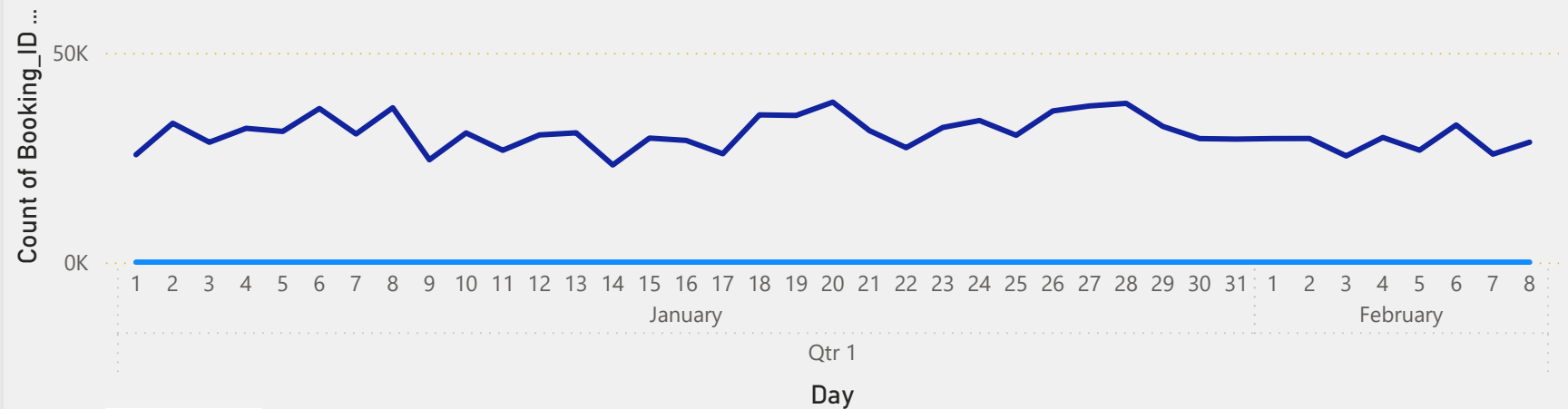
Booking Status Breakdown



Ride Volume Over Time

Count of Booking_ID ...

● Count of Booking_ID ● Sum of Booking_Value





Overall



Vehicle Type



Revenue



Cancellation



Ratings

Date

27-07-2024



08-06-2080



Vehicle Type	Total Booking Value	Success Booking Value	Avg. Distance Travelled	Total Distance Travelled
 Prime Sedan	1.67M	1.06M	24.28	45K
 Prime SUV	1.58M	0.96M	25.07	45K
 Prime Plus	1.54M	0.93M	24.68	41K
 Mini	1.57M	0.97M	25.02	45K
 Auto	1.59M	0.99M	10.00	18K
 Bike	1.58M	0.99M	25.70	48K
 E-Bike	1.62M	0.99M	25.16	47K



Overall



Vehicle Type



Revenue

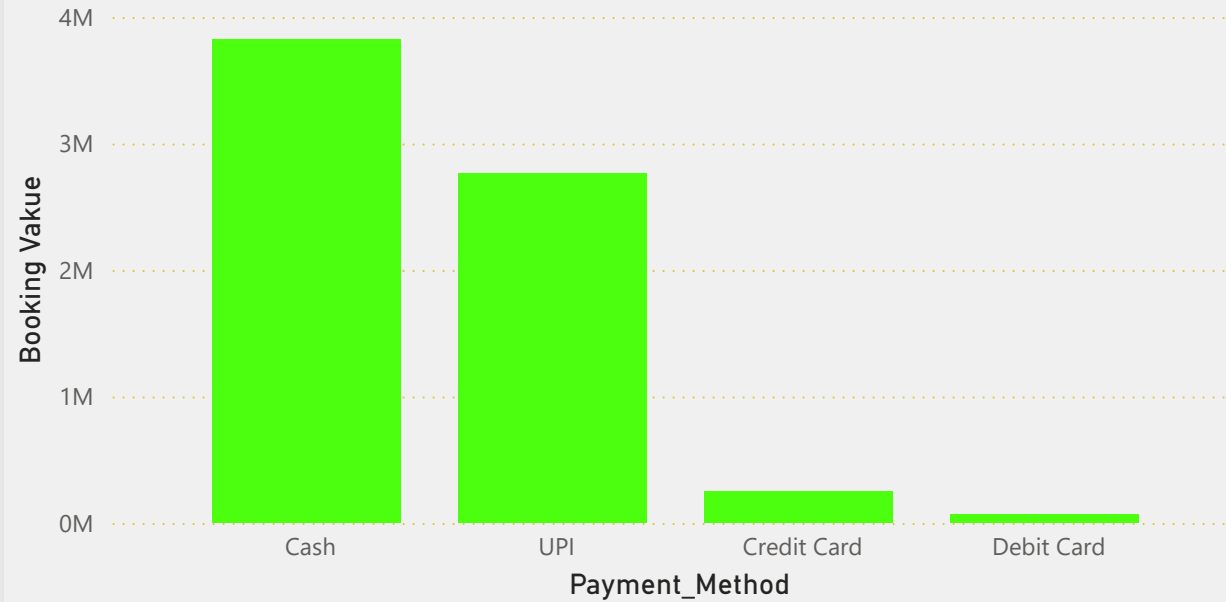


Cancellation



Ratings

Revenue by Payment Method



Date

Date

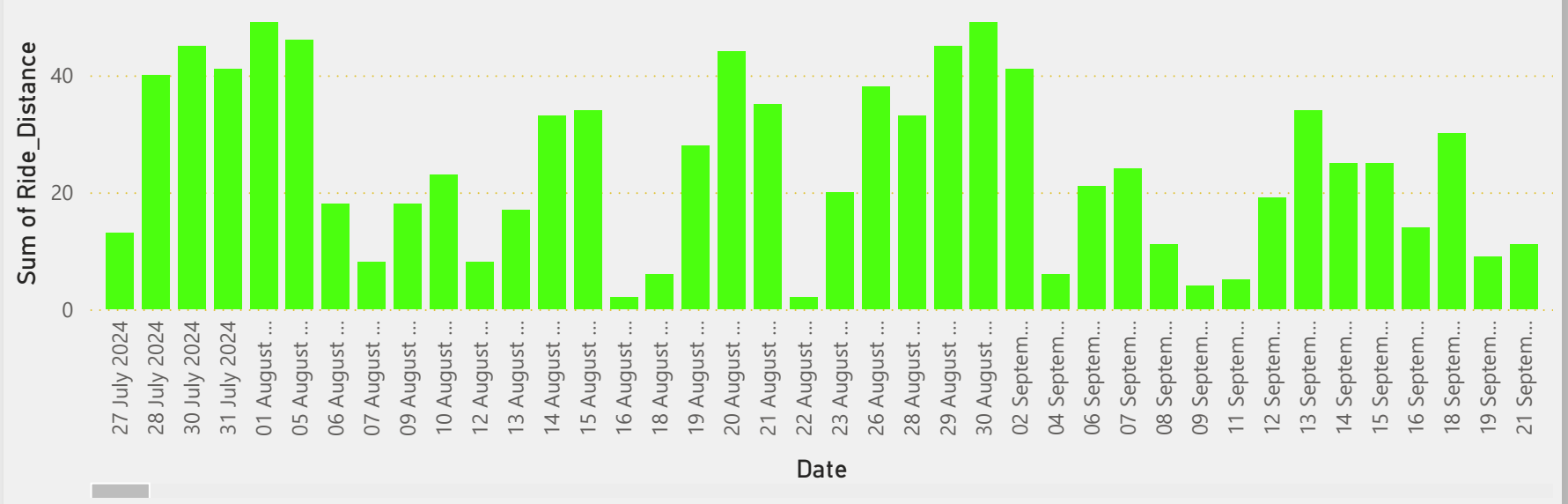
27-07-2024

08-06-2080

Top 5 Customers

Customer_ID	Booking_Value
CID185837	3313
CID307511	3242
CID353074	3269
CID749265	3429
CID836942	3757
Total	17010

Total Ride by Day





Overall



Vehicle Type



Revenue



Cancellation



Ratings

Date

Date

27-07-2024



08-06-2080



Total Bookings

20407

Succeeded Bookings

12652

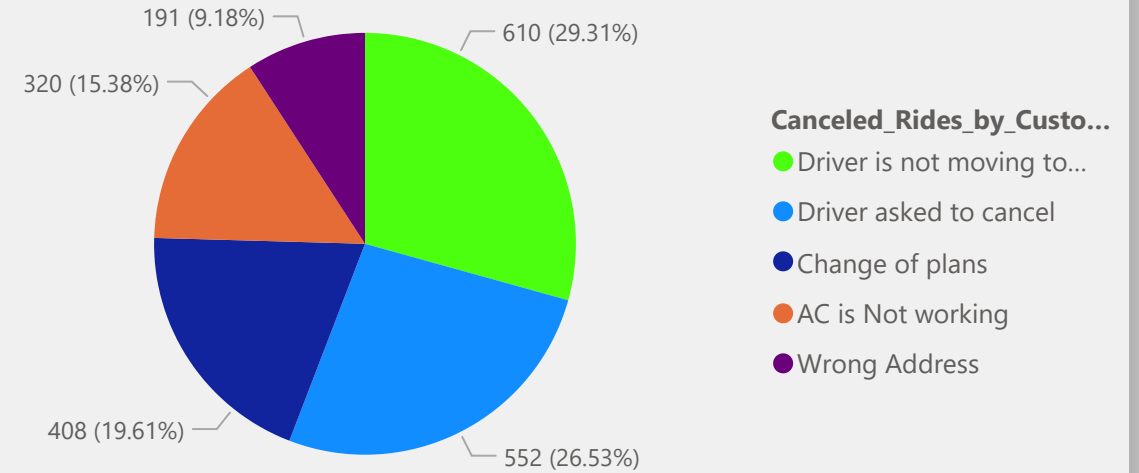
Cancelled Bookings

5735

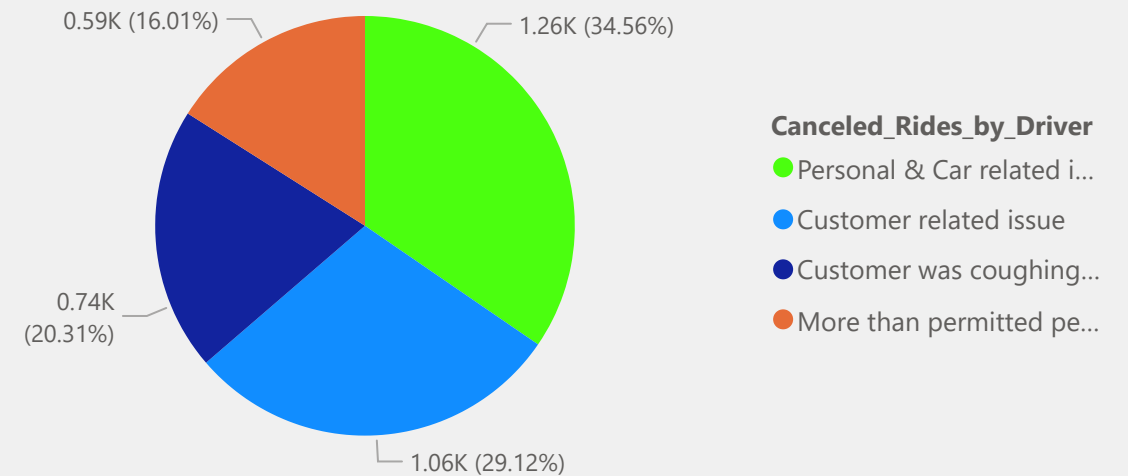
Cancellation Percentage

27.83

Cancelled Rides by Customers



Cancelled Rides by Drivers





Overall



Vehicle Type



Revenue



Cancellation



Ratings

Driver Rating

Prime Sedan	Prime SUV	Prime Plus	Mini	Auto	Bike	E-Bike
2.51	2.42	2.51	2.51	2.48	2.51	2.50

Customer Rating

Prime Sedan	Prime SUV	Prime Plus	Mini	Auto	Bike	E-Bike
2.51	2.42	2.42	2.51	2.48	2.51	2.50

Date

Date

27-07-2024



08-06-2080

