

Super Store Sales Dashboard

341.01K

Sum of Sales

Region

Central

East

South

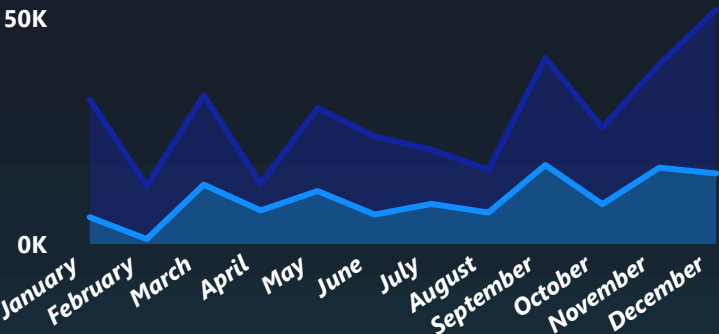
West

Sum of Sales and Sum of Profit by State

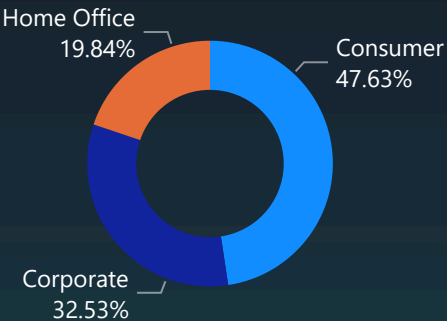


Sum of Sales by Month and Year

Year ● 2019 ● 2020

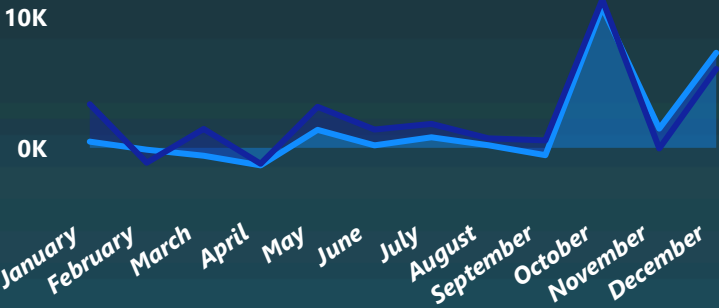


Sum of Sales by Segment

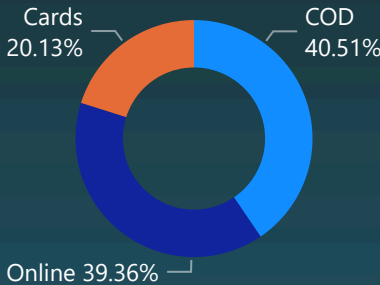


Sum of Sales by Month and Year

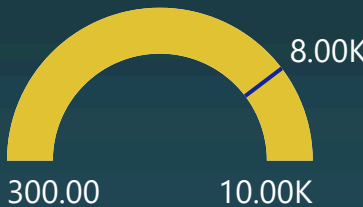
Year ● 2019 ● 2020




Sum of Sales by Payment Mode



Sum of Sales



Sales by Category



Sales by Sub-category

