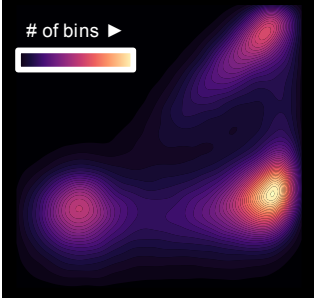


NSD1\_KO ▲

H3K36me2

# of bins ▶



WT ▶

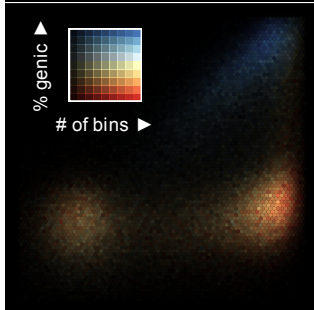
NSD1\_KO ▲

Intergenic vs genic ratio

% genic ▲




# of bins ▶



WT ▶

NSD1\_KO ▲

Density-based clusters



WT ▶