

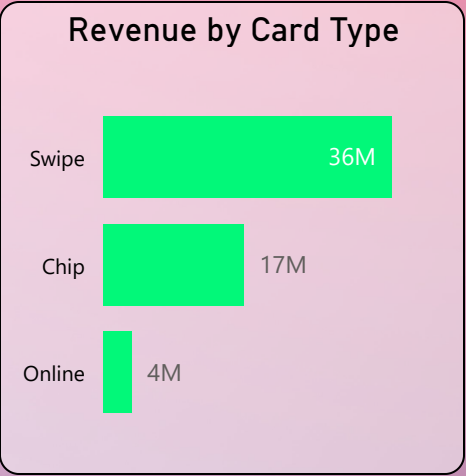
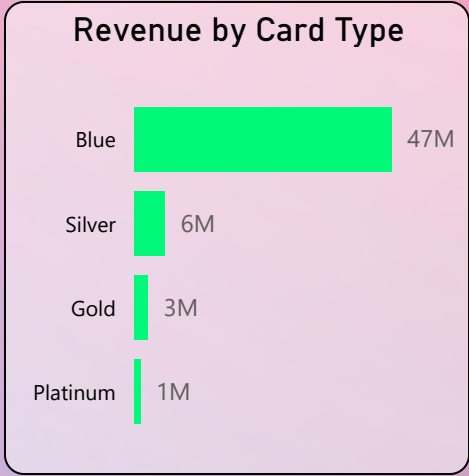
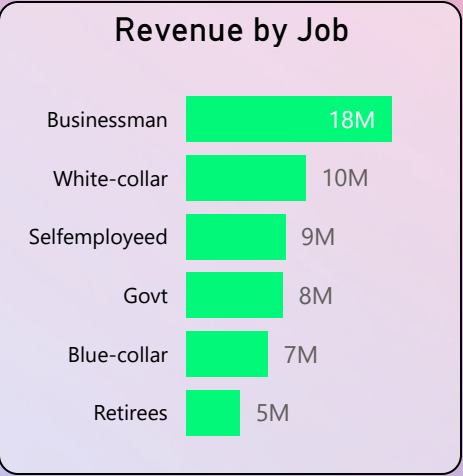
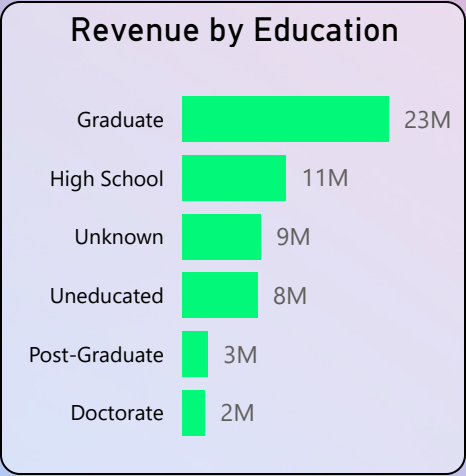
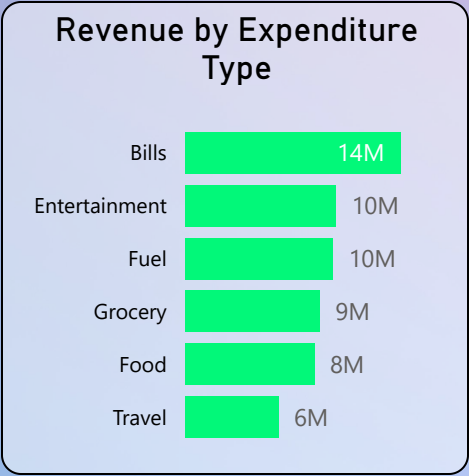

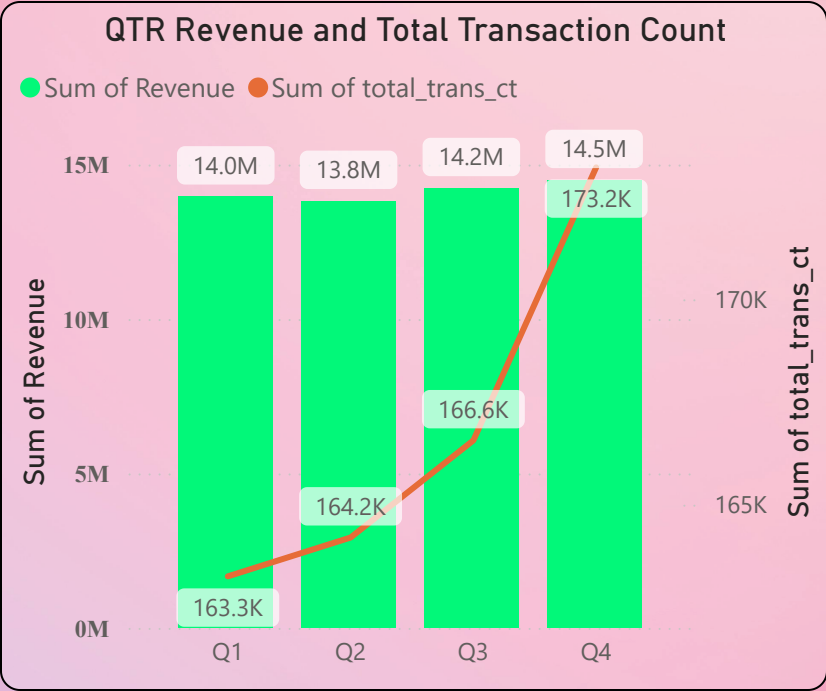


# Credit Card Transaction Report



card_category	Sum of Revenue	Sum of total_trans_amt	Sum of interest_earned
Blue	47188612	37840749	66,14,172.62
Gold	2533682	2091362	3,84,755.16
Platinum	1135608	953314	1,61,629.05
Silver	5659109	4647596	8,21,922.98
Total	56517011	45533021	79,82,479.81



# Credit Card Customer Report

Q4

Q3

Q2

Q1

F

M

Week Start Date

All

Total Revenue

57M

Total Interest

7.98M

Income

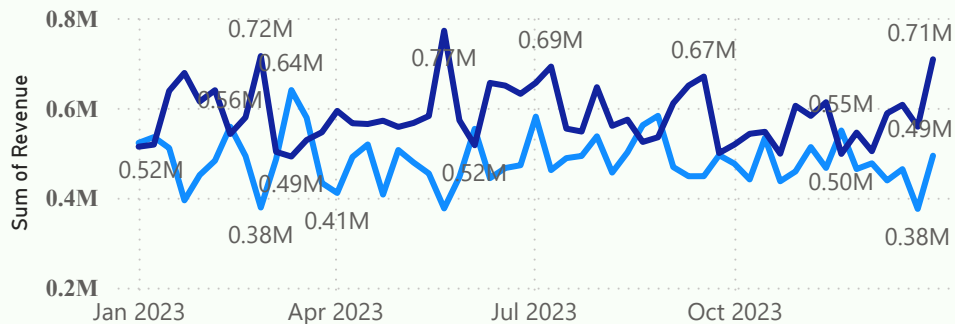
588M

CSS

33K

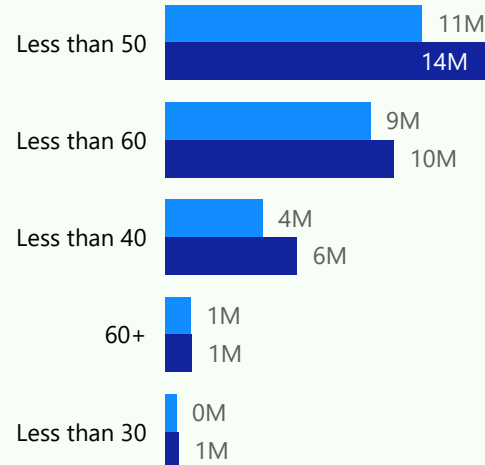
Revenue by Week

gender ● F ● M



Revenue by Age Group

gender ● F ● M



Gold

Silver

Blue

Platinum

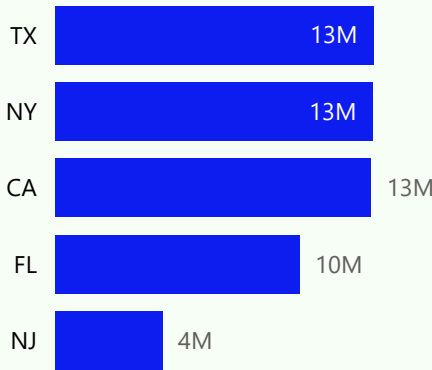
Low

Med

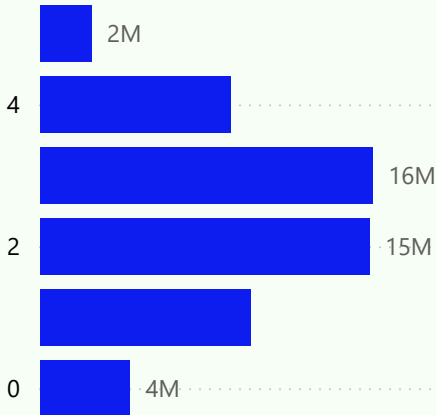
High

customer_job	Sum of Revenue	Sum of interest_earned	Sum of income
Retirees	4617448	6,41,692.22	49619308
Blue-collar	7040606	9,67,751.42	73516911
Selfemployeed	8542826	11,41,510.40	77659931
Govt	8335534	11,82,230.84	90834727
White-collar	10283124	14,64,690.92	105618475
Businessman	17697472	25,84,604.01	190350431
Total	56517011	79,82,479.81	587599783

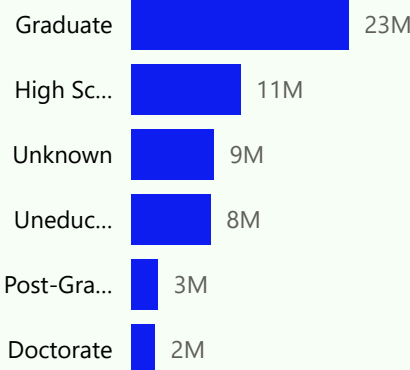
Top 5 States



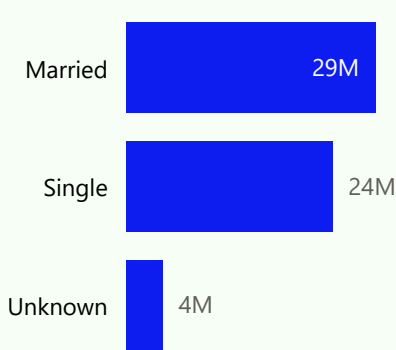
Revenue by Dependent



Revenue by Education



Revenue by Marital Status



Revenue by Income Group

