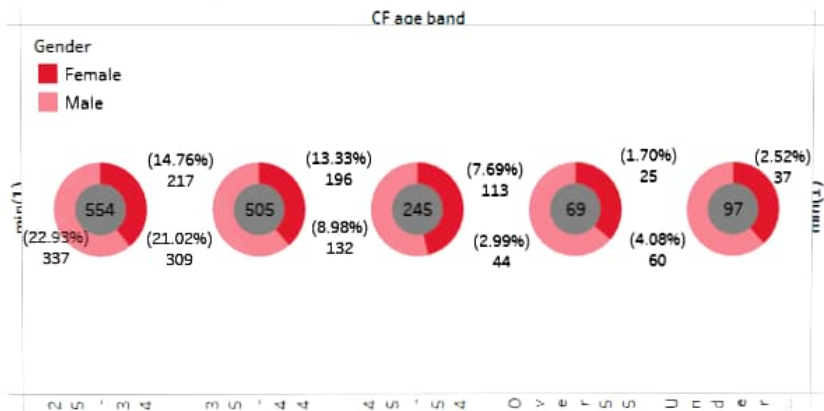


# HR ANALYTICS DASHBOARD

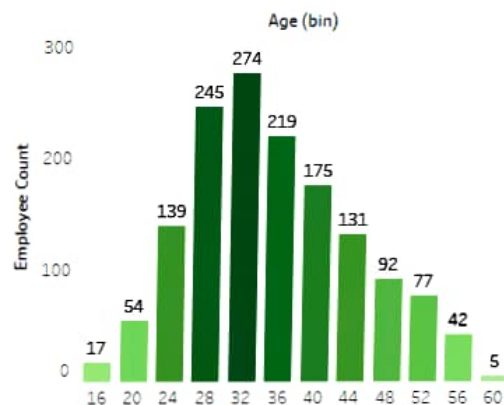
Employee Count	Attrition Count	Attrition Rate	Active Employees	Avg-Age
1,470	1,470	83.88% Current Employees	1,233	36.92

## Attrition by gender

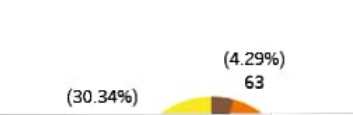
## Attrition Rate gender for age group



## No. of Employees by age group



## Department wise attrition



## Education field wise attrition



## Job satisfaction Rating

Job Role	Job Satisfaction				Grand Total
	2	1	3	4	
Healthcare	19	26	43	43	131
Human Resources	16	10	13	13	52