

Tools(PRS01)

1. Theme Installation
2. Installation Steps
3. Theme Module Setting
4. Mega Menu Banner Setting
5. Footer Link Setting

Theme Installation

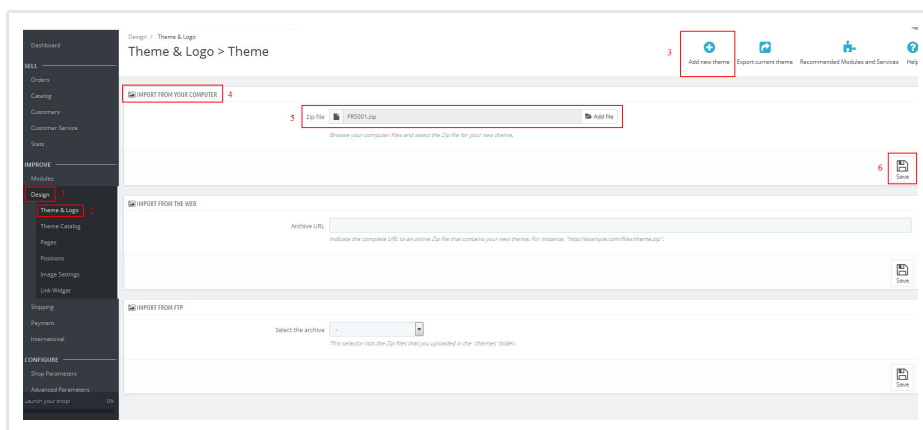
[↑ Back to Top](#)

Please, read the whole section, before attempting to install the theme.
it is recommend to always backup your system before making any upgrades or changes!

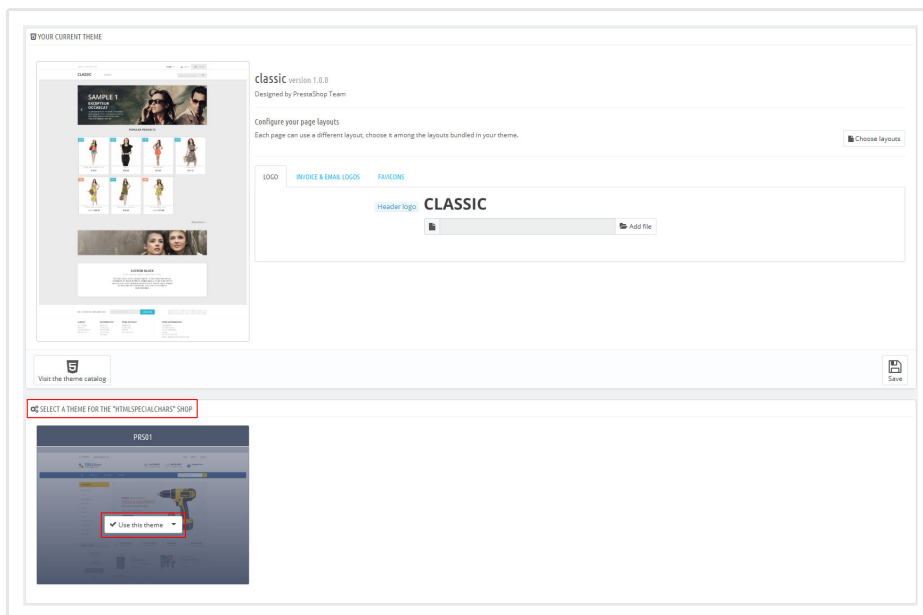
Installation Steps

[↑ Back to Top](#)

Go to **"Design -> Theme & Logo"** click on **"Add new theme"**
Here you will see **"Import from your computer"** where you need to select **Package ZIP file(PRS01_Package)** and click on **"Save"** button.

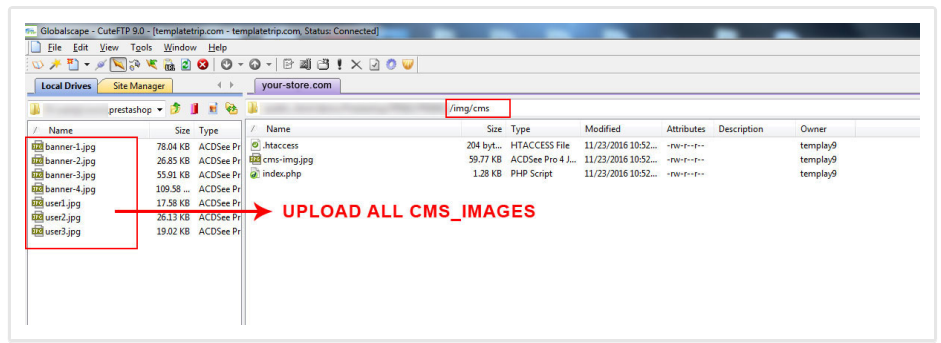


Now activate **"PRS01 theme"**



Now upload all **"CMS images"**

Copy **"PRS01_Package -> Documentation.zip -> cms_img/cms/"** directory into **"/img/cms/"**.



Theme module setting

[↑ Back to Top](#)

Go to **"Modules -> Modules and Services -> Installed modules"** and Install all the module which are listing below.

	TT - Static Top Link block v1.0.0 - by TemplateTrip	Adds a block with additional links.	CONFIGURE
	TT - CMS Bottom Banners block v1.0.5 - by TemplateTrip	Integrates custom text blocks anywhere in your store front	CONFIGURE
	TT - Top-sellers block v1.0.2 - by TemplateTrip	Adds a block displaying your store's top-selling products.	CONFIGURE
	TT - Brand Logo v1.0.0 - by TemplateTrip	Displays Brand logo on homepage.	CONFIGURE
	TT - Featured products v1.0.5 - by TemplateTrip	Displays featured products in the central column of your homepage.	CONFIGURE
	TT - New products block v1.0.0 - by TemplateTrip	Displays a block featuring your store's newest products.	CONFIGURE
	TT - Specials block v1.0.0 - by TemplateTrip	Displays your products that are currently on sale in a dedicated block.	CONFIGURE
	TT - CMS Offers block v1.0.5 - by TemplateTrip	Integrates custom text blocks anywhere in your store front	CONFIGURE
	TT - Product image hover v1.0.0 - by TemplateTrip	Display second product image on product hover	DISABLE
	TT - CMS Services block v1.0.5 - by TemplateTrip	Integrates custom text blocks anywhere in your store front	CONFIGURE
	TT - CMS Header Services block v1.0.5 - by TemplateTrip	Integrates custom text blocks anywhere in your store front	CONFIGURE
	TT - CMS Subbanners block v1.0.5 - by TemplateTrip	Integrates custom text blocks anywhere in your store front	CONFIGURE
	TT - CMS Testimonial block v1.0.5 - by TemplateTrip	Integrates custom text blocks anywhere in your store front	CONFIGURE

After installing all the module **"Configure"** one by one.

Module - 1: "Image slider"

click on **"configure"** and delete **"sample 3"**

Module - 2: "TT - CMS Bottom Banners block"

configure and edit "TT - CMS Bottom Banners block"

HTML for "TT - CMS Bottom Banners block"

```
<div class="ttbottombannerblock container"> <div class="row"> <div class="ttbottombanner2
ttbottombanner col-xs-12 col-sm-12"> <div class="ttbottombanner21 ttbottombanner col-xs-5 col-
sm-5"> <div class="ttbottombanner-img"><a href="#"> </a></div> </div> <div class="ttbottombanner22 ttbottombanner col-
xs-7 col-sm-7"> <div class="ttbottombanner-img"><a href="#"> </a></div> </div> </div> <div
class="ttbottombanner1 ttbottombanner col-xs-12 col-sm-12"> <div class="ttbottombanner-
img"><a href="#"> </a></div> </div> </div> </div>
```

Module - 3: "TT - CMS Offers block"

configure and edit "TT - CMS Offers block"

HTML for "TT - CMS Offers block"

```
<div class="ttcmsoffers-content"> <div class="ttcmsoffers-inner block"> <h4 class="title_block"><a
href="#" title="Extra">Special Offers</a></h4> <ul id="ttcmsoffers-carousel" class="tt-carousel
block_content"> <li> <div class="ttcmsoffer-content"> <h3 class="ttcmsoffers-category">Hand
Drillers</h3> <span class="ttcmsoffers-time">Last 2 Days</span> <span class="ttcmsoffers-
discount">up to <span>30%</span> off</span> <span class="ttcmsoffers-coupan">Drill30</span>
</div> </li> <li> <div class="ttcmsoffer-content"> <h3 class="ttcmsoffers-category">Tools Set</h3>
<span class="ttcmsoffers-time">Last 6 Days</span> <span class="ttcmsoffers-discount">up to
<span>35%</span> off</span> <span class="ttcmsoffers-coupan">Toolset35</span> </div> </li>
</ul> </div> </div>
```

Module - 4: "TT - CMS Services block"

configure and edit "TT - CMS Services block"

HTML for "TT - CMS Services block"

```
<div class="ttcmsservice"> <div class="ttsupport col-sm-3"> <div class="ttcontent_inner"> <div
class="service"> <div class="ttsupport_img service-icon"></div> <div class="service-content">
<div class="service-title">Free Delivery</div> <div class="service-desc">On Orders of $99</div>
</div> </div> </div> <div class="ttsaving col-sm-3"> <div class="ttcontent_inner"> <div
class="service"> <div class="ttsaving_img service-icon"></div> <div class="service-content">
<div class="service-title">Gift Vouchers</div> <div class="service-desc">Free Of Available</div> </div>
</div> </div> <div class="ttshare col-sm-3"> <div class="ttcontent_inner"> <div
class="service"> <div class="ttshare_img service-icon"></div> <div class="service-content"> <div
class="service-title">Big Saving</div> <div class="service-desc">Weekend Sales</div> </div>
</div> </div> <div class="tteasyuse col-sm-3"> <div class="ttcontent_inner"> <div
class="service"> <div class="tteasyuse_img service-icon"></div> <div class="service-content">
<div class="service-title">Easy return</div> <div class="service-desc">100% Return Policy</div>
</div> </div> </div> </div> </div>
```

Module - 5: "TT - CMS Header Services block"

configure and edit "TT - CMS Header Services block"

HTML for "TT - CMS Header Services block"

```
<div class="ttcmsheaderservice col-xs-12 col-sm-12"> <div class="ttsupport col-xs-6 col-sm-6">
<div class="ttcontent_inner"> <div class="service"> <div class="ttsupport_img service-icon"></div>
<div class="service-content"> <div class="service-title">24x7 support</div> <div class="service-
desc">+1-999-462-462</div> </div> </div> </div> <div class="ttdelivery col-xs-6 col-sm-6">
<div class="ttcontent_inner"> <div class="service"> <div class="ttdelivery_img service-
icon"></div> <div class="service-content"> <div class="service-title">Free Delivery</div> <div
class="service-desc">on order over $99</div> </div> </div> </div> </div> </div>
```

Module - 6: "TT - CMS Subbanners block"

configure and edit "TT - CMS Subbanners block"

HTML for "TT - CMS Subbanners block"

```
<div class="tsubbanners container"> <div class="row"> <div class="tsubbanners-inner col-xs-12 col-sm-12"> <div class="tsubbanners1 tsubbanners col-xs-6 col-sm-6"> <div class="tsubbanners-img"><a href="#"> </a></div> </div> <div class="tsubbanners2 tsubbanners col-xs-6 col-sm-6"> <div class="tsubbanners-img"><a href="#"> </a></div> </div> </div> </div> </div>
```

Module - 7: "TT - CMS Testimonial block"

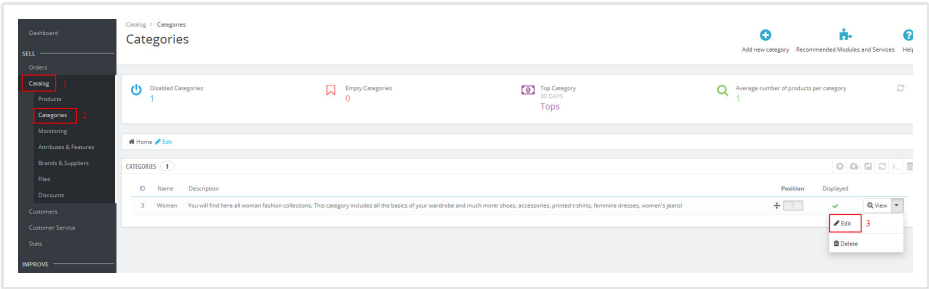
configure and edit "TT - CMS Testimonial block"

HTML for "TT - CMS Testimonial block"

```
<div class="tttestimonial-content"> <div class="tttestimonial-inner"> <h4 class="title_block"><a href="#" title="Extra">Testimonials</a></h4> <ul id="tttestimonial-carousel" class="tt-carousel block_content"> <li> <div class="testimonial-image"></div> <div class="testimonial-user-title"> <h3>John duff</h3> <span class="tttestimonial-subtitle">Producer</span></div> <div class="testimonial-content"> <div class="testimonial-desc"> <p>Duis faucibus enim vitae nunc molestie, nec facilisis arcu pulvinar nullam mattis..</p> </div> </div> </li> <li> <div class="testimonial-image"></div> <div class="testimonial-user-title"> <h3>John duff</h3> <span class="tttestimonial-subtitle">Producer</span></div> <div class="testimonial-content"> <div class="testimonial-desc"> <p>Duis faucibus enim vitae nunc molestie, nec facilisis arcu pulvinar nullam mattis..</p> </div> </div> </li> <li> <div class="testimonial-image"></div> <div class="testimonial-user-title"> <h3>John duff</h3> <span class="tttestimonial-subtitle">Producer</span></div> <div class="testimonial-content"> <div class="testimonial-desc"> <p>Duis faucibus enim vitae nunc molestie, nec facilisis arcu pulvinar nullam mattis..</p> </div> </div> </li> </ul> </div> </div>
```

Mega Menu Banner Setting

[↑ Back to Top](#)



EDIT THE LINK BLOCK

Name of the link block

Products

Hook

displayFooter

CONTENT PAGES - HOME

	ID	Name
<input checked="" type="checkbox"/>	1	Delivery
<input checked="" type="checkbox"/>	2	Legal notice
<input type="checkbox"/>	3	Terms and conditions of use
<input type="checkbox"/>	4	About us
<input type="checkbox"/>	5	Secure payment

PRODUCT PAGES

	Name
<input checked="" type="checkbox"/>	Prices drop
<input checked="" type="checkbox"/>	New products
<input checked="" type="checkbox"/>	Best sales

STATIC CONTENT

	Name
<input type="checkbox"/>	Contact us
<input type="checkbox"/>	Sitemap
<input type="checkbox"/>	Stores
<input type="checkbox"/>	Login
<input type="checkbox"/>	My account

Cancel

Save

Thank you for purchasing our theme :)