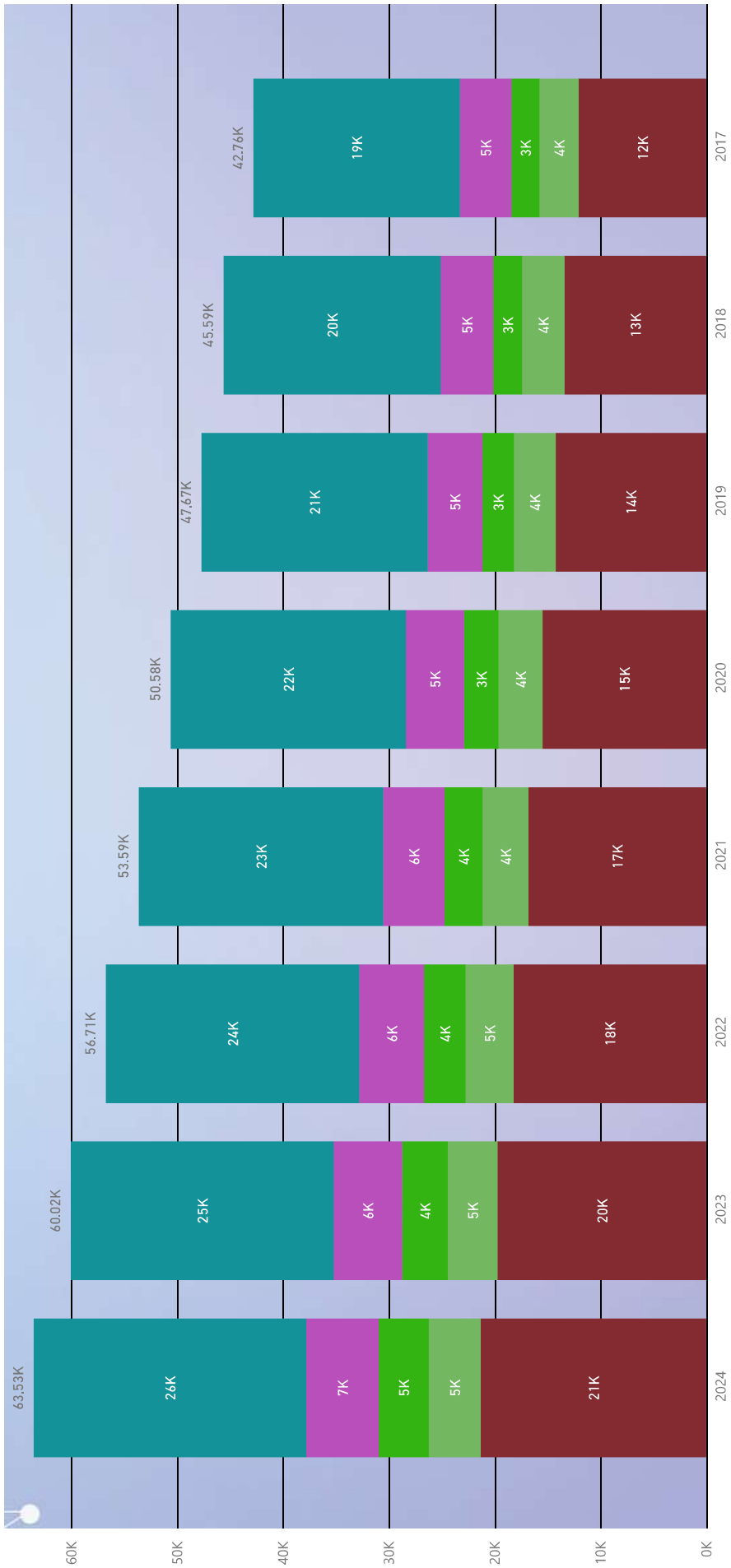


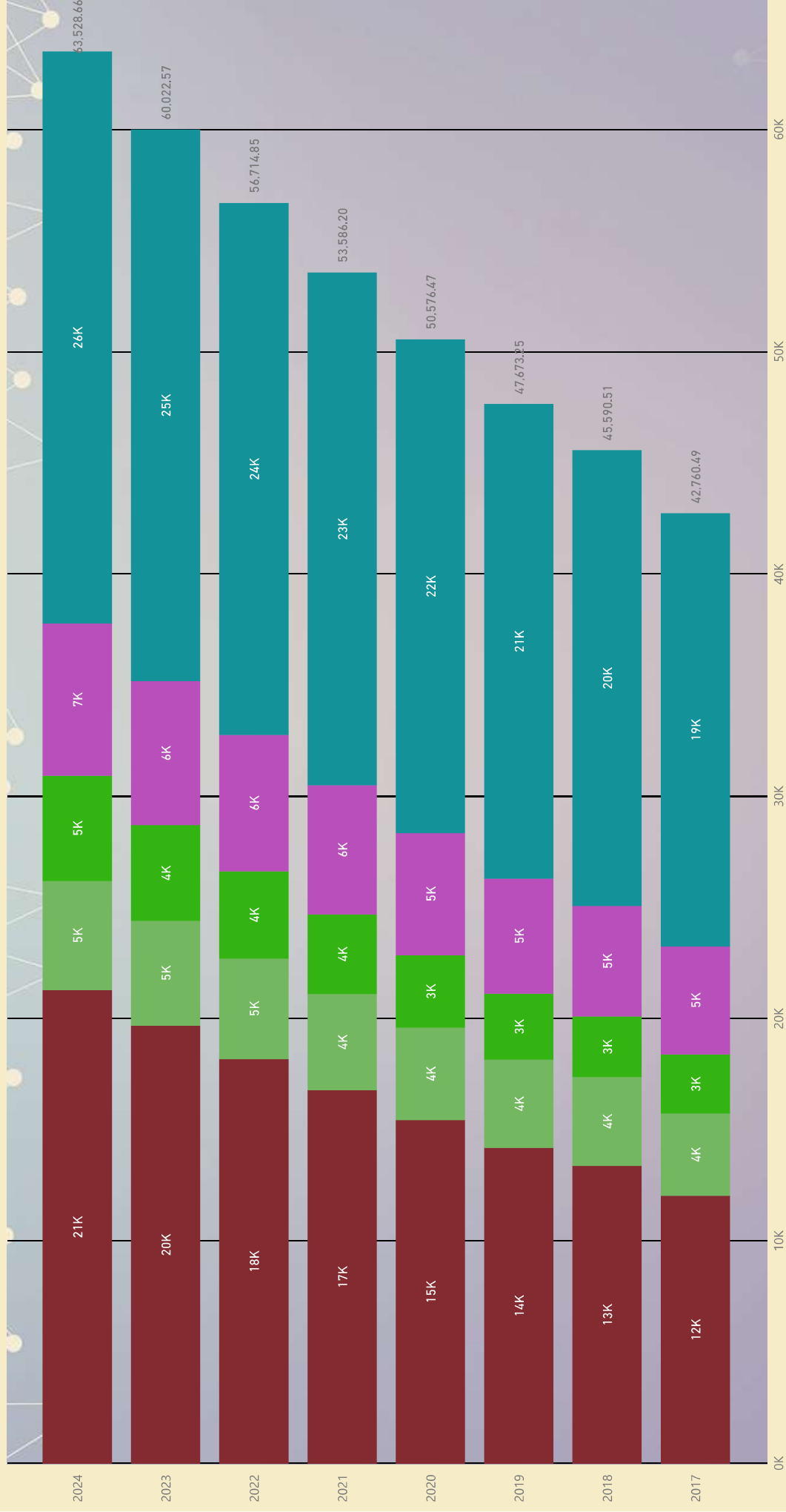
Total hour by Year and Country

Country ● China ● Germany ● India ● Japan ● United States

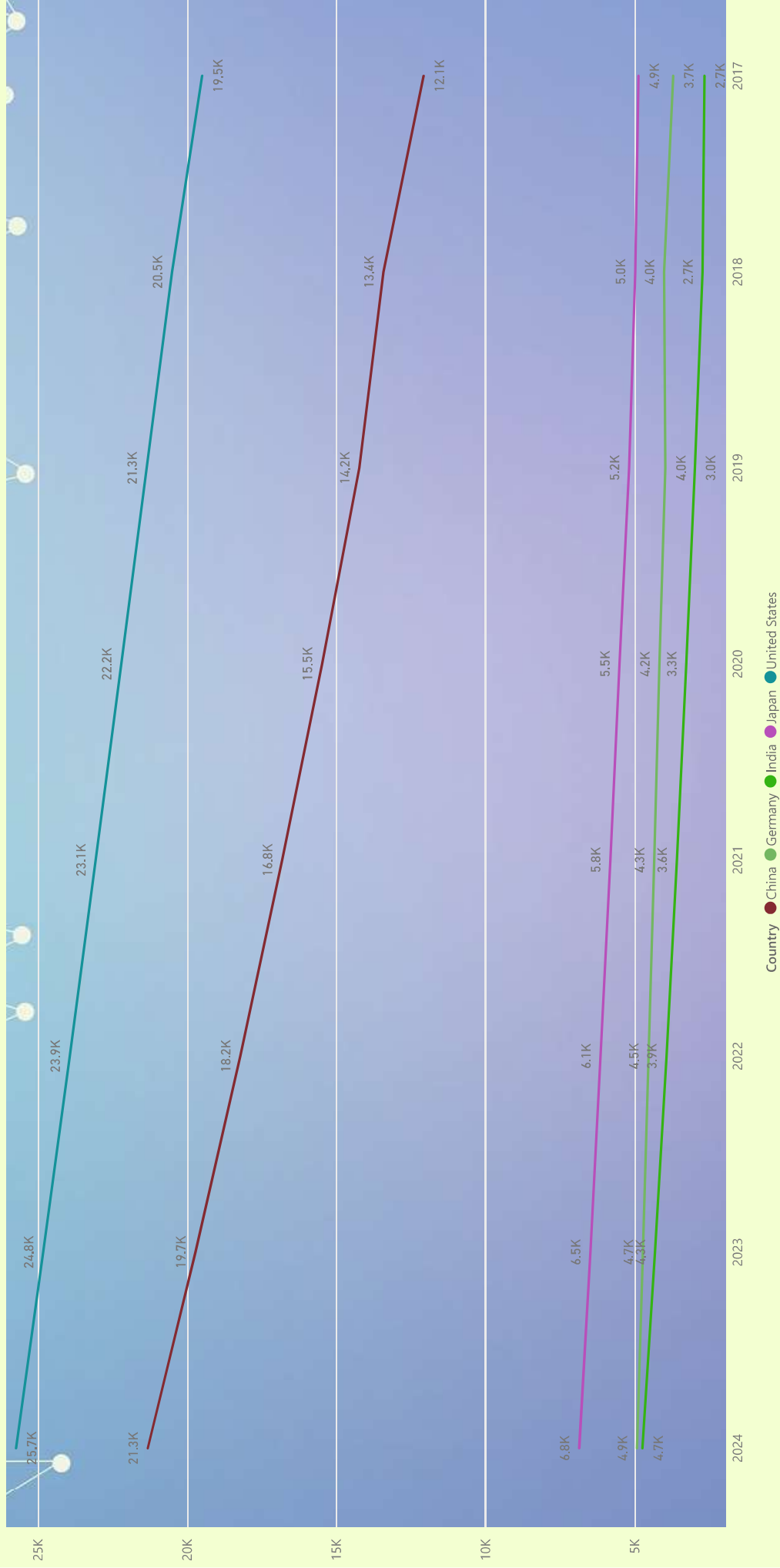


Total hour by Year and Country

Country ● China ● Germany ● India ● Japan ● United States

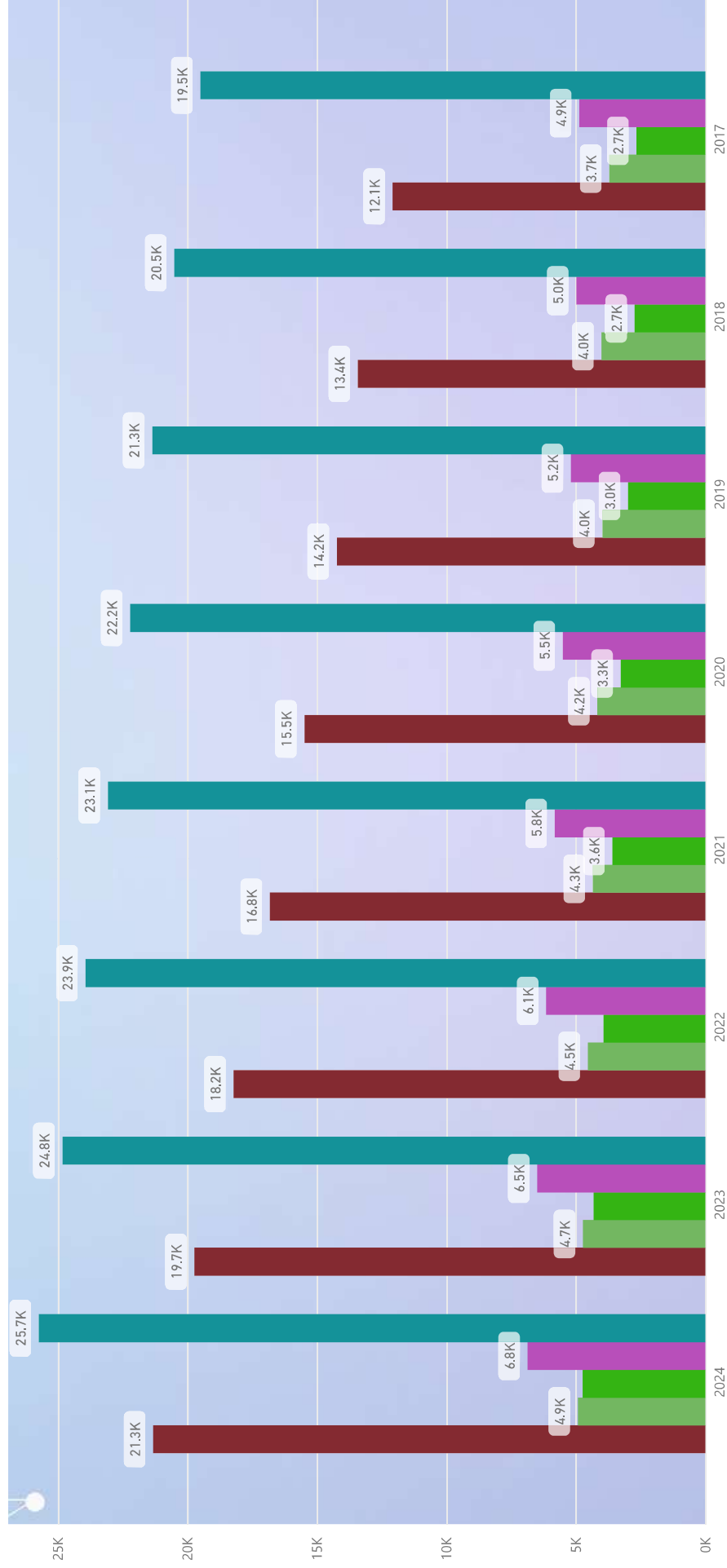


Total hour by Year and Country



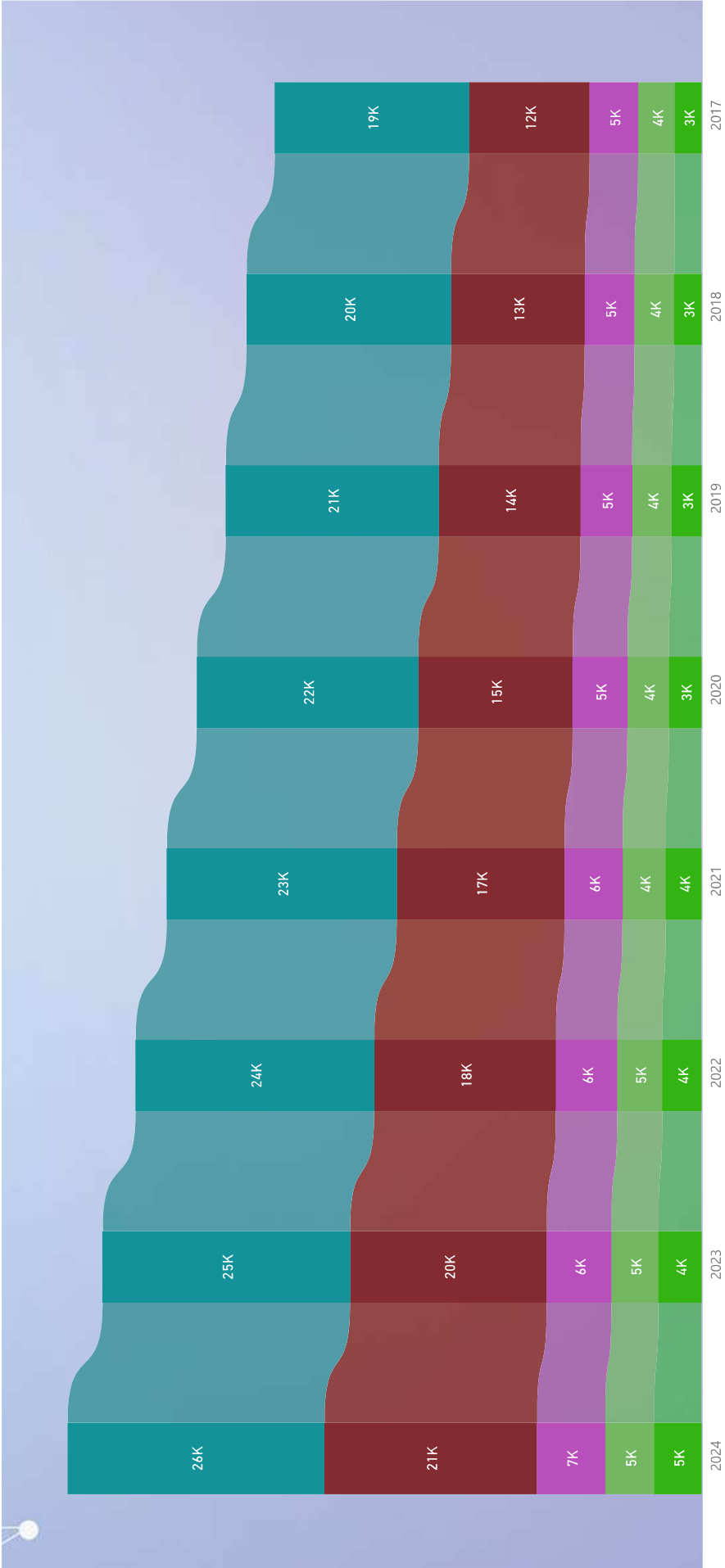
Total hour by Year and Country

Country ● China ● Germany ● India ● Japan ● United States



Total hour by Year and Country

Country ● China ● Germany ● India ● Japan ● United States



Year	Total hour	Country
2024	25,728.73	United States
2023	24,812.96	United States
2022	23,922.82	United States
2021	23,059.65	United States
2020	22,198.12	United States
2019	21,344.67	United States
2024	21,309.50	China
2018	20,494.05	United States
2023	19,713.52	China
2017	19,485.40	United States
2022	18,206.85	China
2021	16,806.50	China
2020	15,468.10	China
2019	14,216.50	China
2018	13,407.40	China
2017	12,062.28	China
2024	6,848.81	Japan
2023	6,475.89	Japan
2022	6,133.86	Japan
2021	5,807.52	Japan
2020	5,495.42	Japan
2019	5,176.21	Japan
2018	4,971.93	Japan
2024	4,912.30	Germany
2017	4,859.95	Japan
2024	4,729.32	India
2023	4,713.91	Germany
2022	4,527.21	Germany
2021	4,335.21	Germany
2023	4,306.29	India
2020	4,157.12	Germany
2018	4,000.39	Germany
2019	3,963.88	Germany
2022	3,924.11	India
Total	420,452.99	

Year	China	Germany	India	Japan	United States	Total
2024	21,309.50	4,912.30	4,729.32	6,848.81	25,728.73	63,528.66
2023	19,713.52	4,713.91	4,306.29	6,475.89	24,812.96	60,022.57
2022	18,206.85	4,527.21	3,924.11	6,133.86	23,922.82	56,714.85
2021	16,806.50	4,335.21	3,577.32	5,807.52	23,059.65	53,586.20
2020	15,468.10	4,157.12	3,257.72	5,495.42	22,198.12	50,576.47
2019	14,216.50	3,963.88	2,972.00	5,176.21	21,344.67	47,673.25
2018	13,407.40	4,000.39	2,716.75	4,971.93	20,494.05	45,590.51
2017	12,062.28	3,700.61	2,652.25	4,859.95	19,485.40	42,760.49
<b>Total</b>	<b>131,190.64</b>	<b>34,310.62</b>	<b>28,135.74</b>	<b>45,769.59</b>	<b>181,046.40</b>	<b>420,452.99</b>