



EduSkills

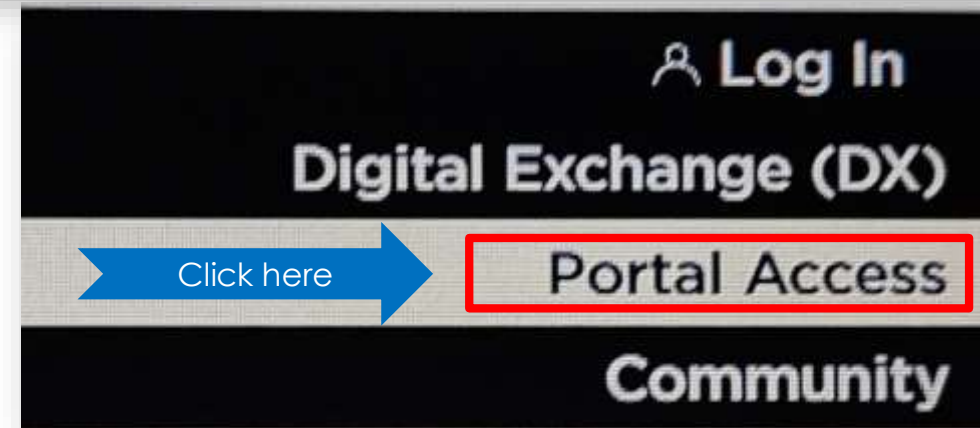
Nation Building Through Skills

Building Digital Workforce of Tomorrow

**Blueprism Student Process Document
(Foundation & Developer)**

Step-1


1. Students need to visit <https://www.blueprism.com>
2. Now you need to click on **Login ->Portal Access**



Step-2

1. Now you need to click **Sign Up**

Blue Prism Portal Login



What's Inside

Our comprehensive portal provides a gateway to a host of information and resources including:

AI CUSTOMER SELF SERVICE	PRODUCT DOCUMENTATION
BLUE PRISM UNIVERSITY	PRODUCT DOWNLOADS
INTERACTIVE DISCUSSION FORUMS	ROBOTIC OPERATING MODEL DOCUMENTATION
KNOWLEDGE BASE	FREE TRIAL

Login

Username or email address. *

Enter your username or email address.

Password *


Enter the password that accompanies your username.
[Forgotten your Password?](#)


Log in

Don't have an account? [Sign up here](#)

Contact support@blueprism.com for any issues accessing the Portal.
[Blue Prism Online Services Terms & Conditions](#)

To get started today,

Click here 



Blue Prism Success Accelerator:
Maximize the ROI of Your Automation Goals

[LEARN MORE](#)

Step-3

1. Now you need to provide required details to **create new account**
2. Accept the **terms and conditions**
3. Enter the **CAPTCHA**
4. Now click on **Create New account**

Create new account

Already registered for Blue Prism? [Please log in](#)

Email address *

A valid email address. All emails from the system will be sent to this address. The email address is not made public and will only be used if you wish to receive a new password or wish to receive certain news or notifications by email.

Username *

Several special characters are allowed, including period (.), hyphen (-), apostrophe ('), and underscore (_).

Password *

Confirm password *

Provide a password for the new account in both fields.

Click here

☐ Accept our [TERMS AND CONDITIONS](#). Please see our [PRIVACY POLICY](#).

Blue Prism will use the information you provide to contact you about Blue Prism and its affiliates' products, services and events. You may unsubscribe from these communications at any time. For information on how to unsubscribe, as well as our privacy practices and your rights, check out Blue Prism's [PRIVACY POLICY](#).

CAPTCHA

This question is for testing whether or not you are a human visitor and to prevent automated spam submissions.

Math question * 2 + 2 =

Solve this simple math problem and enter the result. E.g. for 1+3, enter 4.

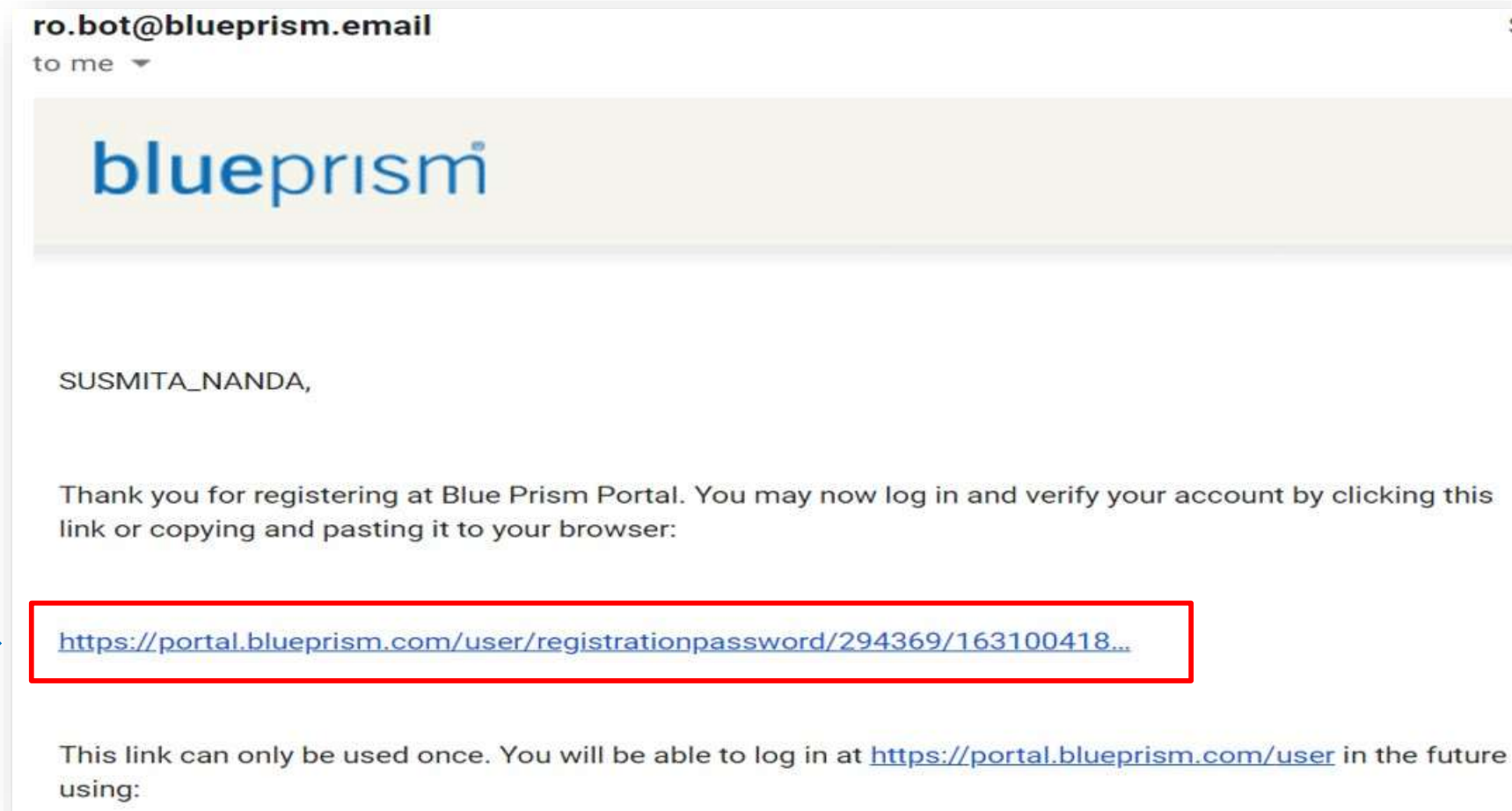
Click here

Create new account

POLICY	STATUS	CONSTRAINT
Portal user	Fail - Password length must be at least 6 characters.	Password character length of at least 6 characters.
Portal user	Fail - Password must contain at least 1 special character.	Password must contain 1 special characters
Portal user	Fail - Password must contain at least 1 numeric character.	Password must contain 1 numeric characters.


Step-4

1. You will receive a mail from blueprism as shown in figure
2. Now you need to **click on the link provided to activate the account**



Step-6

1. Now you need to click on **Home**
2. Now Click on **Visit the University**




The screenshot shows a user profile for SUSMITA_NANDA. A blue arrow labeled "Click here" points to the "Home" link in the top navigation bar. Below the profile information, a blue banner contains the text "This hub is the home to everything you need to launch, manage and grow a successful Digital Workforce. Login to access support, product download and documentation." and a red button labeled "ACCESS ALL THE CONTENT". Below this, there are three columns. The first column, "Blue Prism University", has a red box around the "Visit the University >" link, with a blue arrow labeled "Click here" pointing to it. The second column, "Supporting Our Customers", has a red box around the "Search our Knowledge Base >" link. The third column, "Blue Prism Community", has a red box around the "Join the Conversation >" link.

Click here

Home Community Product Robotic Operating Model Documents Customer Support University

View Edit Subscriptions


 SUSMITA_NANDA

TIMES LOGGED IN 35

First name: SUSMITA
Last name: NANDA
Job title: Assistant Technical Trainer
Country: INDIA
Registered for learning


This hub is the home to everything you need to launch, manage and grow a successful Digital Workforce. Login to access support, product download and documentation.

ACCESS ALL THE CONTENT

 **Blue Prism University**


Need some training? Want to get certified, or just improve your intelligent automation skills?

Visit the University >

 **Supporting Our Customers**

Our commitment to supporting your business

Search our Knowledge Base >

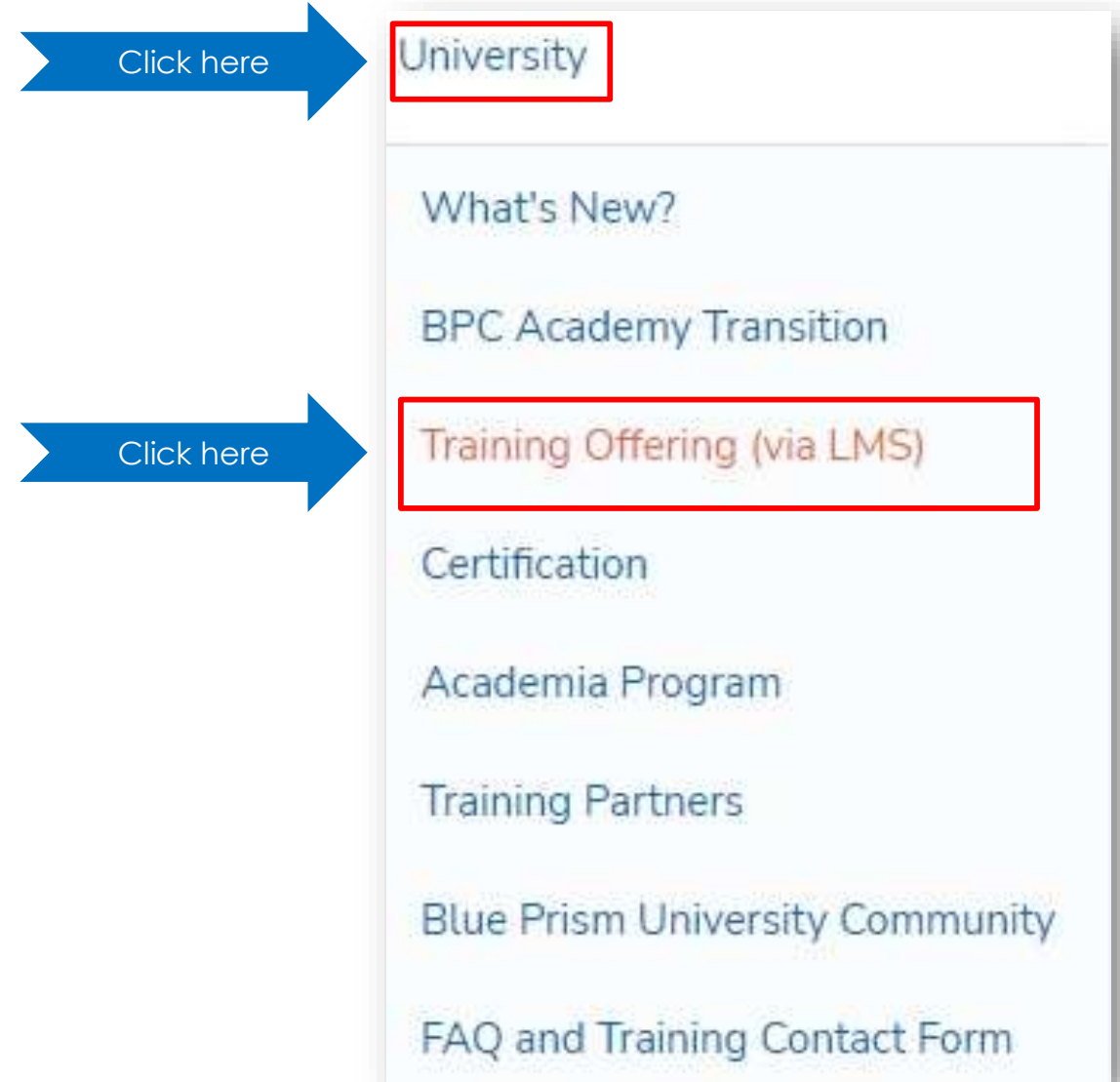
 **Blue Prism Community**

The Community is the ideal place best practices, knowledge, insight while connecting with your peers.

Join the Conversation >

Step-7

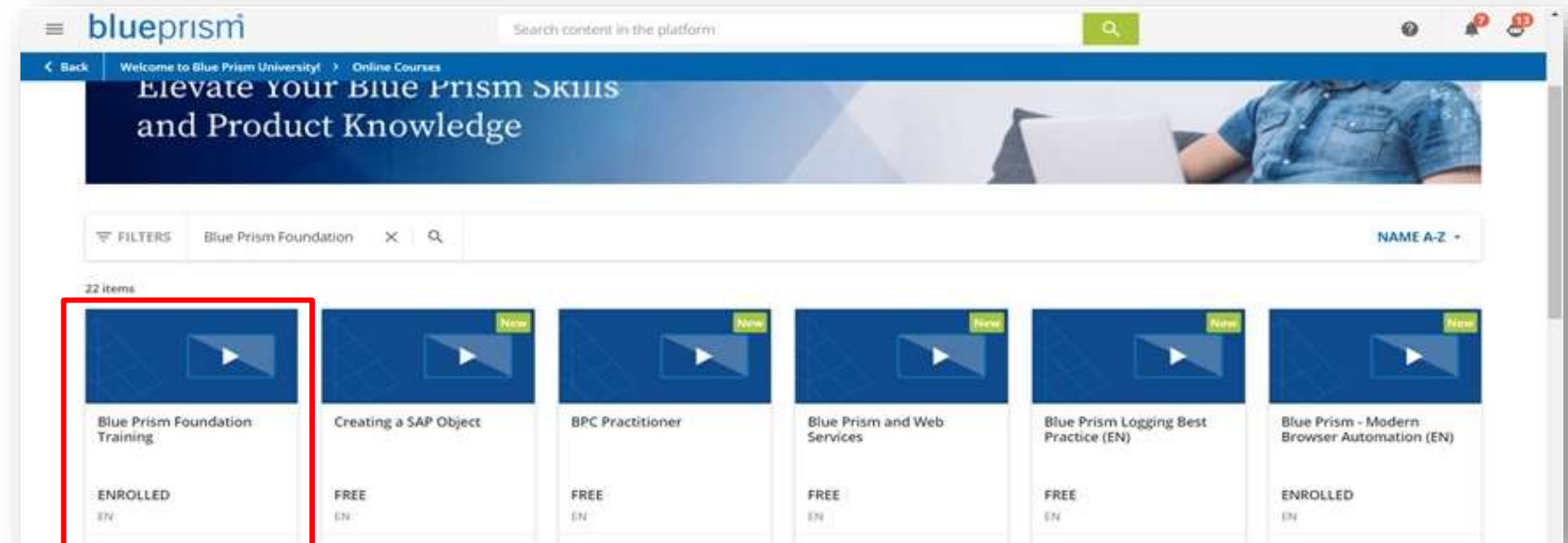
1. Now you need to click on **University**
2. Now Click on **Training offering (via LMS)**



Enrolling Process for Blueprism Foundations


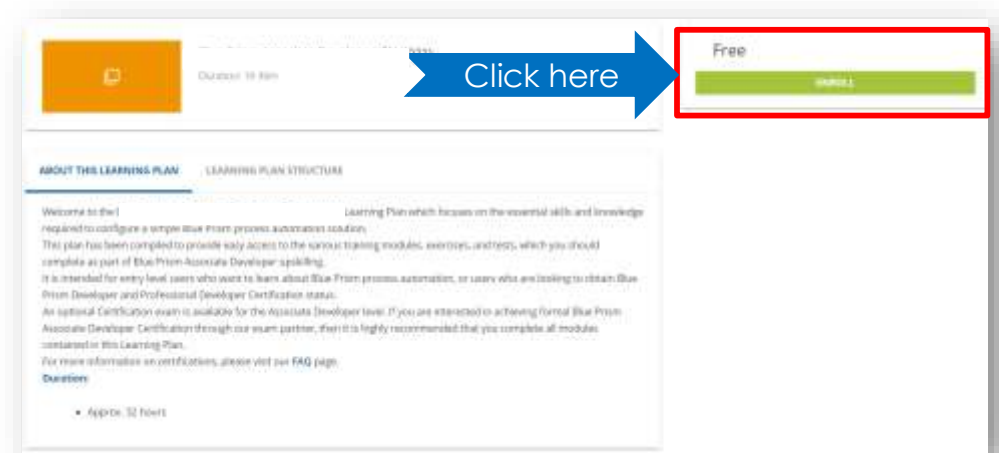
Step-8

1. Now you need to click on **Online courses**
2. Now type **Foundation** on **Search box**
3. Now Click on **Blue Prism Foundation Training**



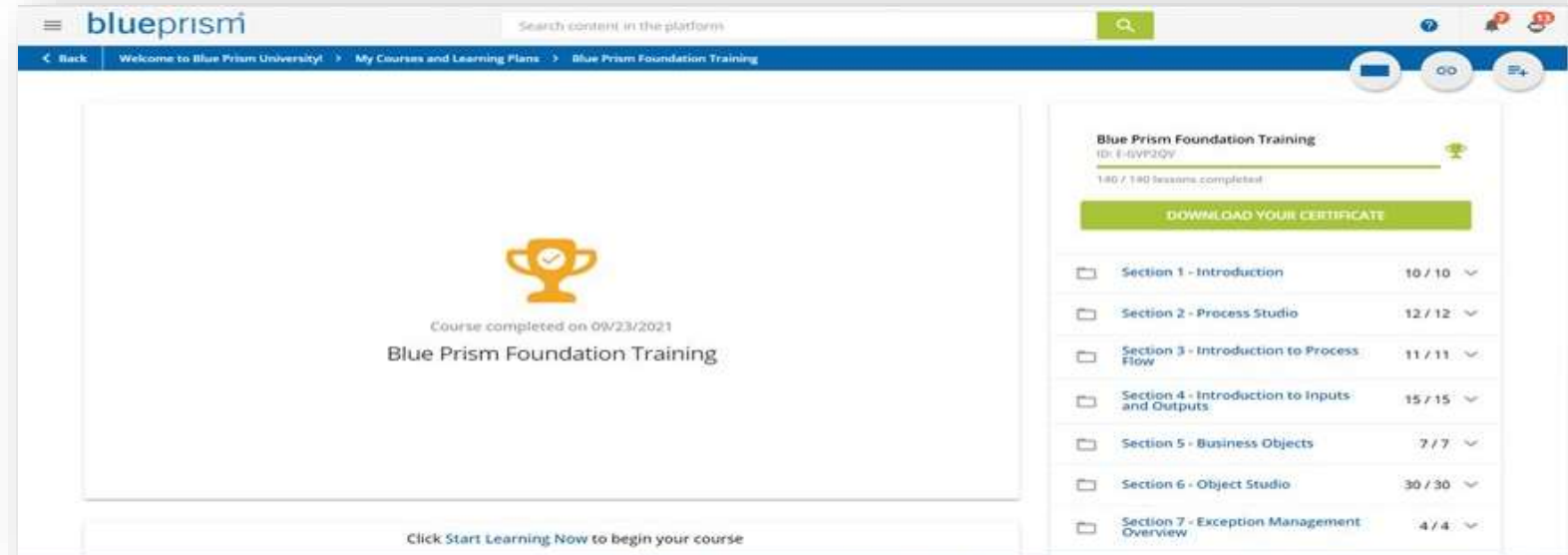
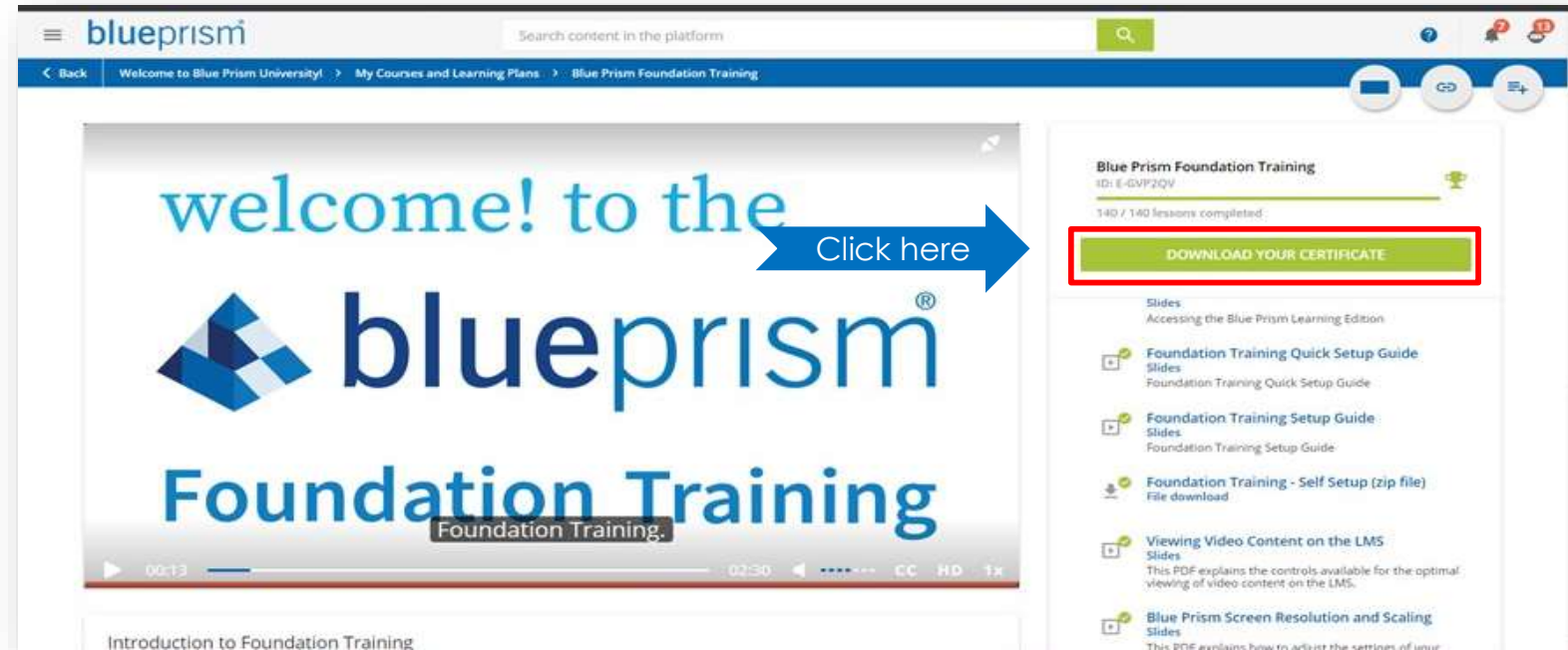
Step-9

1. Now Click on **Enroll** to get access of LMS,
2. Now click on **start learning now**



Step-10

1. After Completing All 12 sections , Click on **DOWNLOAD YOUR CERTIFICATE** to download your course completion certificate



Enrolling Process for Blueprism Associate Developer

Step-1

1. Now you need to click on **Online courses**
2. Now type **Associate Developer** on search box

The screenshot displays the Blue Prism Learning Community website. The top banner features the text "Blue Prism Learning Community, too, so we'd love to hear from you!" and "Stay Connected". Below the banner is a navigation bar with icons for "My Transcript", "Plans", "Online Courses", "Learning Edition", "Learning Community", and "FAQs". A blue arrow points to the "Online Courses" icon, which is highlighted with a red box. Below the navigation bar is a section titled "Blue Prism Developer Certifications" with the text "Meet the Growing Demand for Certified Blue Prism Developers". Below this section is a search bar with the text "Associate Developer" and a red box around it. The search results show "1 Item" and a card for "Blue Prism Associate Developer (EN-2021)" which is "FREE", "7 courses | 1h 45m", and has a "Learning Plan" link.

Blue Prism Learning Community, too, so we'd love to hear from you!

Stay Connected

My Transcript Plans Online Courses Learning Edition Learning Community FAQs

Click here

Blue Prism Developer Certifications

Meet the Growing Demand for Certified Blue Prism Developers

FILTERS Associate Developer X

1 Item

Blue Prism Associate Developer (EN-2021)

FREE

7 courses | 1h 45m

Learning Plan

Step-2

1. Now Click on **Blueprism Associate Developer**
2. Now Click on **Enroll** to get access of LMS,
3. Now click on **start learning now**



Blue Prism Developer Certifications

Meet the Growing Demand for Certified Blue Prism Developers

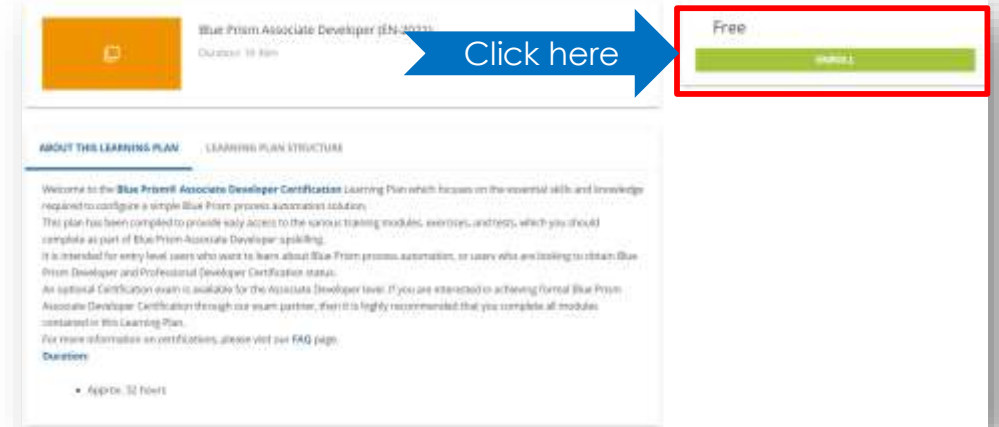
FILTERS Associate Developer X Q NAME A-Z

Blue Prism Associate Developer (EN-2021)

FREE

7 Courses | 1h 45m

Learning Plan



Blue Prism Associate Developer (EN-2021)

Duration: 1h 45m

Free

Enroll

ABOUT THIS LEARNING PLAN / LEARNING PLAN STRUCTURE

Welcome to the **Blue Prism Associate Developer Certification** Learning Plan which focuses on the essential skills and knowledge required to configure a simple Blue Prism process automation solution.

This plan has been compiled to provide easy access to the various training modules, exercises and tests, which you should complete as part of Blue Prism Associate Developer upskilling.

It is intended for entry level users who want to learn about Blue Prism process automation, or users who are looking to obtain Blue Prism Developer and Professional Developer Certification status.

An optional Certification exam is available for the Associate Developer level. If you are interested in achieving formal Blue Prism Associate Developer Certification through our exam partner, then it is highly recommended that you complete all modules contained in this Learning Plan.

For more information on certifications, please visit our FAQ page.

Duration:

- Approx. 10 hours



You've been enrolled successfully

Blue Prism Associate Developer (EN-2021) has been added to your learning activity.

START LEARNING NOW

Step-3

1. After completing all 7 sections, Click on **DOWNLOAD YOUR CERTIFICATE** to download your course completion certificate



The screenshot shows the 'Blue Prism Associate Developer (EN-2021)' page. At the top, a blue navigation bar contains links: '< Back', 'Welcome to Blue Prism University', 'My Courses and Learning Plans', and 'Blue Prism Associate Developer (EN-2021)'. Below the navigation bar, the page title 'Blue Prism Associate Developer (EN-2021)' is displayed, followed by '7 courses'. On the right side, a green circular progress indicator shows '100%' completion. Next to it, a 'Learning Plan Progress' section shows a trophy icon and the text '31h, 20m | 1h 40m'. A blue arrow labeled 'Click here' points to a green button labeled 'DOWNLOAD YOUR CERTIFICATE', which is highlighted with a red rectangular border. Below this, the 'About this Learning Plan' section provides details about the certification, including a 'Duration' of 'Approx. 32 hours'.

Blue Prism Associate Developer (EN-2021)
7 courses

100% → Learning Plan Progress
31h, 20m | 1h 40m

Click here

DOWNLOAD YOUR CERTIFICATE

About this Learning Plan

Welcome to the **Blue Prism® Associate Developer Certification** Learning Plan which focuses on the essential skills and knowledge required to configure a simple Blue Prism process automation solution. This plan has been compiled to provide easy access to the various training modules, exercises, and tests, which you should complete as part of Blue Prism Associate Developer upskilling. It is intended for entry level users who want to learn about Blue Prism process automation, or users who are looking to obtain Blue Prism Developer and Professional Developer Certification status. An optional Certification exam is available for the Associate Developer level. If you are interested in achieving formal Blue Prism Associate Developer Certification through our exam partner, then it is highly recommended that you complete all modules contained in this Learning Plan. For more information on certifications, please visit our [FAQ](#) page.

Duration:

- Approx. 32 hours



EduSkills



PREPARING
YOUTH
FOR THE FUTURE
OF WORK

*Thank
you*

