

Cucumber Report

May 17, 2023 11:24:00 AM

Start : May 17, 11:15:47.996 AM

End : May 17, 11:23:58.289 AM

Duration : 8 m 10.293 s

Features

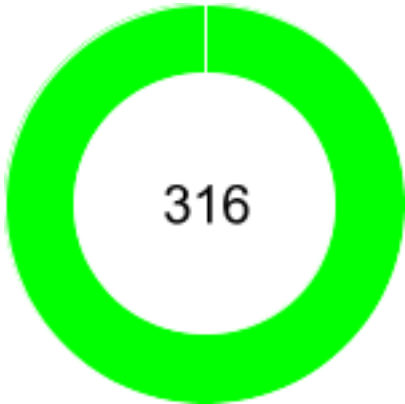
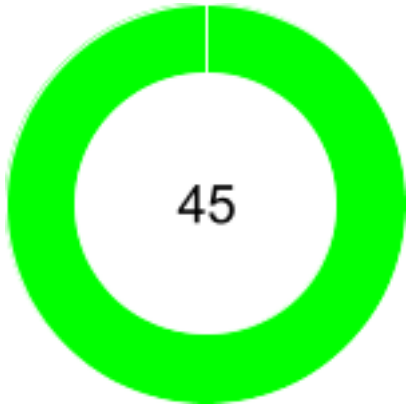
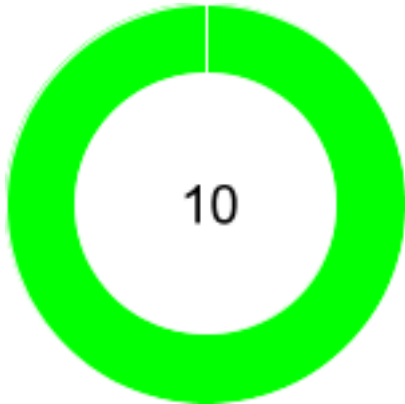
Scenarios

Steps

PASSED - 10
FAILED - 0
SKIPPED - 0

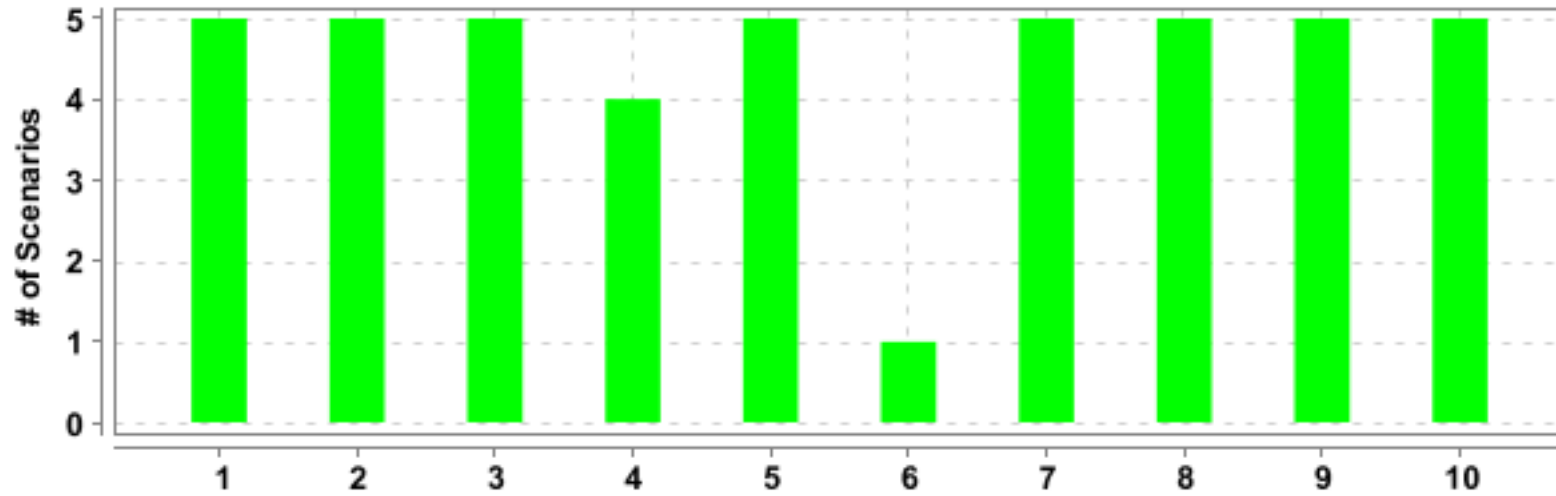
PASSED - 45
FAILED - 0
SKIPPED - 0

PASSED - 316
FAILED - 0
SKIPPED - 0

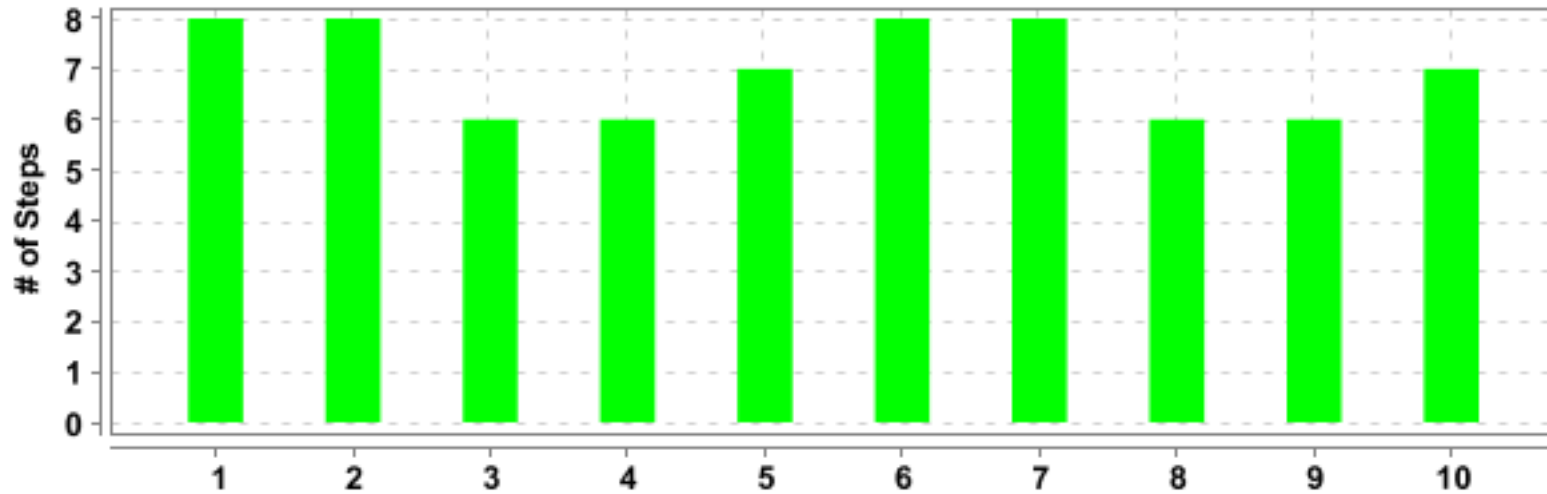


Feature		Scenario				Step			
Name	Duration	T	P	F	S	T	P	F	S
<u>Attestations Functionality</u>	1 m 1.870 s	5	5	0	0	35	35	0	0
<u>Bank Accounts Functionality</u>	58.930 s	5	5	0	0	35	35	0	0
<u>Discounts under Setup Parameters</u>	56.935 s	5	5	0	0	39	39	0	0
<u>Document Types Functionality</u>	47.330 s	4	4	0	0	29	29	0	0
<u>Fields under Setup Parameters</u>	54.842 s	5	5	0	0	35	35	0	0
<u>Login</u>	8.377 s	1	1	0	0	3	3	0	0
<u>Nationalities under Parameters</u>	52.265 s	5	5	0	0	35	35	0	0
<u>Position Categories under Human Resources</u>	50.977 s	5	5	0	0	35	35	0	0
<u>Positions under Human Resources</u>	49.980 s	5	5	0	0	35	35	0	0
<u>Subject Categories Functionality</u>	48.642 s	5	5	0	0	35	35	0	0

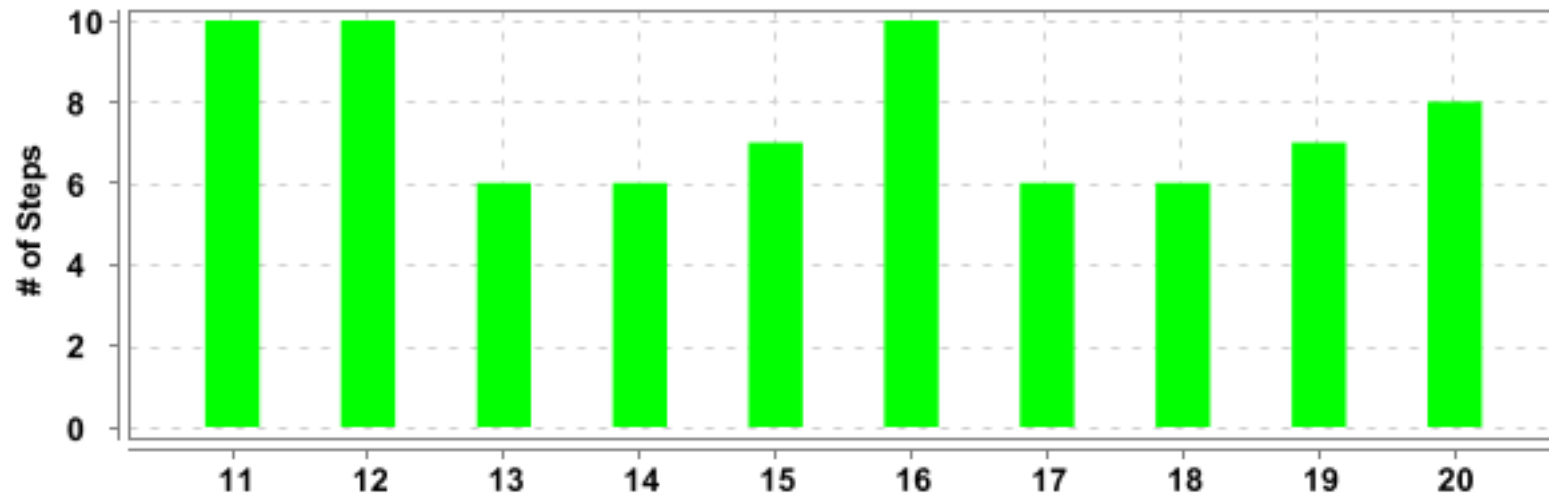
Tag	Scenario				Feature			
Name	T	P	F	S	T	P	F	S
@Smoke	9	9	0	0	3	3	0	0



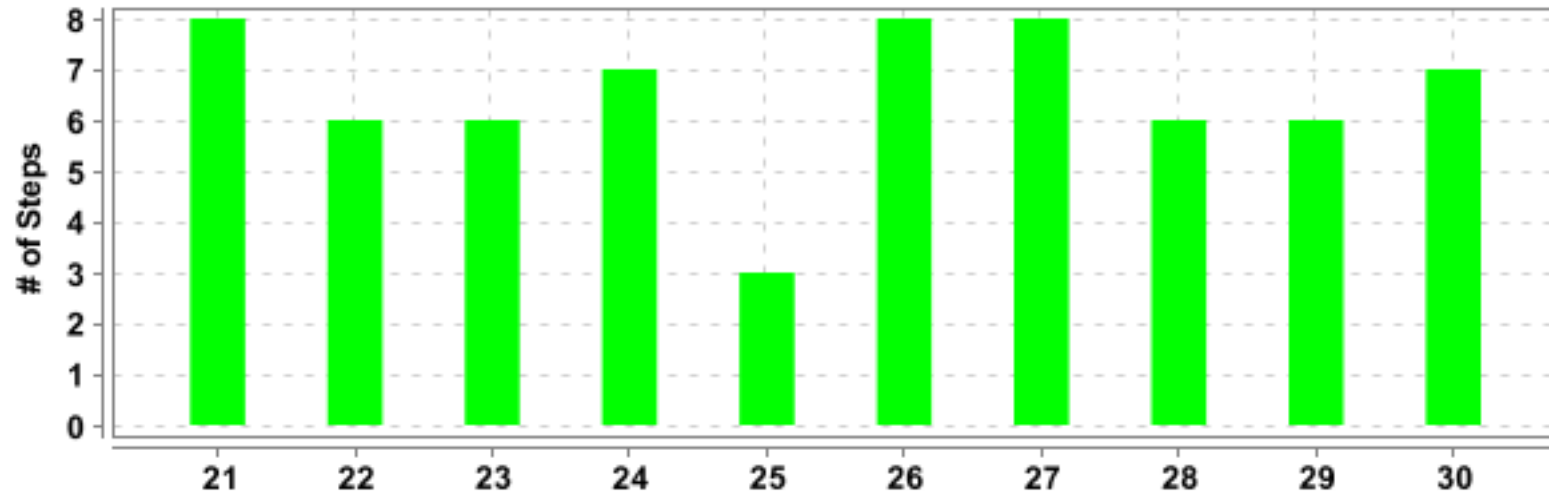
#	Feature Name	<i>T</i>	<i>P</i>	<i>F</i>	<i>S</i>	Duration
1	<u>Attestations Functionality</u>	5	5	0	0	1 m 1.870 s
2	<u>Bank Accounts Functionality</u>	5	5	0	0	58.930 s
3	<u>Discounts under Setup Parameters</u>	5	5	0	0	56.935 s
4	<u>Document Types Functionality</u>	4	4	0	0	47.330 s
5	<u>Fields under Setup Parameters</u>	5	5	0	0	54.842 s
6	<u>Login</u>	1	1	0	0	8.377 s
7	<u>Nationalities under Parameters</u>	5	5	0	0	52.265 s
8	<u>Position Categories under Human Resources</u>	5	5	0	0	50.977 s
9	<u>Positions under Human Resources</u>	5	5	0	0	49.980 s
10	<u>Subject Categories Functionality</u>	5	5	0	0	48.642 s



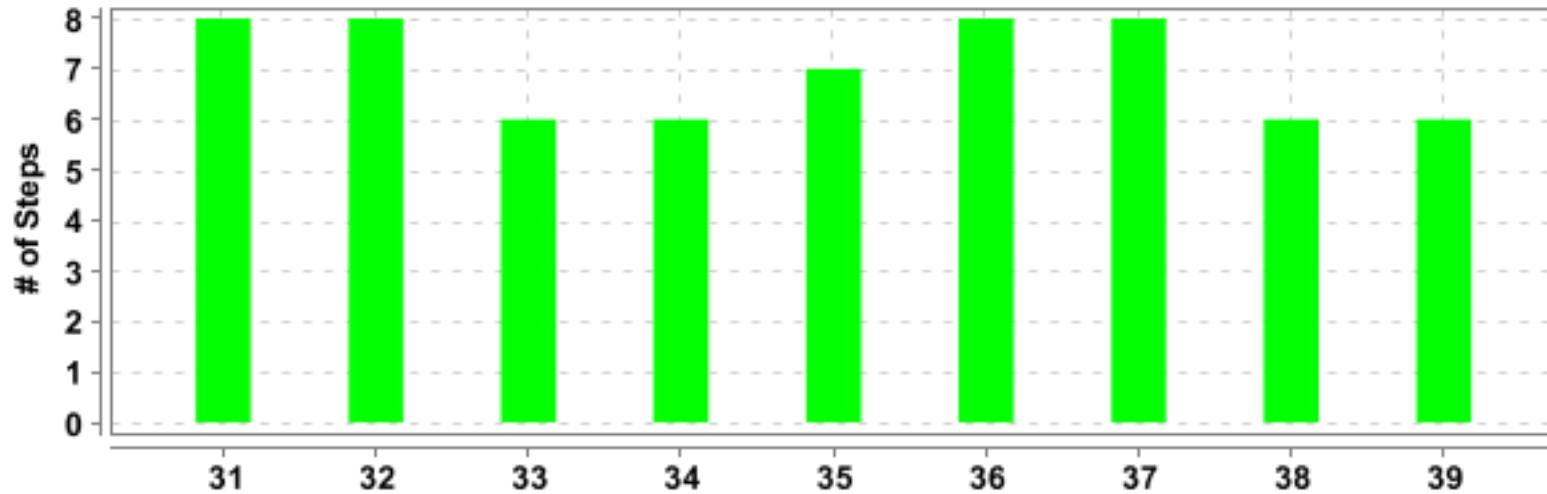
#	Feature Name	Scenario Name	T	P	F	S	Duration
1	<u>Attestations Functionality</u>	<u>Adding Attestations</u>	8	8	0	0	14.501 s
2	<u>Attestations Functionality</u>	<u>Adding Already Exist Attestations</u>	8	8	0	0	12.501 s
3	<u>Attestations Functionality</u>	<u>Editing Attestations</u>	6	6	0	0	12.781 s
4	<u>Attestations Functionality</u>	<u>Deletion of Attestations</u>	6	6	0	0	11.274 s
5	<u>Attestations Functionality</u>	<u>Accessing Deleted Attestations</u>	7	7	0	0	10.754 s
6	<u>Bank Accounts Functionality</u>	<u>Adding Bank Account</u>	8	8	0	0	11.941 s
7	<u>Bank Accounts Functionality</u>	<u>Adding Already Exist Bank Account</u>	8	8	0	0	12.195 s
8	<u>Bank Accounts Functionality</u>	<u>Editing Bank Account</u>	6	6	0	0	11.825 s
9	<u>Bank Accounts Functionality</u>	<u>Deleting Bank Account</u>	6	6	0	0	11.352 s
10	<u>Bank Accounts Functionality</u>	<u>Accessing Bank Account Types</u>	7	7	0	0	11.566 s



#	Feature Name	Scenario Name	T	P	F	S	Duration
11	<u>Discounts under Setup Parameters</u>	<u>Adding Discounts</u>	10	10	0	0	11.141 s
12	<u>Discounts under Setup Parameters</u>	<u>Adding Already Exist Discounts</u>	10	10	0	0	11.342 s
13	<u>Discounts under Setup Parameters</u>	<u>Editing Discount</u>	6	6	0	0	12.112 s
14	<u>Discounts under Setup Parameters</u>	<u>Deleting Discounts</u>	6	6	0	0	11.687 s
15	<u>Discounts under Setup Parameters</u>	<u>Accessing Discount</u>	7	7	0	0	10.602 s
16	<u>Document Types Functionality</u>	<u>Adding Document Types</u>	10	10	0	0	12.896 s
17	<u>Document Types Functionality</u>	<u>Editing Document Types</u>	6	6	0	0	12.209 s
18	<u>Document Types Functionality</u>	<u>Deleting Document Types</u>	6	6	0	0	11.354 s
19	<u>Document Types Functionality</u>	<u>Accessing Deleting Document Types</u>	7	7	0	0	10.815 s
20	<u>Fields under Setup Parameters</u>	<u>Adding Fields</u>	8	8	0	0	11.406 s

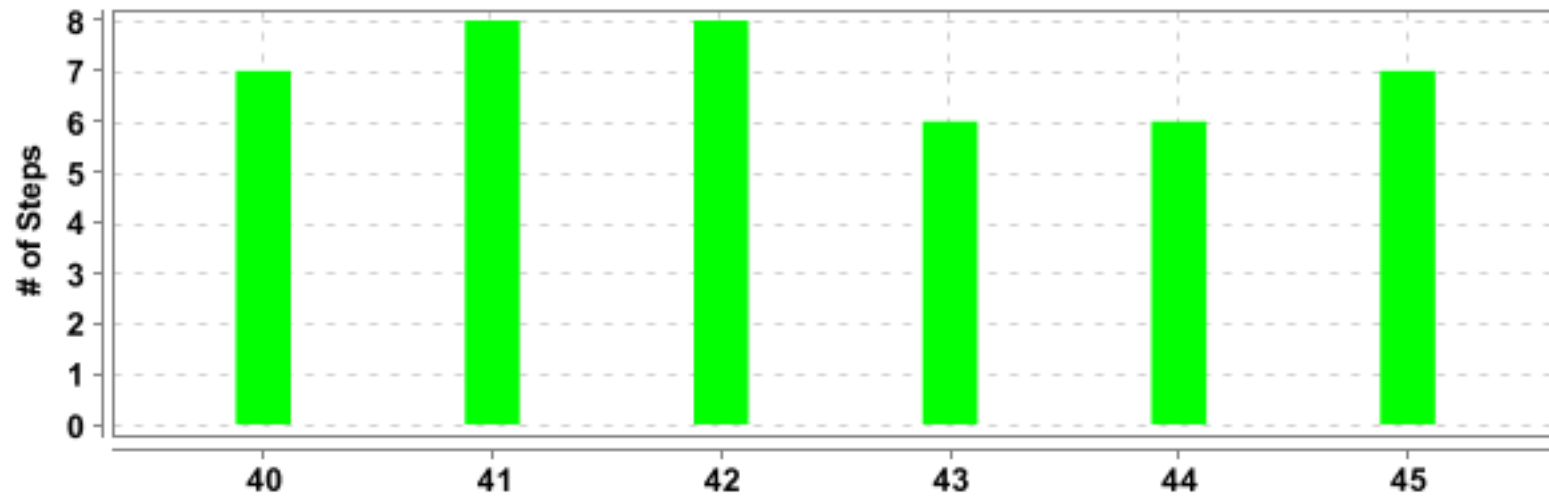


#	Feature Name	Scenario Name	T	P	F	S	Duration
21	<u>Fields under Setup Parameters</u>	<u>Adding already exist Fields</u>	8	8	0	0	10.895 s
22	<u>Fields under Setup Parameters</u>	<u>Editing Fields</u>	6	6	0	0	11.747 s
23	<u>Fields under Setup Parameters</u>	<u>Delete of Fields</u>	6	6	0	0	10.597 s
24	<u>Fields under Setup Parameters</u>	<u>Accessing Fields</u>	7	7	0	0	10.149 s
25	<u>Login</u>	<u>Login</u>	3	3	0	0	8.377 s
26	<u>Nationalities under Parameters</u>	<u>Adding Nationality</u>	8	8	0	0	10.558 s
27	<u>Nationalities under Parameters</u>	<u>Adding Already Exist Nationality</u>	8	8	0	0	10.218 s
28	<u>Nationalities under Parameters</u>	<u>Editing Nationality</u>	6	6	0	0	11.136 s
29	<u>Nationalities under Parameters</u>	<u>Deleting Nationality</u>	6	6	0	0	10.734 s
30	<u>Nationalities under Parameters</u>	<u>Accessing Deleting Nationality</u>	7	7	0	0	9.579 s




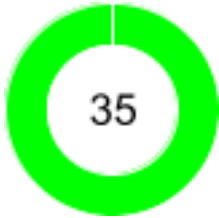
#	Feature Name	Scenario Name	T	P	F	S	Duration
31	<u>Position Categories under Human Resources</u>	<u>Adding Position Categories</u>	8	8	0	0	9.901 s
32	<u>Position Categories under Human Resources</u>	<u>Adding Already Exist Position Categories</u>	8	8	0	0	9.857 s
33	<u>Position Categories under Human Resources</u>	<u>Editing Position Categories</u>	6	6	0	0	10.982 s
34	<u>Position Categories under Human Resources</u>	<u>Deleting Position Categories</u>	6	6	0	0	10.184 s
35	<u>Position Categories under Human Resources</u>	<u>Accessing Deleted Position Categories</u>	7	7	0	0	9.996 s
36	<u>Positions under Human Resources</u>	<u>Add Position</u>	8	8	0	0	9.523 s
37	<u>Positions under Human Resources</u>	<u>Add Already exist Position</u>	8	8	0	0	9.970 s
38	<u>Positions under Human Resources</u>	<u>Position Edit</u>	6	6	0	0	10.155 s

#	Feature Name	Scenario Name	T	P	F	S	Duration
39	<u>Positions under Human Resources</u>	<u>Delete position</u>	6	6	0	0	10.437 s

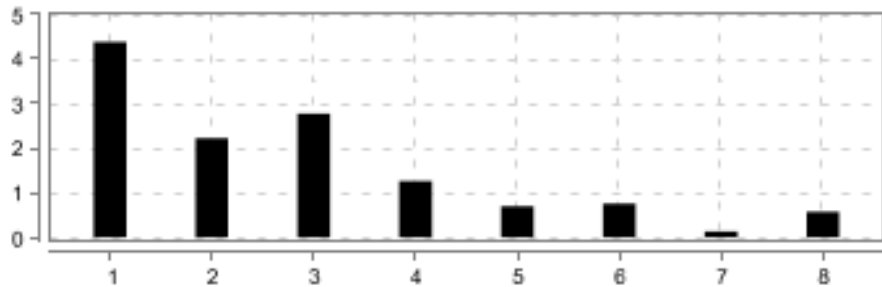



#	Feature Name	Scenario Name	T	P	F	S	Duration
40	<u>Positions under Human Resources</u>	<u>Accessing Deleted position</u>	7	7	0	0	9.857 s
41	<u>Subject Categories Functionality</u>	<u>Add Subject Categories</u>	8	8	0	0	9.258 s
42	<u>Subject Categories Functionality</u>	<u>Add Already Exist Subject Categories</u>	8	8	0	0	9.653 s
43	<u>Subject Categories Functionality</u>	<u>Edit Subject Categories</u>	6	6	0	0	10.544 s
44	<u>Subject Categories Functionality</u>	<u>Delete Subject Categories</u>	6	6	0	0	10.141 s
45	<u>Subject Categories Functionality</u>	<u>Accessing Deleted Subject Categories</u>	7	7	0	0	8.984 s

Attestations Functionality

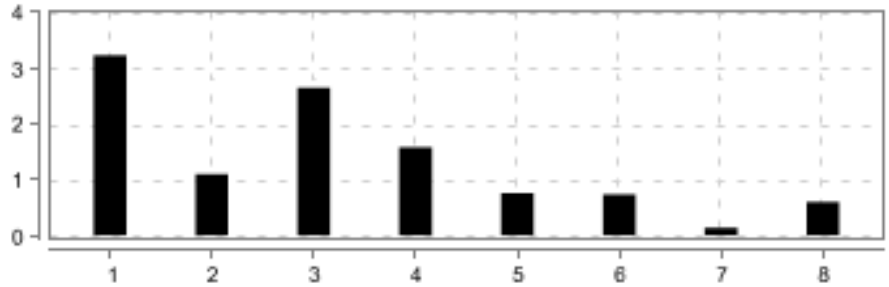

PASSED	DURATION - 1 m 1.870 s	Scenarios Total - 5 Pass - 5 Fail - 0 Skip - 0		Steps Total - 35 Pass - 35 Fail - 0 Skip - 0	
/ 11:15:47.996 AM // 11:16:49.866 AM /					

Adding Attestations

<div>PASSED</div> <div>DURATION - 14.501 s</div>	<div></div>	<div>Steps</div> <div>Total - 8</div> <div>Pass - 8</div> <div>Fail - 0</div> <div>Skip - 0</div>	<div></div>
<div>/ 11:15:48.008 AM // 11:16:02.509 AM /</div>			
<div>Attestations Functionality</div>			
<div>@Smoke</div>			

#	Step / Hook Details	Status	Duration
1	Given Navigate to Campus	PASSED	4.376 s
2	When Enter username and password and click login button	PASSED	2.223 s
3	Then User should login successfully	PASSED	2.772 s
4	And Click on the element in LeftNav	PASSED	1.261 s
	humanResources		
	setupHR		
	attestations		
5	And Click on the element in Dialog	PASSED	0.696 s
	addButton		
6	And User sending the keys in Dialog Content	PASSED	0.755 s
	nameInput John Wick5789		
7	And Click on the element in Dialog	PASSED	0.133 s
	saveButton		
8	Then Success message should be displayed	PASSED	0.573 s

Adding Already Exist Attestations

PASSED	DURATION - 12.501 s		Steps	
/ 11:16:02.522 AM // 11:16:15.023 AM /			Total - 8	
Attestations Functionality			Pass - 8	
			Fail - 0 Skip - 0	

#	Step / Hook Details	Status	Duration
1	Given Navigate to Campus	PASSED	3.228 s
2	When Enter username and password and click login button	PASSED	1.094 s
3	Then User should login successfully	PASSED	2.648 s
4	And Click on the element in LeftNav <div> <div>humanResources</div> <div>setupHR</div> <div>attestations</div> </div>	PASSED	1.577 s
5	And Click on the element in Dialog <div> <div>addButton</div> </div>	PASSED	0.758 s
6	And User sending the keys in Dialog Content <div> <div>nameInput John Wick5789</div> </div>	PASSED	0.735 s
7	And Click on the element in Dialog <div> <div>saveButton</div> </div>	PASSED	0.135 s
8	Then Already Exist message should be displayed	PASSED	0.596 s

Editing Attestations

PASSED	DURATION - 12.781 s		Steps Total - 6 Pass - 6 Fail - 0 Skip - 0	
/ 11:16:15.037 AM // 11:16:27.818 AM /				
<i>Attestations Functionality</i>				
@Smoke				

#	Step / Hook Details	Status	Duration
1	Given Navigate to Campus	PASSED	3.106 s
2	When Enter username and password and click login button	PASSED	1.056 s
3	Then User should login successfully	PASSED	2.252 s
4	And Click on the element in LeftNav <div> <div>humanResources</div> <div>setupHR</div> <div>attestations</div> </div>	PASSED	1.636 s
5	And User edit item on Dialog Content <div> <div>John Wick5789</div> <div>Ben Wick5789</div> </div>	PASSED	2.409 s
6	Then Success message should be displayed	PASSED	0.561 s

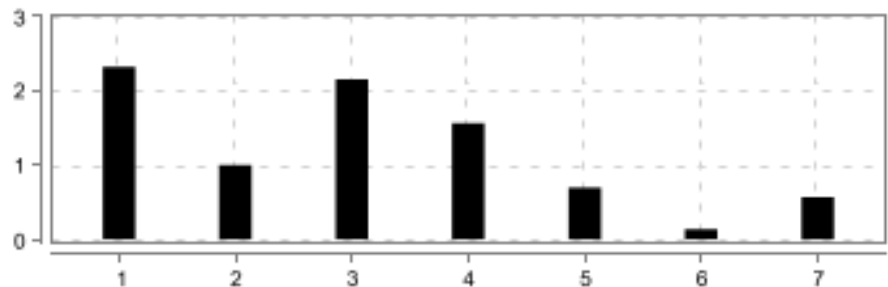

Deletion of Attestations

PASSED	DURATION - 11.274 s		Steps Total - 6 Pass - 6 Fail - 0 Skip - 0	
/ 11:16:27.827 AM // 11:16:39.101 AM /				
<i>Attestations Functionality</i>				
@Smoke				

#	Step / Hook Details	Status	Duration
1	Given Navigate to Campus	PASSED	2.501 s
2	When Enter username and password and click login button	PASSED	1.000 s


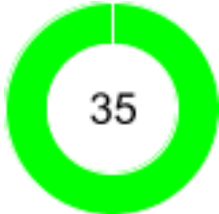
#	Step / Hook Details	Status	Duration
3	Then User should login successfully	PASSED	2.116 s
4	And Click on the element in LeftNav humanResources setupHR attestations	PASSED	1.625 s
5	And User delete item from Dialog Content Ben Wick5789	PASSED	1.692 s
6	Then Success message should be displayed	PASSED	0.592 s

Accessing Deleted Attestations

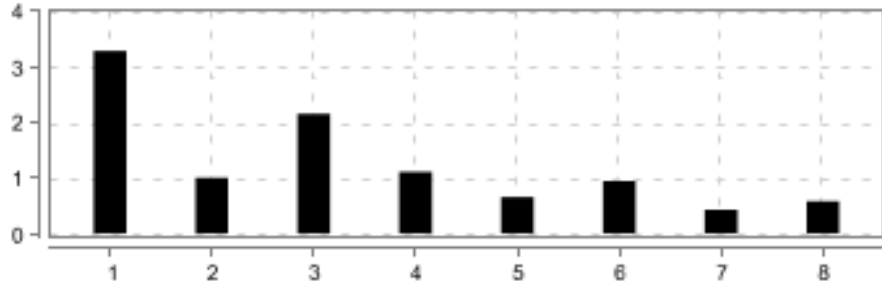

PASSED		DURATION - 10.754 s			Steps Total - 7 Pass - 7 Fail - 0 Skip - 0			
/ 11:16:39.112 AM // 11:16:49.866 AM /								
Attestations Functionality								

#	Step / Hook Details	Status	Duration
1	Given Navigate to Campus	PASSED	2.317 s
2	When Enter username and password and click login button	PASSED	1.000 s
3	Then User should login successfully	PASSED	2.152 s
4	And Click on the element in LeftNav humanResources setupHR attestations	PASSED	1.563 s
5	And User sending the keys in Dialog Content searchInput Ben Wick5789	PASSED	0.696 s
6	And Click on the element in Dialog searchButton	PASSED	0.136 s
7	Then No data message should be displayed	PASSED	0.566 s

Bank Accounts Functionality

PASSED	DURATION - 58.930 s	Scenarios		Steps	
/ 11:16:49.876 AM // 11:17:48.806 AM /		Total - 5		Total - 35	
		Pass - 5		Pass - 35	
		Fail - 0		Fail - 0	
		Skip - 0		Skip - 0	

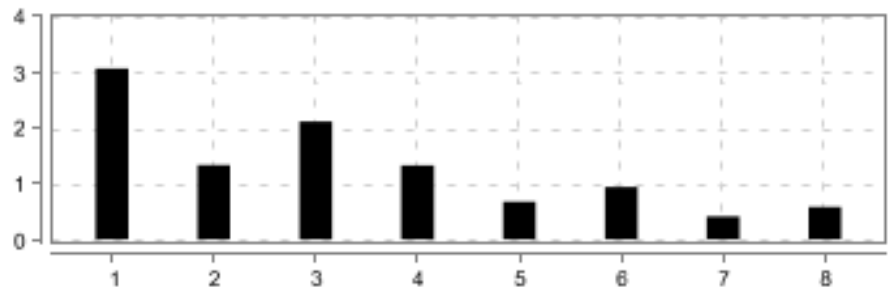

Adding Bank Account

<div>PASSED</div>	<div>DURATION - 11.941 s</div>		<div>Steps</div> <div>Total - 8</div> <div>Pass - 8</div> <div>Fail - 0</div> <div>Skip - 0</div>	
/ 11:16:49.876 AM // 11:17:01.817 AM /				
Bank Accounts Functionality				

#	Step / Hook Details	Status	Duration
1	Given Navigate to Campus	PASSED	3.284 s
2	When Enter username and password and click login button	PASSED	1.002 s
3	Then User should login successfully	PASSED	2.154 s
4	And Click on the element in LeftNav	PASSED	1.109 s
	<div>setup</div> <div>parameters</div> <div>bankAccounts</div>		
5	And Click on the element in Dialog	PASSED	0.658 s
	<div>addButton</div>		
6	And User sending the keys in Dialog Content	PASSED	0.946 s
	<div>nameInput</div> <div>John Wick5789</div> <div>iban</div> <div>UP998877665544</div>		
7	And Click on the element in Dialog	PASSED	0.430 s
	<div>currency</div> <div>usd</div>		

#	Step / Hook Details	Status	Duration
	saveButton		
8	Then Success message should be displayed	PASSED	0.581 s

Adding Already Exist Bank Account

PASSED		DURATION - 12.195 s			Steps Total - 8 Pass - 8 Fail - 0 Skip - 0			
/ 11:17:01.843 AM // 11:17:14.038 AM /								
Bank Accounts Functionality								

#	Step / Hook Details	Status	Duration
1	Given Navigate to Campus	PASSED	3.059 s
2	When Enter username and password and click login button	PASSED	1.331 s
3	Then User should login successfully	PASSED	2.112 s
4	And Click on the element in LeftNav	PASSED	1.325 s
	<div>setup</div> <div>parameters</div> <div>bankAccounts</div>		
5	And Click on the element in Dialog	PASSED	0.675 s
	addButton		
6	And User sending the keys in Dialog Content	PASSED	0.939 s
	<div>nameInput John Wick5789</div> <div>iban UP998877665544</div>		
7	And Click on the element in Dialog	PASSED	0.412 s
	<div>currency</div> <div>usd</div> <div>saveButton</div>		
8	Then Already Exist message should be displayed	PASSED	0.583 s

Editing Bank Account

PASSED	DURATION - 11.825 s		Steps Total - 6 Pass - 6 Fail - 0 Skip - 0	
/ 11:17:14.046 AM // 11:17:25.871 AM /				
<i>Bank Accounts Functionality</i>				

#	Step / Hook Details	Status	Duration
1	Given Navigate to Campus	PASSED	2.622 s
2	When Enter username and password and click login button	PASSED	1.007 s
3	Then User should login successfully	PASSED	2.197 s
4	And Click on the element in LeftNav	PASSED	1.211 s
	<div> <div>setup</div> <div>parameters</div> <div>bankAccounts</div> </div>		
5	And User edit item on Dialog Content	PASSED	2.406 s
	<div> <div>John Wick5789</div> <div>Ben Wick5789</div> </div>		
6	Then Success message should be displayed	PASSED	0.571 s

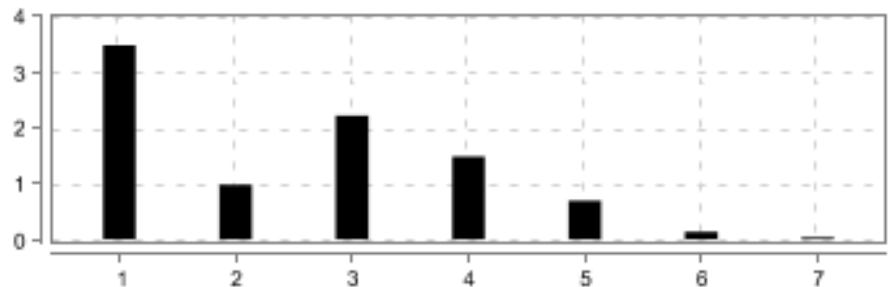

Deleting Bank Account

PASSED	DURATION - 11.352 s		Steps Total - 6 Pass - 6 Fail - 0 Skip - 0	
/ 11:17:25.876 AM // 11:17:37.228 AM /				
<i>Bank Accounts Functionality</i>				

#	Step / Hook Details	Status	Duration
1	Given Navigate to Campus	PASSED	2.956 s
2	When Enter username and password and click login button	PASSED	1.004 s


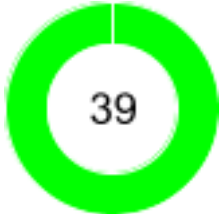
#	Step / Hook Details	Status	Duration
3	Then User should login successfully	PASSED	2.160 s
4	And Click on the element in LeftNav	PASSED	1.187 s
	<div>setup</div> <div>parameters</div> <div>bankAccounts</div>		
5	And User delete item from Dialog Content	PASSED	1.707 s
	Ben Wick5789		
6	Then Success message should be displayed	PASSED	0.616 s

Accessing Bank Account Types

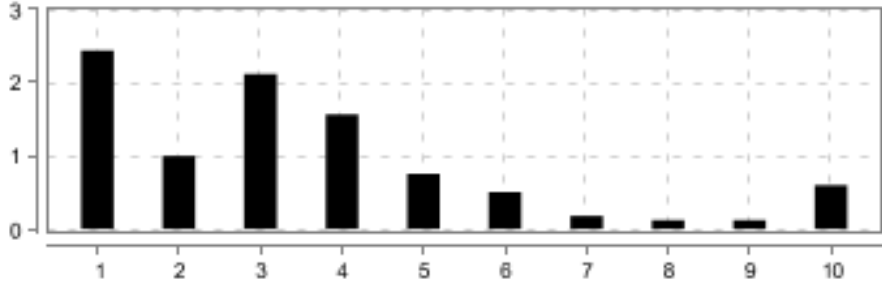
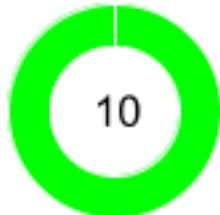
PASSED	DURATION - 11.566 s		<div>Steps</div> <div>Total - 7</div> <div>Pass - 7</div> <div>Fail - 0</div> <div>Skip - 0</div>	
/ 11:17:37.240 AM // 11:17:48.806 AM /				
Bank Accounts Functionality				

#	Step / Hook Details	Status	Duration
1	Given Navigate to Campus	PASSED	3.479 s
2	When Enter username and password and click login button	PASSED	0.982 s
3	Then User should login successfully	PASSED	2.218 s
4	And Click on the element in LeftNav	PASSED	1.482 s
	<div>setup</div> <div>parameters</div> <div>bankAccounts</div>		
5	And User sending the keys in Dialog Content	PASSED	0.692 s
	searchInput Ben Wick5789		
6	And Click on the element in Dialog	PASSED	0.138 s
	searchButton		
7	Then No data message should be displayed	PASSED	0.037 s

Discounts under Setup Parameters

PASSED	DURATION - 56.935 s	Scenarios		Steps	
/ 11:17:48.816 AM // 11:18:45.751 AM /		Total - 5		Total - 39	
		Pass - 5		Pass - 39	
		Fail - 0		Fail - 0	
		Skip - 0		Skip - 0	

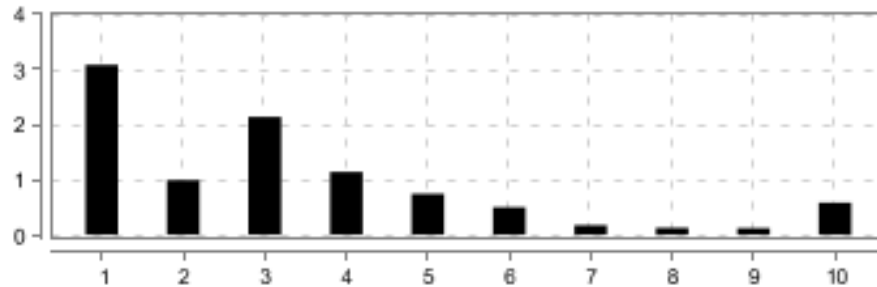
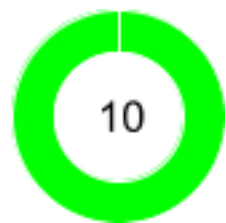
Adding Discounts

PASSED	DURATION - 11.141 s		Steps	
/ 11:17:48.816 AM // 11:17:59.957 AM /			Total - 10	
Discounts under Setup Parameters			Pass - 10	
@Smoke			Fail - 0	
			Skip - 0	

#	Step / Hook Details	Status	Duration
1	Given Navigate to Campus	PASSED	2.433 s
2	When Enter username and password and click login button	PASSED	0.996 s
3	Then User should login successfully	PASSED	2.116 s
4	And Click on the element in LeftNav	PASSED	1.564 s
	<div>setup</div> <div>parameters</div> <div>discounts</div>		
5	And Click on the element in Dialog	PASSED	0.754 s
	<div>addButton</div>		
6	And User sending the keys in Dialog Content	PASSED	0.502 s
	<div>descriptionInDiscounts</div> <div>John Wick5789</div> <div>integrationCodeInDiscounts</div> <div>5656</div>		
7	And User sending the keys in Dialog Content	PASSED	0.178 s
	<div>priorityInDiscounts</div> <div>7878</div>		

#	Step / Hook Details	Status	Duration
8	And Click on the element in Dialog toggleBar	PASSED	0.119 s
9	And Click on the element in Dialog saveButton	PASSED	0.119 s
10	Then Success message should be displayed	PASSED	0.596 s

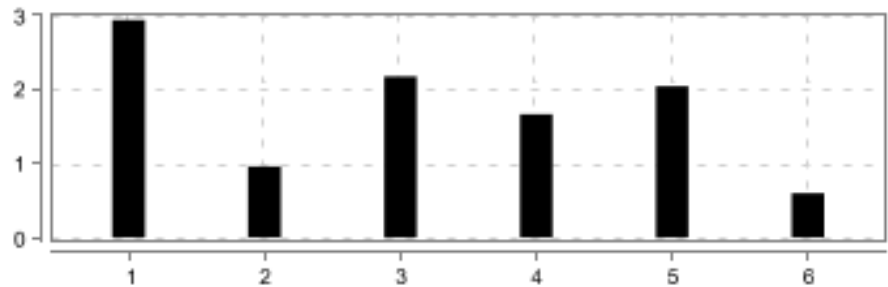

Adding Already Exist Discounts

PASSED	DURATION - 11.342 s		Steps Total - 10 Pass - 10 Fail - 0 Skip - 0	
/ 11:17:59.966 AM // 11:18:11.308 AM /				
Discounts under Setup Parameters				

#	Step / Hook Details	Status	Duration
1	Given Navigate to Campus	PASSED	3.080 s
2	When Enter username and password and click login button	PASSED	0.992 s
3	Then User should login successfully	PASSED	2.137 s
4	And Click on the element in LeftNav setup parameters discounts	PASSED	1.137 s
5	And Click on the element in Dialog addButton	PASSED	0.744 s
6	And User sending the keys in Dialog Content descriptionInDiscounts John Wick5789 integrationCodeInDiscounts 5656	PASSED	0.501 s
7	And User sending the keys in Dialog Content priorityInDiscounts 7878	PASSED	0.172 s
8	And Click on the element in Dialog	PASSED	0.126 s

#	Step / Hook Details	Status	Duration
	toggleBar		
9	And Click on the element in Dialog	PASSED	0.119 s
	saveButton		
10	Then Already Exist message should be displayed	PASSED	0.585 s

Editing Discount

PASSED	DURATION - 12.112 s		Steps Total - 6 Pass - 6 Fail - 0 Skip - 0	
/ 11:18:11.326 AM // 11:18:23.438 AM /				
Discounts under Setup Parameters				
@Smoke				

#	Step / Hook Details	Status	Duration
1	Given Navigate to Campus	PASSED	2.936 s
2	When Enter username and password and click login button	PASSED	0.960 s
3	Then User should login successfully	PASSED	2.172 s
4	And Click on the element in LeftNav	PASSED	1.661 s
	<div>setup</div> <div>parameters</div> <div>discounts</div>		
5	And User edit item on Dialog Content in Discounts	PASSED	2.040 s
	<div>John Wick5789</div> <div>Ben Wick5789</div>		
6	Then Success message should be displayed	PASSED	0.600 s

Deleting Discounts

PASSED	DURATION - 11.687 s		Steps Total - 6 Pass - 6 Fail - 0 Skip - 0	
/ 11:18:23.456 AM // 11:18:35.143 AM /				
Discounts under Setup Parameters				
@Smoke				

#	Step / Hook Details	Status	Duration
1	Given Navigate to Campus	PASSED	2.984 s
2	When Enter username and password and click login button	PASSED	0.984 s
3	Then User should login successfully	PASSED	2.233 s
4	And Click on the element in LeftNav	PASSED	1.301 s
	<div> <div>setup</div> <div>parameters</div> <div>discounts</div> </div>		
5	And User delete item from Dialog Content in Discounts	PASSED	1.743 s
	Ben Wick5789		
6	Then Success message should be displayed	PASSED	0.614 s



Accessing Discount

PASSED	DURATION - 10.602 s		Steps Total - 7 Pass - 7 Fail - 0 Skip - 0	
/ 11:18:35.149 AM // 11:18:45.751 AM /				
Discounts under Setup Parameters				

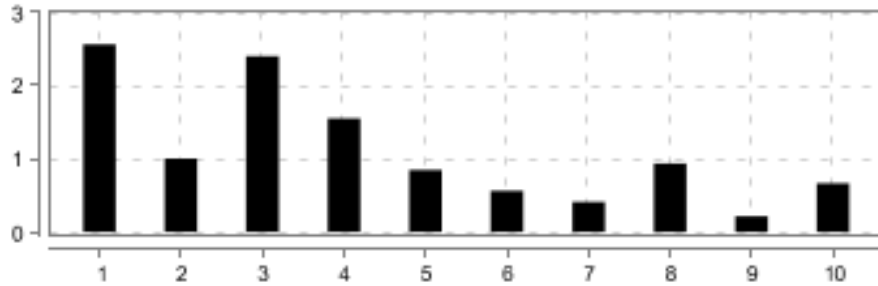
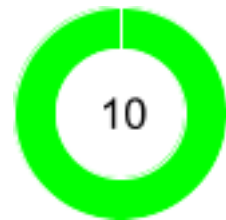
#	Step / Hook Details	Status	Duration
1	Given Navigate to Campus	PASSED	2.316 s
2	When Enter username and password and click login button	PASSED	0.977 s
3	Then User should login successfully	PASSED	2.276 s

#	Step / Hook Details	Status	Duration
4	And Click on the element in LeftNav <div> <div>setup</div> <div>parameters</div> <div>discounts</div> </div>	PASSED	1.464 s
5	And User sending the keys in Dialog Content <div> <div>descriptionSearchInDiscounts</div> <div>Ben Wick5789</div> </div>	PASSED	0.715 s
6	And Click on the element in Dialog <div> <div>searchButton</div> </div>	PASSED	0.132 s
7	Then No data message should be displayed	PASSED	0.558 s

Document Types Functionality

PASSED	DURATION - 47.330 s	Scenarios Total - 4 Pass - 4 Fail - 0 Skip - 0		Steps Total - 29 Pass - 29 Fail - 0 Skip - 0	
/ 11:18:45.759 AM // 11:19:33.089 AM /					

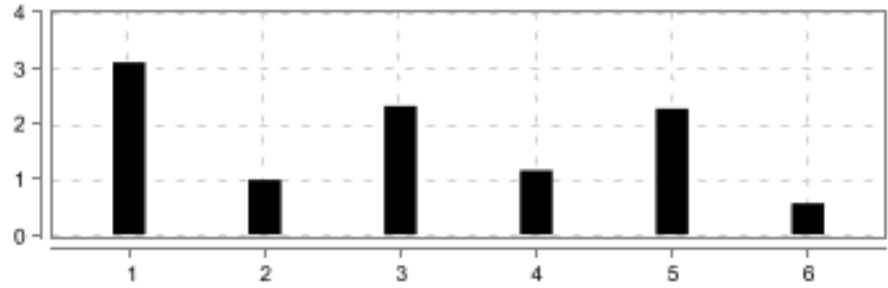

Adding Document Types

PASSED	DURATION - 12.896 s		Steps Total - 10 Pass - 10 Fail - 0 Skip - 0	
/ 11:18:45.759 AM // 11:18:58.655 AM /				
Document Types Functionality				

#	Step / Hook Details	Status	Duration
1	Given Navigate to Campus	PASSED	2.557 s
2	When Enter username and password and click login button	PASSED	1.002 s
3	Then User should login successfully	PASSED	2.401 s
4	And Click on the element in LeftNav	PASSED	1.550 s

#	Step / Hook Details	Status	Duration
	<div>setup</div> <div>parameters</div> <div>documentTypes</div>		
5	And Click on the element in Dialog	PASSED	0.848 s
	<div>addButton</div>		
6	And User sending the keys in Dialog Content	PASSED	0.559 s
	<div>nameInput John Wick5789</div> <div>description This is a document</div>		
7	And Click on the element in Dialog	PASSED	0.409 s
	<div>stageInDocTypes</div> <div>studentRegistration</div> <div>employment</div>		
8	And Click key on the keyboard	PASSED	0.935 s
	<div>ESC</div>		
9	And Click on the element in Dialog	PASSED	0.212 s
	<div>saveButton</div>		
10	Then Success message should be displayed	PASSED	0.665 s

Editing Document Types

PASSED		DURATION - 12.209 s			<div>Steps</div> <div>Total - 6</div> <div>Pass - 6</div> <div>Fail - 0</div> <div>Skip - 0</div>	
/ 11:18:58.669 AM // 11:19:10.878 AM /						
Document Types Functionality						

#	Step / Hook Details	Status	Duration
1	Given Navigate to Campus	PASSED	3.096 s
2	When Enter username and password and click login button	PASSED	0.983 s
3	Then User should login successfully	PASSED	2.312 s

#	Step / Hook Details	Status	Duration
4	And Click on the element in LeftNav <div> <div>setup</div> <div>parameters</div> <div>documentTypes</div> </div>	PASSED	1.156 s
5	And User edit item on Dialog Content <div> <div>John Wick5789</div> <div>Ben Wick5789</div> </div>	PASSED	2.261 s
6	Then Success message should be displayed	PASSED	0.564 s

Deleting Document Types

PASSED	DURATION - 11.354 s	<div><div><div></div><div></div><div></div><div></div><div></div><div></div></div><div>Steps Total - 6 Pass - 6 Fail - 0 Skip - 0</div><div><div></div><div>6</div></div></div>
/ 11:19:10.902 AM // 11:19:22.256 AM /		
Document Types Functionality		

#	Step / Hook Details	Status	Duration
1	Given Navigate to Campus	PASSED	2.692 s
2	When Enter username and password and click login button	PASSED	0.982 s
3	Then User should login successfully	PASSED	2.187 s
4	And Click on the element in LeftNav <div> <div>setup</div> <div>parameters</div> <div>documentTypes</div> </div>	PASSED	1.296 s
5	And User delete item from Dialog Content <div>Ben Wick5789</div>	PASSED	1.933 s
6	Then Success message should be displayed	PASSED	0.559 s

Accessing Deleting Document Types

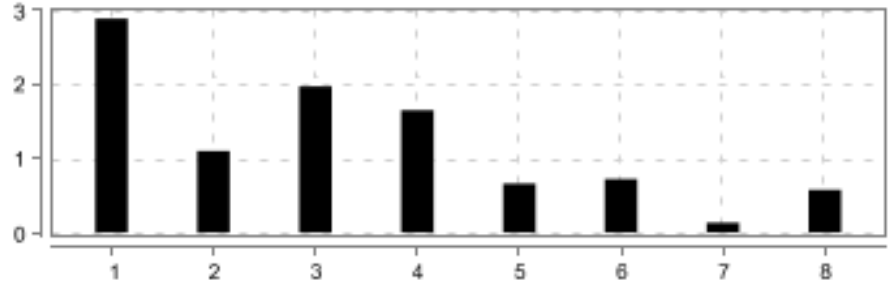

PASSED	DURATION - 10.815 s		Steps Total - 7 Pass - 7 Fail - 0 Skip - 0	
/ 11:19:22.274 AM // 11:19:33.089 AM /				
Document Types Functionality				

#	Step / Hook Details	Status	Duration
1	Given Navigate to Campus	PASSED	2.848 s
2	When Enter username and password and click login button	PASSED	1.174 s
3	Then User should login successfully	PASSED	2.116 s
4	And Click on the element in LeftNav	PASSED	1.520 s
	<div> <div>setup</div> <div>parameters</div> <div>documentTypes</div> </div>		
5	And User sending the keys in Dialog Content	PASSED	0.721 s
	<div> <div>searchInput</div> <div>Ben Wick5789</div> </div>		
6	And Click on the element in Dialog	PASSED	0.121 s
	<div> <div>searchButton</div> </div>		
7	Then No data message should be displayed	PASSED	0.610 s

Fields under Setup Parameters

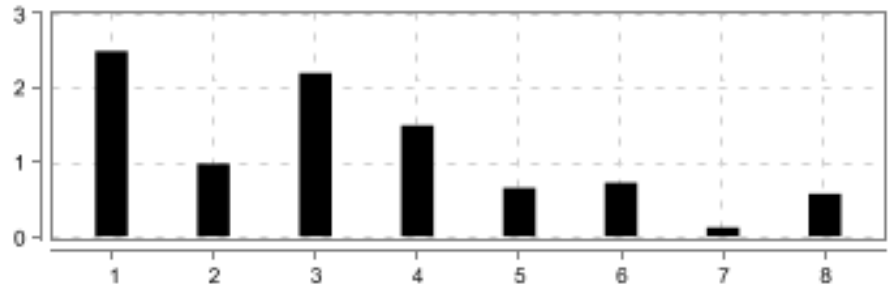

PASSED	DURATION - 54.842 s	Scenarios Total - 5 Pass - 5 Fail - 0 Skip - 0		Steps Total - 35 Pass - 35 Fail - 0 Skip - 0	
/ 11:19:33.100 AM // 11:20:27.942 AM /					

Adding Fields

<div>PASSED</div>	<div>DURATION - 11.406 s</div>	<div></div>	<div><div>Steps</div><div>Total - 8</div><div>Pass - 8</div><div>Fail - 0</div><div>Skip - 0</div></div>	<div></div>
<div>/ 11:19:33.100 AM // 11:19:44.506 AM /</div>				
<div>Fields under Setup Parameters</div>				

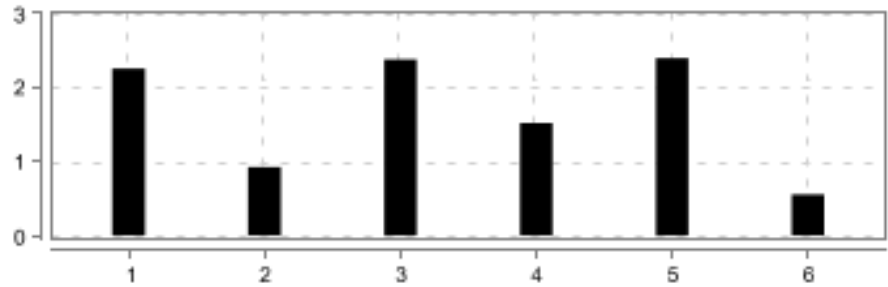

#	Step / Hook Details	Status	Duration
1	Given Navigate to Campus	PASSED	2.885 s
2	When Enter username and password and click login button	PASSED	1.101 s
3	Then User should login successfully	PASSED	1.972 s
4	And Click on the element in LeftNav	PASSED	1.649 s
	<div>setup</div> <div>parameters</div> <div>fields</div>		
5	And Click on the element in Dialog		
	<div>addButton</div>		
6	And User sending the keys in Dialog Content	PASSED	0.723 s
	<div>nameInput</div> <div>John Wick5789</div>		
7	And Click on the element in Dialog	PASSED	0.133 s
	<div>saveButton</div>		
8	Then Success message should be displayed	PASSED	0.575 s

Adding already exist Fields

<div>PASSED</div>	<div>DURATION - 10.895 s</div>	<div></div>	<div>Steps</div> <div>Total - 8</div> <div>Pass - 8</div> <div>Fail - 0</div> <div>Skip - 0</div>	<div></div>
<div>/ 11:19:44.526 AM // 11:19:55.421 AM /</div>				
<div>Fields under Setup Parameters</div>				

#	Step / Hook Details	Status	Duration
1	Given Navigate to Campus	PASSED	2.490 s
2	When Enter username and password and click login button	PASSED	0.977 s
3	Then User should login successfully	PASSED	2.194 s
4	And Click on the element in LeftNav	PASSED	1.490 s
	<div>setup</div> <div>parameters</div> <div>fields</div>		
5	And Click on the element in Dialog		
	<div>addButton</div>	PASSED	0.650 s
6	And User sending the keys in Dialog Content	PASSED	0.721 s
	<div>nameInput</div> John Wick5789		
7	And Click on the element in Dialog	PASSED	0.119 s
	<div>saveButton</div>		
8	Then Already Exist message should be displayed	PASSED	0.572 s

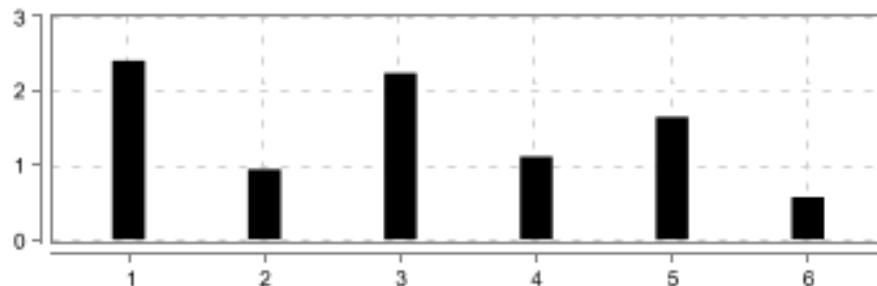

Editing Fields

PASSED		DURATION - 11.747 s			<div>Steps</div> <div>Total - 6</div> <div>Pass - 6</div> <div>Fail - 0</div> <div>Skip - 0</div>	
/ 11:19:55.428 AM // 11:20:07.175 AM /						
Fields under Setup Parameters						

#	Step / Hook Details	Status	Duration
1	Given Navigate to Campus	PASSED	2.251 s
2	When Enter username and password and click login button	PASSED	0.924 s
3	Then User should login successfully	PASSED	2.374 s
4	And Click on the element in LeftNav	PASSED	1.517 s
	<div>setup</div> <div>parameters</div> <div>fields</div>		

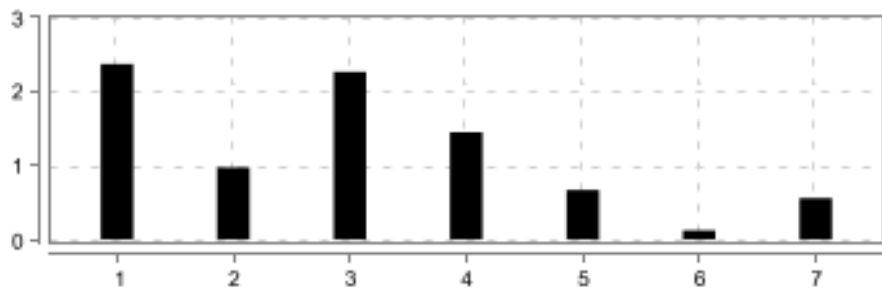

#	Step / Hook Details	Status	Duration
5	And User edit item on Dialog Content	PASSED	2.394 s
	John Wick5789		
	Ben Wick5789		
6	Then Success message should be displayed	PASSED	0.554 s

Delete of Fields

PASSED		DURATION - 10.597 s			<div>Steps</div> <div>Total - 6</div> <div>Pass - 6</div> <div>Fail - 0</div> <div>Skip - 0</div>	
/ 11:20:07.192 AM // 11:20:17.789 AM /						
Fields under Setup Parameters						



#	Step / Hook Details	Status	Duration
1	Given Navigate to Campus	PASSED	2.400 s
2	When Enter username and password and click login button	PASSED	0.943 s
3	Then User should login successfully	PASSED	2.235 s
4	And Click on the element in LeftNav	PASSED	1.114 s
	setup		
	parameters		
	fields		
5	And User delete item from Dialog Content	PASSED	1.643 s
	Ben Wick5789		
6	Then Success message should be displayed	PASSED	0.566 s

Accessing Fields

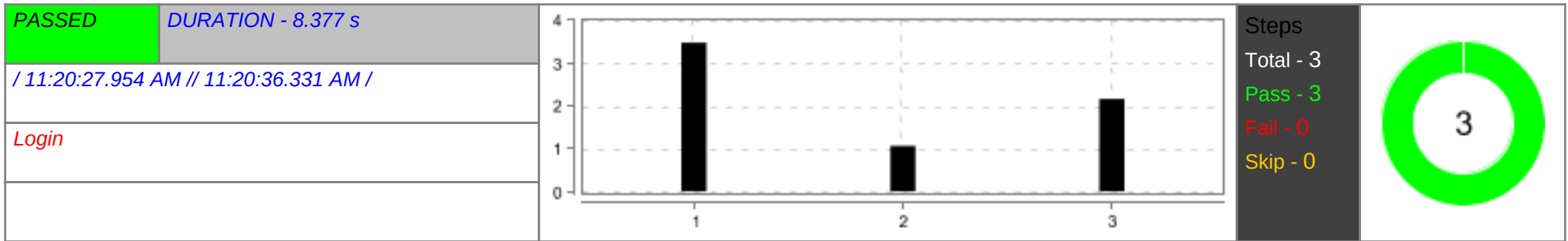
<div>PASSED</div> <div>DURATION - 10.149 s</div>		<div></div>	<div>Steps</div> <div>Total - 7</div> <div>Pass - 7</div> <div>Fail - 0</div> <div>Skip - 0</div>	<div></div>
/ 11:20:17.793 AM // 11:20:27.942 AM /				
Fields under Setup Parameters				

#	Step / Hook Details	Status	Duration
1	Given Navigate to Campus	PASSED	2.367 s
2	When Enter username and password and click login button	PASSED	0.974 s
3	Then User should login successfully	PASSED	2.261 s
4	And Click on the element in LeftNav setup parameters fields	PASSED	1.446 s
5	And User sending the keys in Dialog Content searchInput Ben Wick5789	PASSED	0.668 s
6	And Click on the element in Dialog searchButton	PASSED	0.123 s
7	Then No data message should be displayed	PASSED	0.558 s

Login

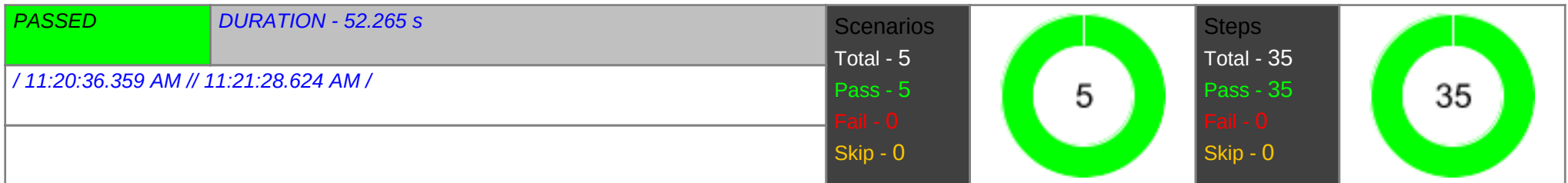
PASSED	<i>DURATION - 8.377 s</i>	Scenarios Total - 1 Pass - 1 Fail - 0 Skip - 0		Steps Total - 3 Pass - 3 Fail - 0 Skip - 0					
/ 11:20:27.954 AM // 11:20:36.331 AM /									

Login

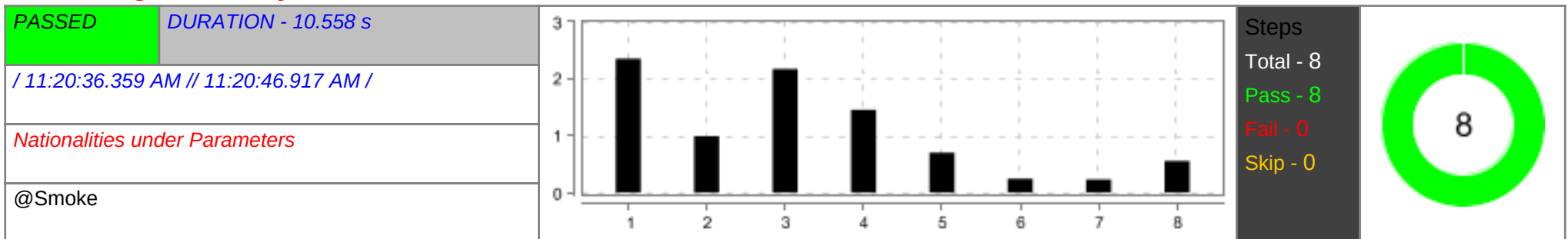


#	Step / Hook Details	Status	Duration
1	Given Navigate to Campus	PASSED	3.472 s
2	When Enter username and password and click login button	PASSED	1.060 s
3	Then User should login successfully	PASSED	2.161 s

Nationalities under Parameters



Adding Nationality



#	Step / Hook Details	Status	Duration
1	Given Navigate to Campus	PASSED	2.351 s
2	When Enter username and password and click login button	PASSED	0.990 s

#	Step / Hook Details	Status	Duration
3	Then User should login successfully	PASSED	2.168 s
4	And Click on the element in LeftNav	PASSED	1.452 s
	<div>setup</div> <div>parameters</div> <div>nationalities</div>		
5	And Click on the element in Dialog	PASSED	0.699 s
	<div>addButton</div>		
6	And User sending the keys in Dialog Content	PASSED	0.242 s
	<div>nameInput</div> John Wick5789		
7	And Click on the element in Dialog	PASSED	0.229 s
	<div>saveButton</div>		
8	Then Success message should be displayed	PASSED	0.554 s

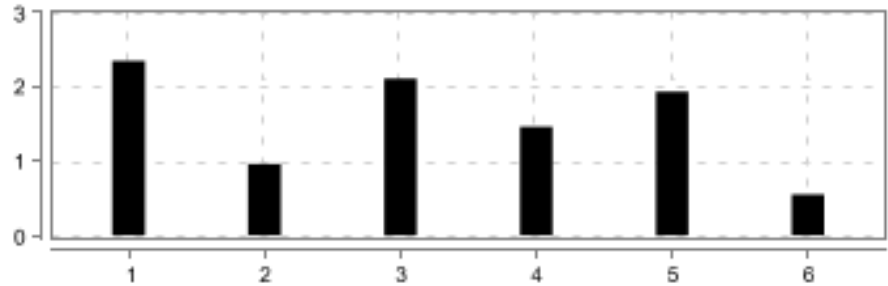

Adding Already Exist Nationality

PASSED		DURATION - 10.218 s			<div>Steps</div> <div>Total - 8</div> <div>Pass - 8</div> <div>Fail - 0</div> <div>Skip - 0</div>	
/ 11:20:46.926 AM // 11:20:57.144 AM /						
Nationalities under Parameters						

#	Step / Hook Details	Status	Duration
1	Given Navigate to Campus	PASSED	2.248 s
2	When Enter username and password and click login button	PASSED	0.956 s
3	Then User should login successfully	PASSED	1.969 s
4	And Click on the element in LeftNav	PASSED	1.596 s
	<div>setup</div> <div>parameters</div> <div>nationalities</div>		
5	And Click on the element in Dialog	PASSED	0.688 s

#	Step / Hook Details	Status	Duration
	addButton		
6	And User sending the keys in Dialog Content nameInput John Wick5789	PASSED	0.272 s
7	And Click on the element in Dialog saveButton	PASSED	0.181 s
8	Then Already Exist message should be displayed	PASSED	0.621 s

Editing Nationality

PASSED	DURATION - 11.136 s		Steps Total - 6 Pass - 6 Fail - 0 Skip - 0	
/ 11:20:57.157 AM // 11:21:08.293 AM /				
Nationalities under Parameters				
@Smoke				

#	Step / Hook Details	Status	Duration
1	Given Navigate to Campus	PASSED	2.346 s
2	When Enter username and password and click login button	PASSED	0.960 s
3	Then User should login successfully	PASSED	2.105 s
4	And Click on the element in LeftNav setup parameters nationalities	PASSED	1.461 s
5	And User edit item on Dialog Content John Wick5789 Ben Wick5789	PASSED	1.931 s
6	Then Success message should be displayed	PASSED	0.549 s

Deleting Nationality

PASSED	DURATION - 10.734 s		Steps Total - 6 Pass - 6 Fail - 0 Skip - 0	
/ 11:21:08.305 AM // 11:21:19.039 AM /				
Nationalities under Parameters				
@Smoke				

#	Step / Hook Details	Status	Duration
1	Given Navigate to Campus	PASSED	2.373 s
2	When Enter username and password and click login button	PASSED	0.983 s
3	Then User should login successfully	PASSED	2.101 s
4	And Click on the element in LeftNav	PASSED	1.433 s
	<div> <div>setup</div> <div>parameters</div> <div>nationalities</div> </div>		
5	And User delete item from Dialog Content		
	Ben Wick5789	PASSED	1.602 s
6	Then Success message should be displayed	PASSED	0.550 s


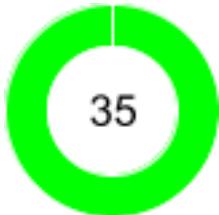
Accessing Deleting Nationality

PASSED	DURATION - 9.579 s		Steps Total - 7 Pass - 7 Fail - 0 Skip - 0	
/ 11:21:19.045 AM // 11:21:28.624 AM /				
Nationalities under Parameters				

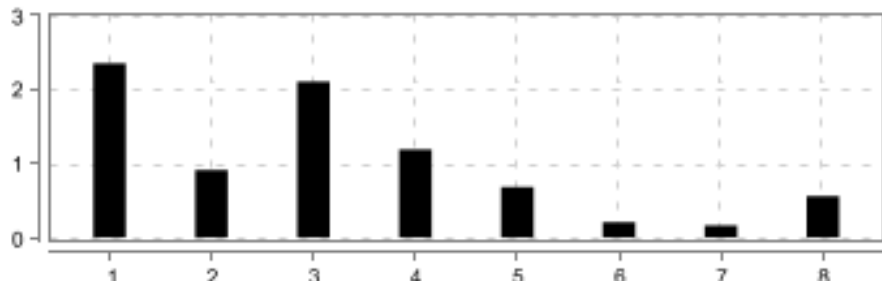

#	Step / Hook Details	Status	Duration
1	Given Navigate to Campus	PASSED	2.253 s
2	When Enter username and password and click login button	PASSED	0.983 s
3	Then User should login successfully	PASSED	2.151 s

#	Step / Hook Details	Status	Duration
4	And Click on the element in LeftNav <div> <div>setup</div> <div>parameters</div> <div>nationalities</div> </div>	PASSED	1.160 s
5	And User sending the keys in Dialog Content <div> <div>searchInput</div> <div>Ben Wick5789</div> </div>	PASSED	0.677 s
6	And Click on the element in Dialog <div> <div>searchButton</div> </div>	PASSED	0.110 s
7	Then No data message should be displayed	PASSED	0.544 s

Position Categories under Human Resources

PASSED	DURATION - 50.977 s	Scenarios Total - 5 Pass - 5 Fail - 0 Skip - 0		Steps Total - 35 Pass - 35 Fail - 0 Skip - 0	
/ 11:21:28.648 AM // 11:22:19.625 AM /					

Adding Position Categories

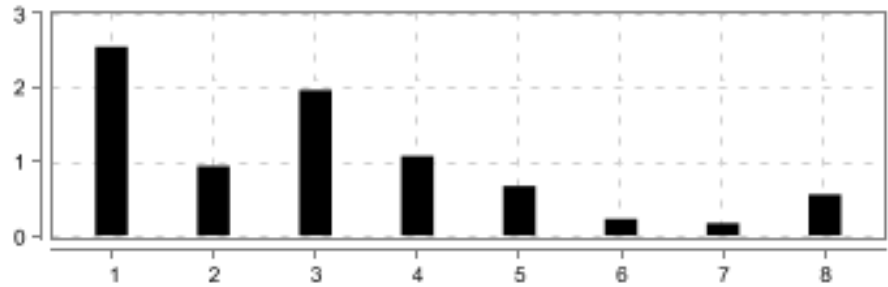
PASSED		DURATION - 9.901 s			Steps Total - 8 Pass - 8 Fail - 0 Skip - 0	
/ 11:21:28.648 AM // 11:21:38.549 AM /						
Position Categories under Human Resources						

#	Step / Hook Details	Status	Duration
1	Given Navigate to Campus	PASSED	2.348 s
2	When Enter username and password and click login button	PASSED	0.910 s
3	Then User should login successfully	PASSED	2.101 s
4	And Click on the element in LeftNav	PASSED	1.186 s


#	Step / Hook Details	Status	Duration
	<div>humanResources</div> <div>setupHR</div> <div>positionCat</div>		
5	And Click on the element in Dialog	PASSED	0.683 s
	<div>addButton</div>		
6	And User sending the keys in Dialog Content	PASSED	0.209 s
	<div>nameInput</div> John Wick5789		
7	And Click on the element in Dialog	PASSED	0.163 s
	<div>saveButton</div>		
8	Then Success message should be displayed	PASSED	0.558 s

Adding Already Exist Position Categories

PASSED		DURATION - 9.857 s	
/ 11:21:38.569 AM // 11:21:48.426 AM /			
Position Categories under Human Resources			

			
1	2	3	4
5	6	7	8

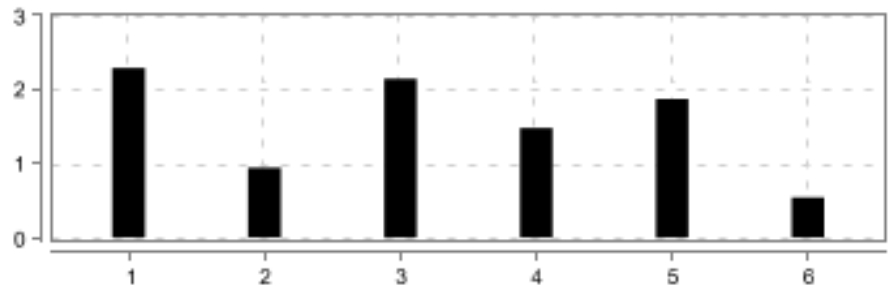

Steps	
Total - 8	
Pass - 8	
Fail - 0	
Skip - 0	

	
---	--

#	Step / Hook Details	Status	Duration
1	Given Navigate to Campus	PASSED	2.547 s
2	When Enter username and password and click login button	PASSED	0.937 s
3	Then User should login successfully	PASSED	1.963 s
4	And Click on the element in LeftNav	PASSED	1.072 s
	<div>humanResources</div> <div>setupHR</div> <div>positionCat</div>		
5	And Click on the element in Dialog	PASSED	0.667 s
	<div>addButton</div>		
6	And User sending the keys in Dialog Content	PASSED	0.223 s

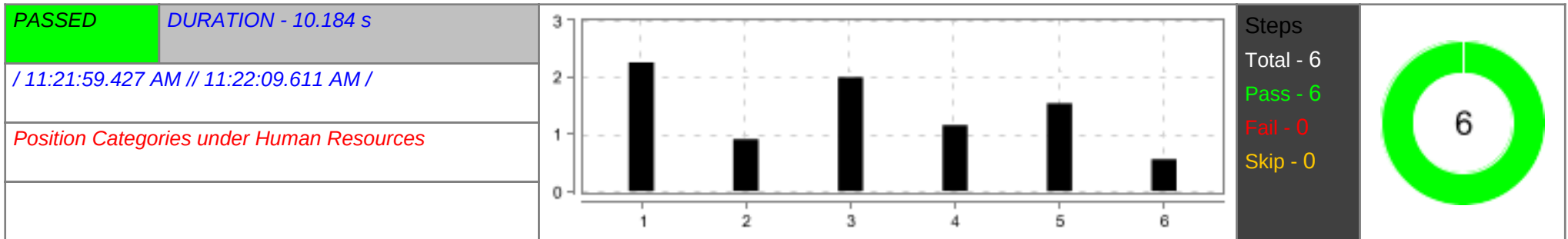
#	Step / Hook Details	Status	Duration
	nameInput John Wick5789		
7	And Click on the element in Dialog saveButton	PASSED	0.168 s
8	Then Already Exist message should be displayed	PASSED	0.555 s

Editing Position Categories

PASSED	DURATION - 10.982 s		Steps Total - 6 Pass - 6 Fail - 0 Skip - 0	
/ 11:21:48.431 AM // 11:21:59.413 AM /				
Position Categories under Human Resources				

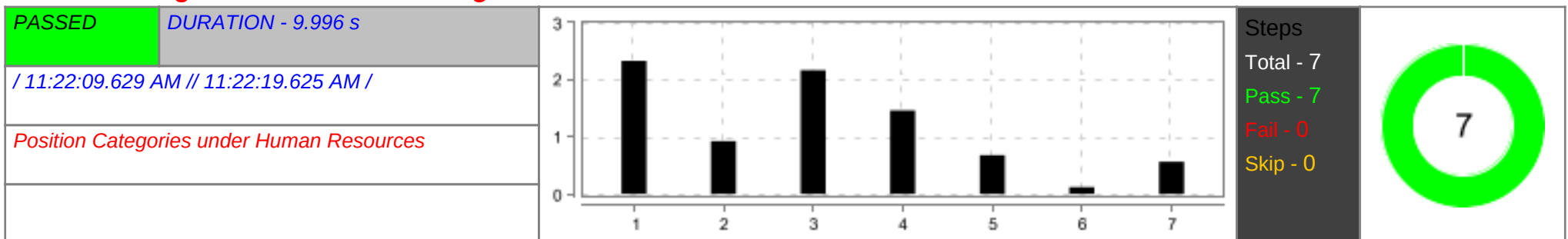
#	Step / Hook Details	Status	Duration
1	Given Navigate to Campus	PASSED	2.287 s
2	When Enter username and password and click login button	PASSED	0.943 s
3	Then User should login successfully	PASSED	2.140 s
4	And Click on the element in LeftNav humanResources setupHR positionCat	PASSED	1.480 s
5	And User edit item on Dialog Content John Wick5789 Ben Wick5789	PASSED	1.868 s
6	Then Success message should be displayed	PASSED	0.543 s

Deleting Position Categories



#	Step / Hook Details	Status	Duration
1	Given Navigate to Campus	PASSED	2.258 s
2	When Enter username and password and click login button	PASSED	0.911 s
3	Then User should login successfully	PASSED	1.998 s
4	And Click on the element in LeftNav	PASSED	1.156 s
	humanResources		
	setupHR		
	positionCat		
5	And User delete item from Dialog Content	PASSED	1.541 s
	Ben Wick5789		
6	Then Success message should be displayed	PASSED	0.559 s


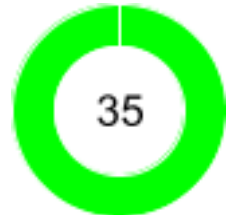
Accessing Deleted Position Categories



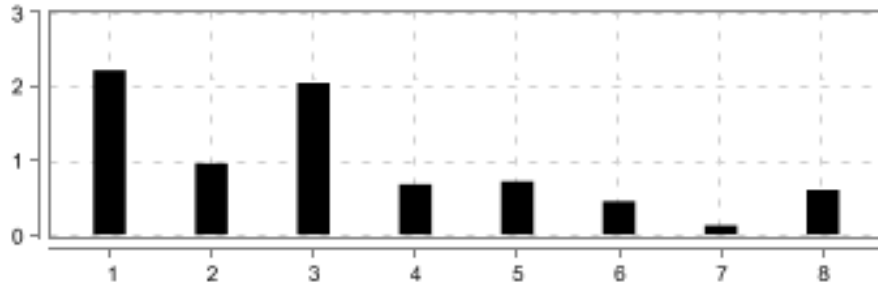

#	Step / Hook Details	Status	Duration
1	Given Navigate to Campus	PASSED	2.327 s
2	When Enter username and password and click login button	PASSED	0.924 s
3	Then User should login successfully	PASSED	2.166 s

#	Step / Hook Details	Status	Duration
4	And Click on the element in LeftNav humanResources setupHR positionCat	PASSED	1.462 s
5	And User sending the keys in Dialog Content searchInput Ben Wick5789	PASSED	0.677 s
6	And Click on the element in Dialog searchButton	PASSED	0.118 s
7	Then No data message should be displayed	PASSED	0.562 s

Positions under Human Resources

PASSED	DURATION - 49.980 s	Scenarios Total - 5 Pass - 5 Fail - 0 Skip - 0		Steps Total - 35 Pass - 35 Fail - 0 Skip - 0	
/ 11:22:19.650 AM // 11:23:09.630 AM /					

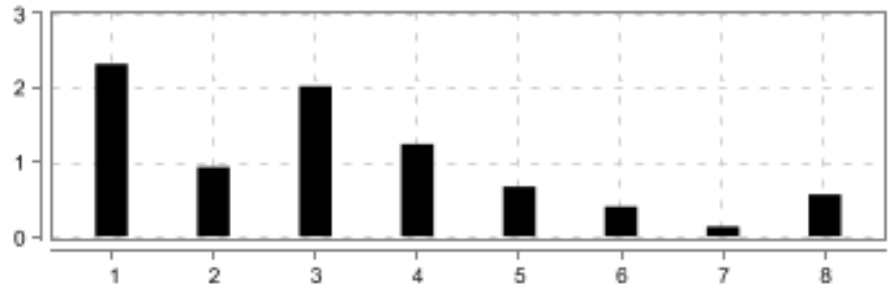

Add Position

PASSED	DURATION - 9.523 s		Steps Total - 8 Pass - 8 Fail - 0 Skip - 0	
/ 11:22:19.651 AM // 11:22:29.174 AM /				
Positions under Human Resources				

#	Step / Hook Details	Status	Duration
1	Given Navigate to Campus	PASSED	2.216 s
2	When Enter username and password and click login button	PASSED	0.960 s
3	Then User should login successfully	PASSED	2.045 s
4	And Click on the element in LeftNav	PASSED	0.678 s

#	Step / Hook Details	Status	Duration
	<div>humanResources</div> <div>setupHR</div> <div>positions</div>		
5	And Click on the element in Dialog	PASSED	0.716 s
	<div>addButton</div>		
6	And User sending the keys in Dialog Content	PASSED	0.448 s
	<div>nameInput John Wick5789</div> <div>shortName JW</div>		
7	And Click on the element in Dialog	PASSED	0.125 s
	<div>saveButton</div>		
8	Then Success message should be displayed	PASSED	0.603 s

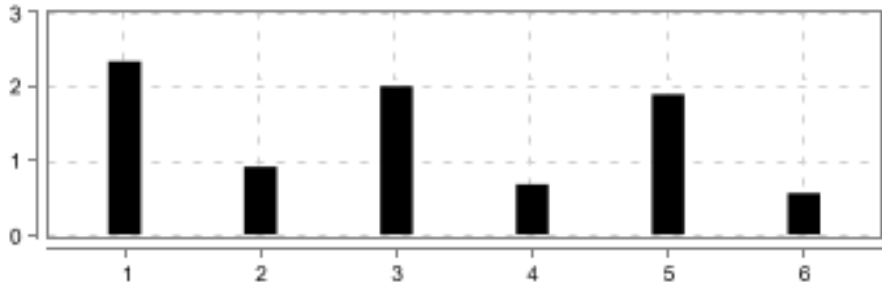

Add Already exist Position

PASSED		DURATION - 9.970 s			Steps Total - 8 Pass - 8 Fail - 0 Skip - 0			
/ 11:22:29.179 AM // 11:22:39.149 AM /								
Positions under Human Resources								

#	Step / Hook Details	Status	Duration
1	Given Navigate to Campus	PASSED	2.316 s
2	When Enter username and password and click login button	PASSED	0.933 s
3	Then User should login successfully	PASSED	2.021 s
4	And Click on the element in LeftNav	PASSED	1.240 s
	<div>humanResources</div> <div>setupHR</div> <div>positions</div>		
5	And Click on the element in Dialog	PASSED	0.669 s
	<div>addButton</div>		

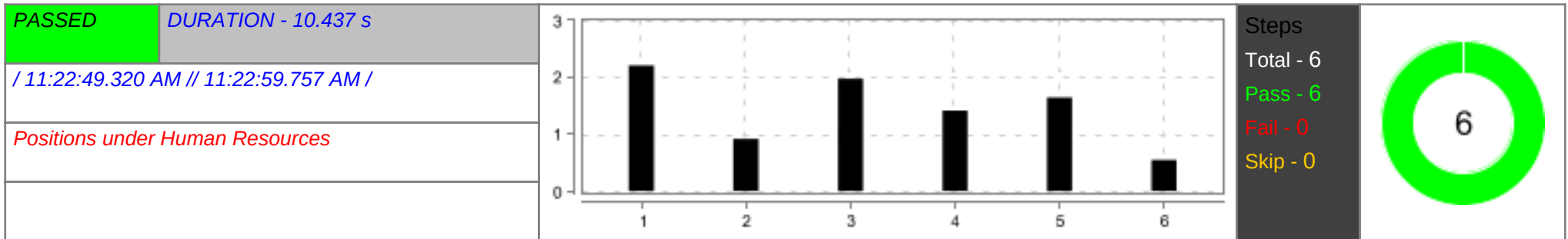
#	Step / Hook Details	Status	Duration
6	And User sending the keys in Dialog Content	PASSED	0.401 s
	<div><div>nameInput</div><div>John Wick5789</div></div>		
	<div><div>shortName</div><div>JW</div></div>		
7	And Click on the element in Dialog	PASSED	0.132 s
	<div><div>saveButton</div></div>		
8	Then Already Exist message should be displayed	PASSED	0.562 s

Position Edit

PASSED	DURATION - 10.155 s		Steps Total - 6 Pass - 6 Fail - 0 Skip - 0	
/ 11:22:39.158 AM // 11:22:49.313 AM /				
Positions under Human Resources				

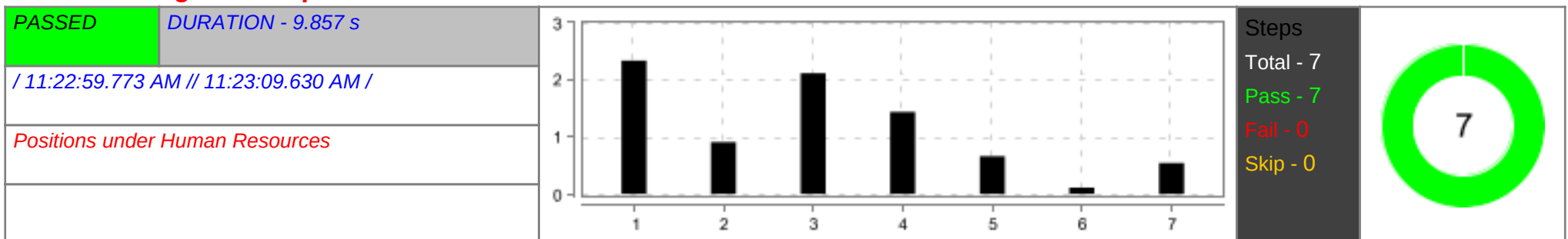
#	Step / Hook Details	Status	Duration
1	Given Navigate to Campus	PASSED	2.334 s
2	When Enter username and password and click login button	PASSED	0.915 s
3	Then User should login successfully	PASSED	2.000 s
4	And Click on the element in LeftNav	PASSED	0.677 s
	humanResources		
	setupHR		
	positions		
5	And User edit item on Dialog Content	PASSED	1.893 s
	John Wick5789		
	Ben Wick5789		
6	Then Success message should be displayed	PASSED	0.558 s

Delete position



#	Step / Hook Details	Status	Duration
1	Given Navigate to Campus	PASSED	2.202 s
2	When Enter username and password and click login button	PASSED	0.914 s
3	Then User should login successfully	PASSED	1.970 s
4	And Click on the element in LeftNav	PASSED	1.411 s
	humanResources		
	setupHR		
	positions		
5	And User delete item from Dialog Content	PASSED	1.640 s
	Ben Wick5789		
6	Then Success message should be displayed	PASSED	0.547 s


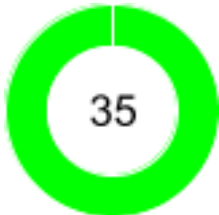
Accessing Deleted position



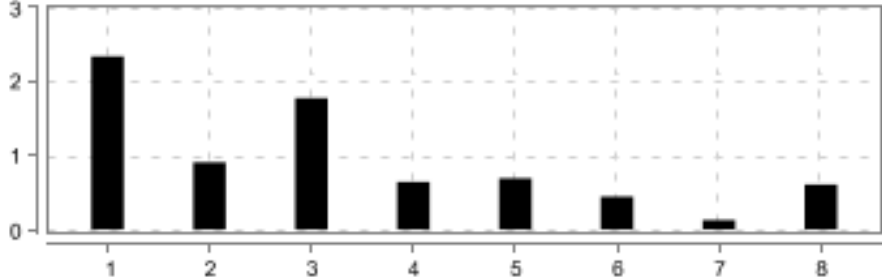

#	Step / Hook Details	Status	Duration
1	Given Navigate to Campus	PASSED	2.331 s
2	When Enter username and password and click login button	PASSED	0.905 s
3	Then User should login successfully	PASSED	2.110 s

#	Step / Hook Details	Status	Duration
4	And Click on the element in LeftNav humanResources setupHR positions	PASSED	1.434 s
5	And User sending the keys in Dialog Content searchInput Ben Wick5789	PASSED	0.661 s
6	And Click on the element in Dialog searchButton	PASSED	0.111 s
7	Then No data message should be displayed	PASSED	0.543 s

Subject Categories Functionality

PASSED	DURATION - 48.642 s	Scenarios Total - 5 Pass - 5 Fail - 0 Skip - 0		Steps Total - 35 Pass - 35 Fail - 0 Skip - 0	
/ 11:23:09.647 AM // 11:23:58.289 AM /					

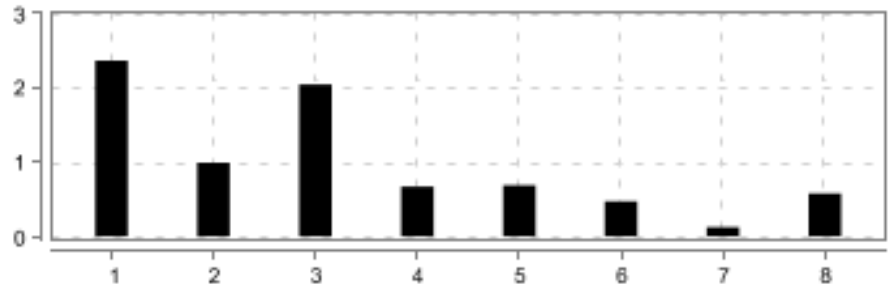

Add Subject Categories

PASSED	DURATION - 9.258 s		Steps Total - 8 Pass - 8 Fail - 0 Skip - 0	
/ 11:23:09.647 AM // 11:23:18.905 AM /				
Subject Categories Functionality				

#	Step / Hook Details	Status	Duration
1	Given Navigate to Campus	PASSED	2.336 s
2	When Enter username and password and click login button	PASSED	0.907 s
3	Then User should login successfully	PASSED	1.774 s
4	And Click on the element in LeftNav	PASSED	0.642 s

#	Step / Hook Details	Status	Duration
	<div>education</div> <div>setupInSubjectCat</div> <div>subjectCategories</div>		
5	And Click on the element in Dialog	PASSED	0.689 s
	<div>addButton</div>		
6	And User sending the keys in Dialog Content	PASSED	0.446 s
	<div>nameInput John Wick5789</div> <div>codeInput 123465</div>		
7	And Click on the element in Dialog	PASSED	0.126 s
	<div>saveButton</div>		
8	Then Success message should be displayed	PASSED	0.605 s

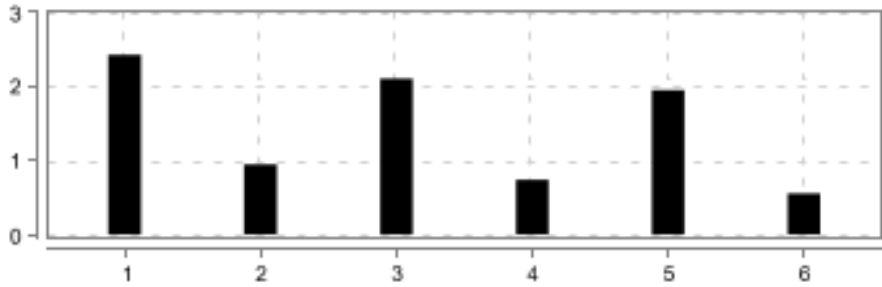

Add Already Exist Subject Categories

PASSED		DURATION - 9.653 s			<div>Steps</div> <div>Total - 8</div> <div>Pass - 8</div> <div>Fail - 0</div> <div>Skip - 0</div>	
/ 11:23:18.921 AM // 11:23:28.574 AM /						
Subject Categories Functionality						

#	Step / Hook Details	Status	Duration
1	Given Navigate to Campus	PASSED	2.360 s
2	When Enter username and password and click login button	PASSED	0.989 s
3	Then User should login successfully	PASSED	2.040 s
4	And Click on the element in LeftNav	PASSED	0.667 s
	<div>education</div> <div>setupInSubjectCat</div> <div>subjectCategories</div>		
5	And Click on the element in Dialog	PASSED	0.688 s
	<div>addButton</div>		

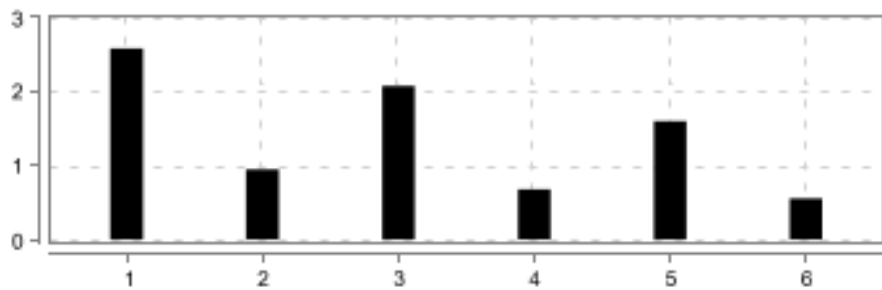

#	Step / Hook Details	Status	Duration				
6	And User sending the keys in Dialog Content	PASSED	0.472 s				
	<table><tr><td>nameInput</td><td>John Wick5789</td></tr><tr><td>codeInput</td><td>123465</td></tr></table>			nameInput	John Wick5789	codeInput	123465
	nameInput			John Wick5789			
codeInput	123465						
7	And Click on the element in Dialog	PASSED	0.124 s				
	<table><tr><td>saveButton</td></tr></table>			saveButton			
saveButton							
8	Then Already Exist message should be displayed	PASSED	0.576 s				

Edit Subject Categories

PASSED	DURATION - 10.544 s	 <p>Steps Total - 6 Pass - 6 Fail - 0 Skip - 0</p> 
/ 11:23:28.589 AM // 11:23:39.133 AM /		
Subject Categories Functionality		

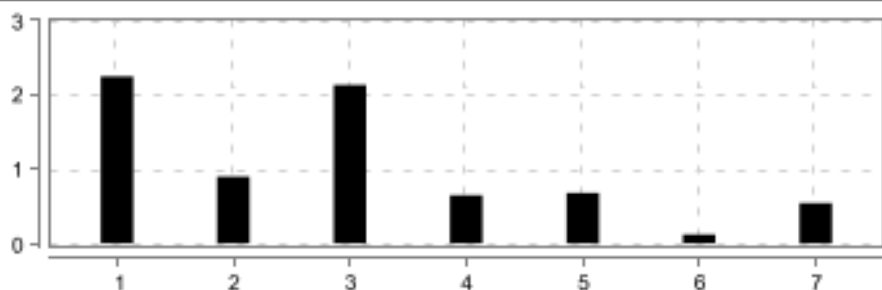

#	Step / Hook Details	Status	Duration
1	Given Navigate to Campus	PASSED	2.423 s
2	When Enter username and password and click login button	PASSED	0.944 s
3	Then User should login successfully	PASSED	2.104 s
4	And Click on the element in LeftNav	PASSED	0.739 s
	education		
	setupInSubjectCat		
	subjectCategories		
5	And User edit item on Dialog Content	PASSED	1.948 s
	John Wick5789		
	Ben Wick5789		
6	Then Success message should be displayed	PASSED	0.555 s

Delete Subject Categories

<div>PASSED</div>	<div>DURATION - 10.141 s</div>	<div></div>	<div>Steps</div> <div>Total - 6</div> <div>Pass - 6</div> <div>Fail - 0</div> <div>Skip - 0</div>	<div></div>
<div>/ 11:23:39.148 AM // 11:23:49.289 AM /</div>				
<div>Subject Categories Functionality</div>				

#	Step / Hook Details	Status	Duration
1	Given Navigate to Campus	PASSED	2.576 s
2	When Enter username and password and click login button	PASSED	0.947 s
3	Then User should login successfully	PASSED	2.072 s
4	And Click on the element in LeftNav <div>education</div> <div>setupInSubjectCat</div> <div>subjectCategories</div>	PASSED	0.678 s
5	And User delete item from Dialog Content <div>Ben Wick5789</div>	PASSED	1.598 s
6	Then Success message should be displayed	PASSED	0.556 s

Accessing Deleted Subject Categories

PASSED		DURATION - 8.984 s			Steps Total - 7 Pass - 7 Fail - 0 Skip - 0	
/ 11:23:49.305 AM // 11:23:58.289 AM /						
Subject Categories Functionality						

#	Step / Hook Details	Status	Duration
1	Given Navigate to Campus	PASSED	2.244 s
2	When Enter username and password and click login button	PASSED	0.897 s
3	Then User should login successfully	PASSED	2.131 s

#	Step / Hook Details	Status	Duration
4	And Click on the element in LeftNav	PASSED	0.648 s
	education		
	setUpInSubjectCat		
	subjectCategories		
5	And User sending the keys in Dialog Content	PASSED	0.679 s
	searchInput Ben Wick5789		
6	And Click on the element in Dialog	PASSED	0.121 s
	searchButton		
7	Then No data message should be displayed	PASSED	0.543 s