


Esquis'sons!

beta V2



//WINDOWS

1. PREREQUISITIES



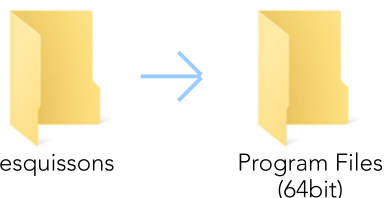
Download and Instructions :

www.rhino3d.com

www.grasshopper3d.com

www.food4rhino.com/app/ghpython


2. PROGRAM FILES



Copy the «esquissons» folder to
«Program Files»

⚠ 64 bit only !

3. OSC.PY



OSC.py

Rhino Python Lib

Copy OSC.py to

C:/Program Files/Rhinoceros 5 (64-bit)/
Plug-ins/IronPython/Lib

4. USER OBJECTS



esquissons_UO

Grasshopper
User objects

Copy the content of the folder « esquissons_UO »
into your user objects directory :

- Open Grasshopper and choose
 - > File
 - > Special Folders
 - > User Objects

⚠ ESQUIS'SONS IS STILL IN A BETA VERSION: ⚠

- You can only use sounds in .wav
- You can not use files whose NAMES or PATH contain spaces (" ") and accents ("é", "ù", etc.)