

# Customer Behavior Project Analysis Dashboard

59.76

Average Purchase Amount

3.75

Average Review rating

4K

Number of Customers

Shipping Type

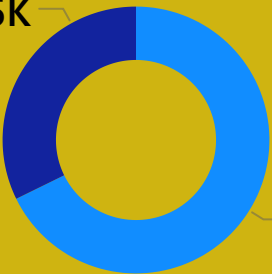
- ☐ 2-Day Shipping
- ☐ Express
- ☐ Free Shipping
- ☐ Next Day Air
- ☐ Standard

Gender

- ☐ Female
- ☐ Male

Sum of Purchase Amount by Gender

Female 75K



Male 158K

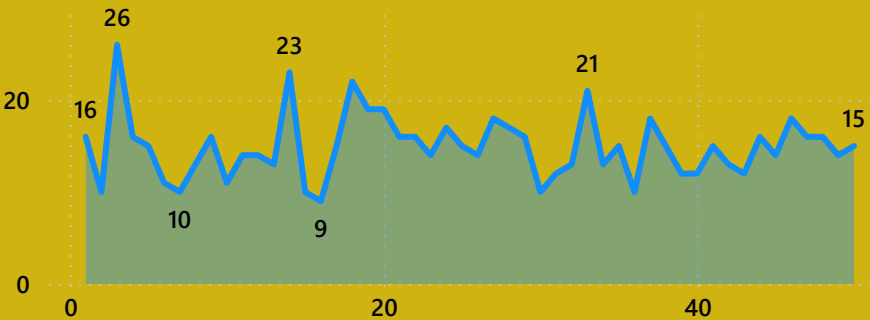
Gender

- ☒ Male
- ☐ Female

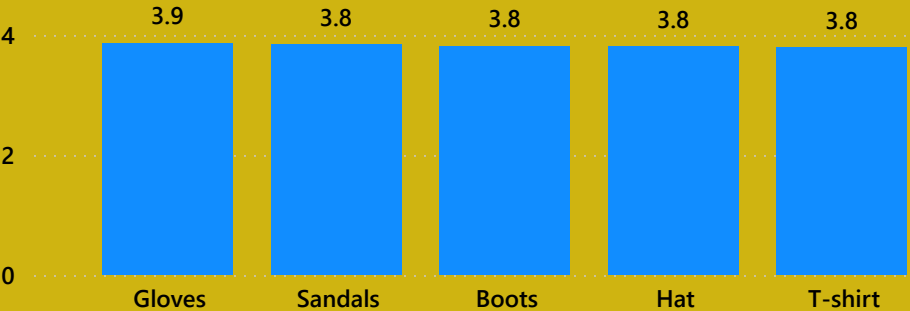
Customer ID Sum of Purchase Amount

43	100
96	100
194	100
205	100
244	100
249	100
456	100
519	100
Total	3600


Count of Customer ID by Previous Purchases



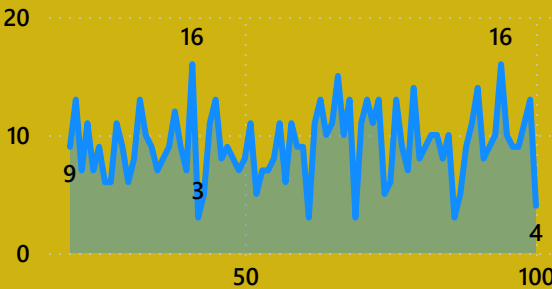
Average Review rating by Item Purchased



Average Purchase Amount by Shipping Type



Number of Customers by Purchase Amount



# Customer Behavior Project Analysis Dashboard

Subscription Status

☐ No

☐ Yes

Category

☐ Accessories

☐ Clothing

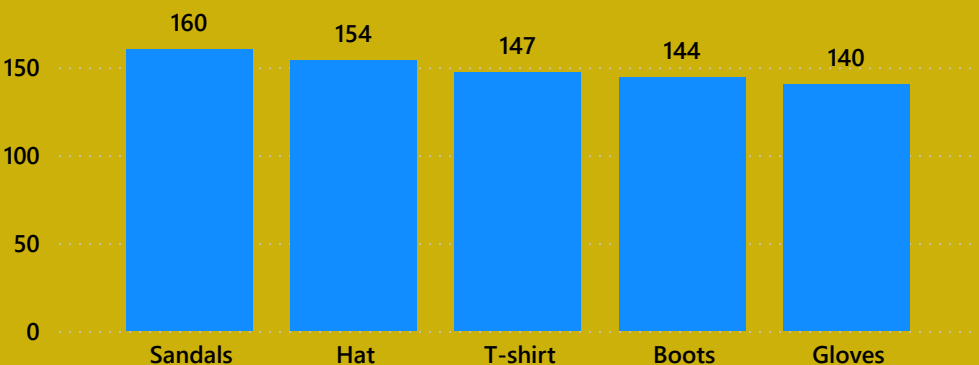
☐ Footwear

☐ Outerwear

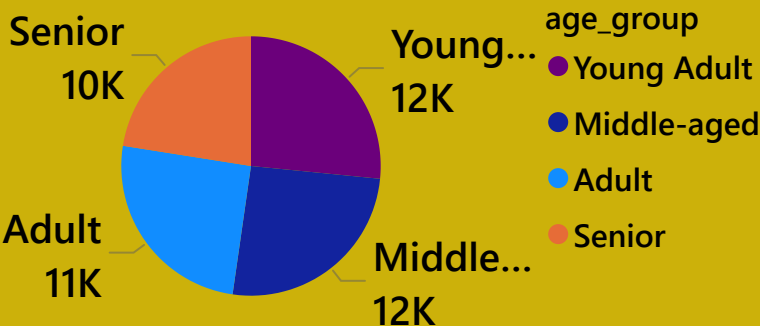
Customer ID    Average Purchase Amount

616	100.00
1209	100.00
1301	100.00
1848	100.00
458	99.00
571	99.00
905	99.00
1235	99.00
1248	99.00
Total	60.83


Count of Discount Applied by Item Purchased



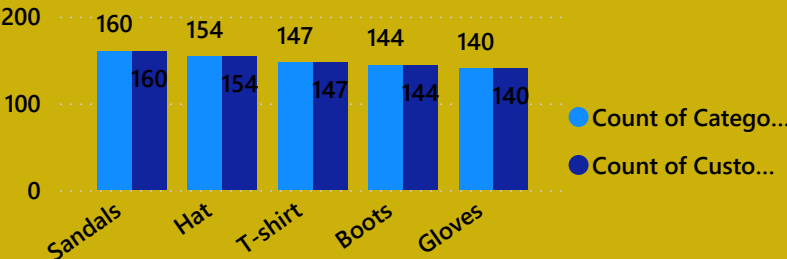
Sum of Purchased Amount by Age Group




Number of Customers by Subscription Status



Count of Category and Count of Customer ID by Item Purchased



Sum of Purchased Frequency by Item Purchased



Sum of Customer ID by Subscription Status

