

Filters

Age Group

18-25 x

26-35 x

36-45 x

46+ x

Gender

Male x

Female x

Other x



Survey Data Visualization Dashboard

अपनी Survey CSV फाइल अपलोड करें



Drag and drop file here
Limit 200MB per file • CSV

Browse files



survey_sample.csv 233.0B



CSV फाइल अपलोड हो गई!



Filtered Data

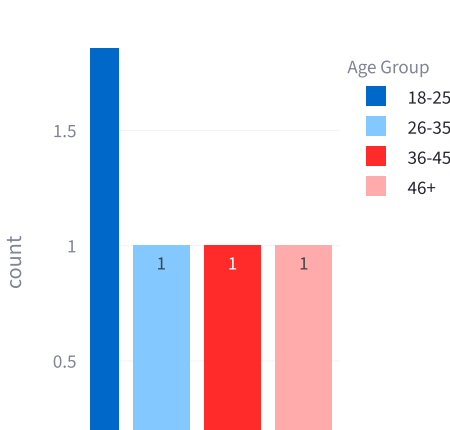
	Age Group	Gender	Satisfaction	Rating	Preferred Platform
0	18-25	Male	Satisfied	4	Website
1	26-35	Female	Very Satisfied	5	Mobile App
2	36-45	Male	Neutral	3	In-Store
3	46+	Female	Dissatisfied	2	Website
4	18-25	Other	Satisfied	4	Mobile App



Download Filtered Data

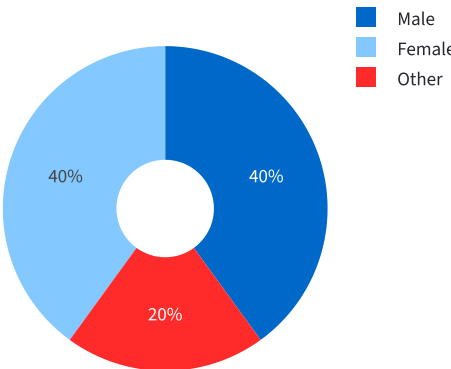
Age Group Distribution

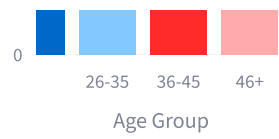
Age Group Count



Gender Distribution

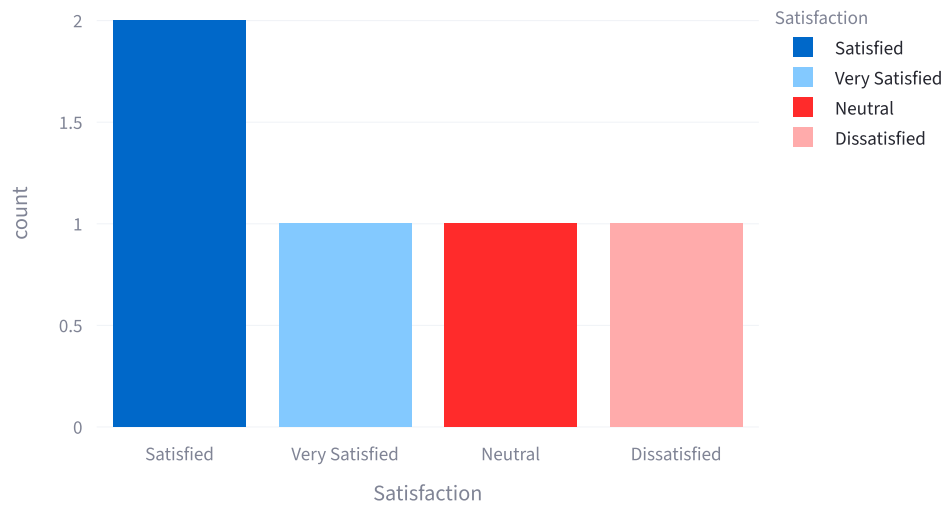
Gender Share





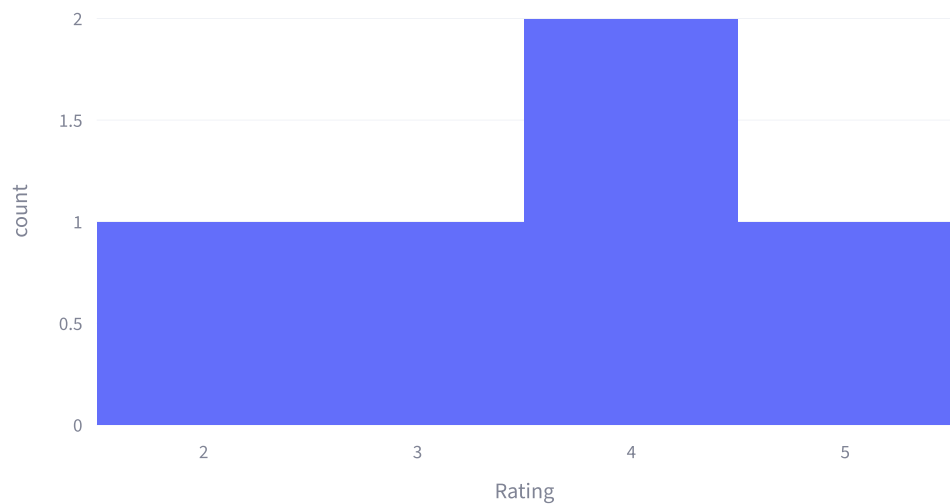
Customer Satisfaction Levels

Satisfaction Breakdown



Rating Distribution

Rating Frequency



✔ Dashboard Ready! Filters का इस्तेमाल करके डेटा Explore करें।