



56.06%

CAGR 2021_2027

8bn

Total Revenue 2027

34bn

Total Revenue

Segment

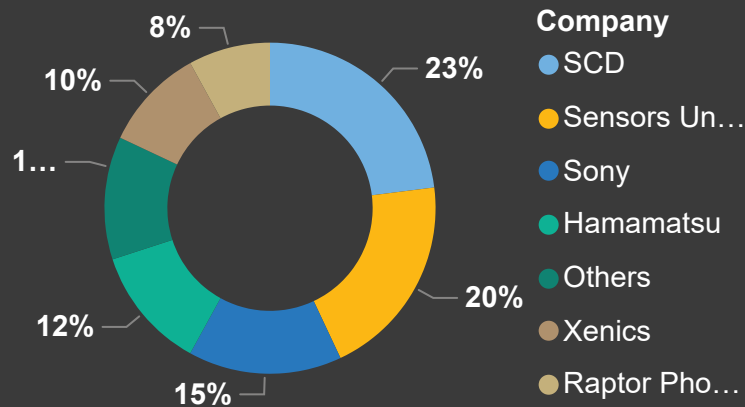
3D Sensing Modules

Area Cameras

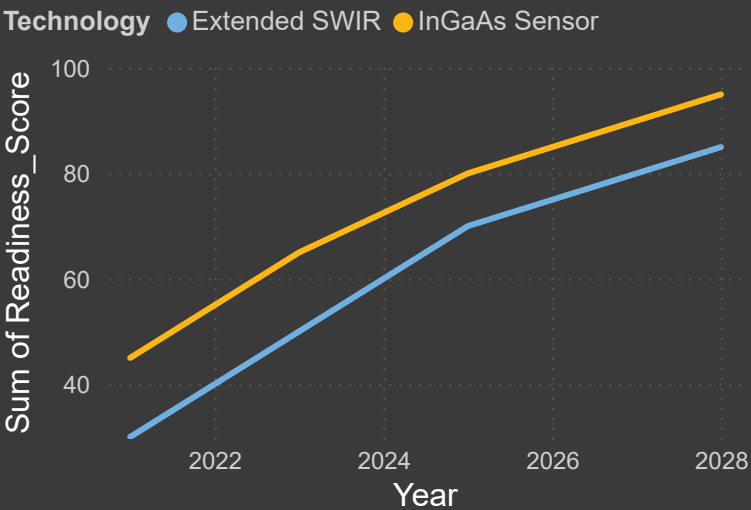
Area Imagers

Line Detectors

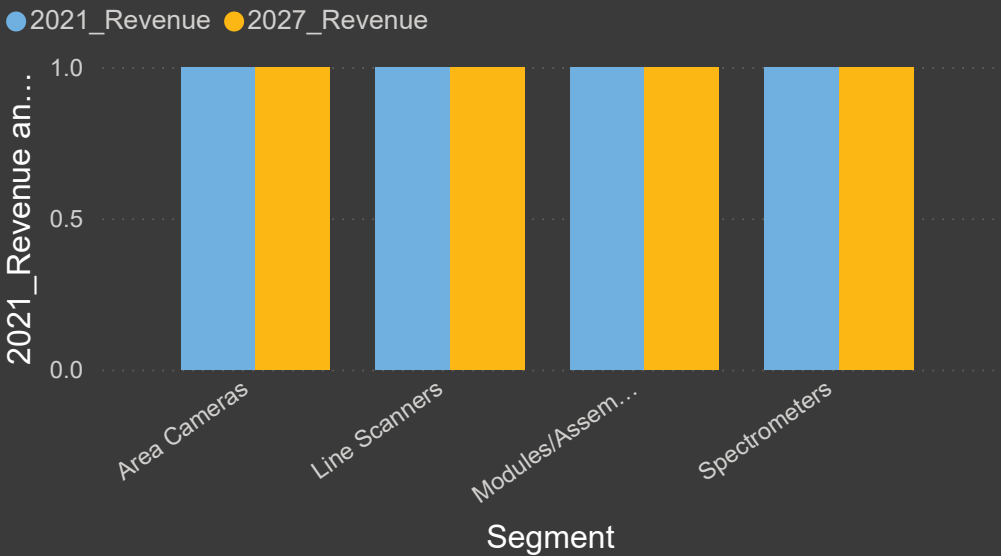
Market Share by Company (2021)



Technology Readiness Progress (2021–2028)



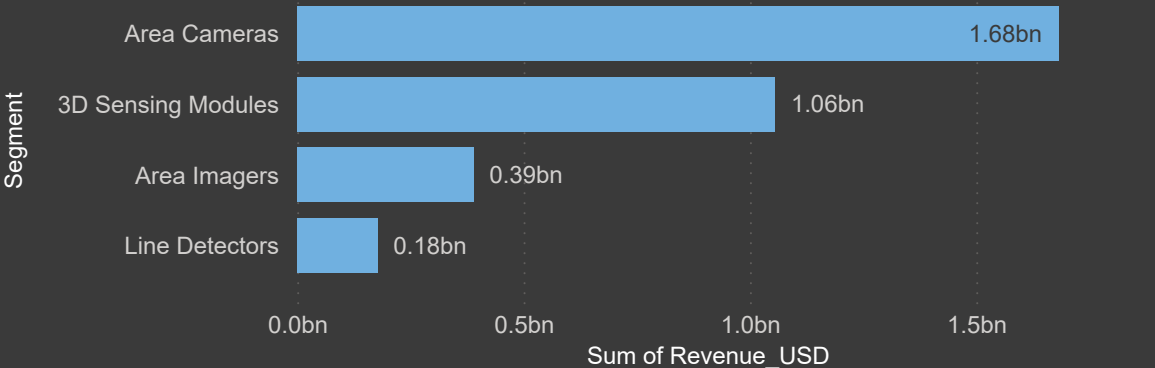
Market Segment Revenue Growth (2021 vs 2027)



Investments & Mergers Timeline (2021–2023)

Company	Sum of Year	Event_Type	Sum of Amount_USD
Emberion	2022	Investment	6000000
Sony	2023	Partnership	
SWIR Vision Systems	2022	Partnership	
Teledyne	2021	Acquisition	8000000000
Trieye	2021	Investment	74000000
Total	10109		8080000000

Revenue by Segment – 2025



56.06%

CAGR 2021_2027

\$34.25bn

Total Revenue

\$12.5bn

Projected Revenue 2028

Segment

3D Sensing Modules

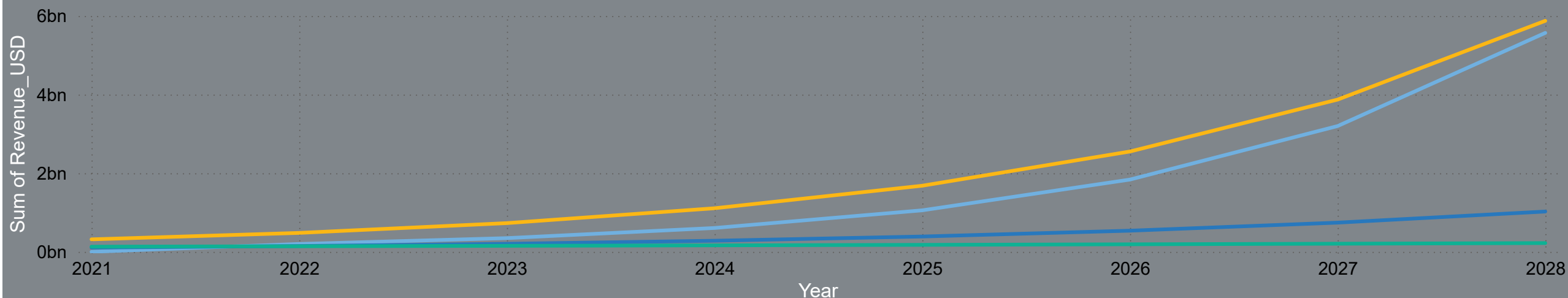
Area Cameras

Area Imagers

Line Detectors

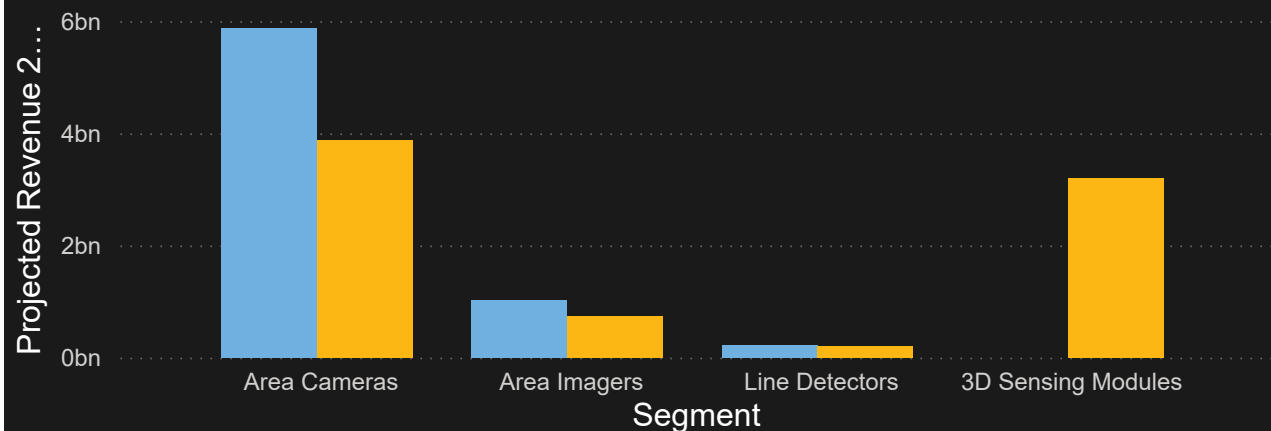
Revenue Forecast 2021–2028 by Segment

Segment ● 3D Sensing Modules ● Area Cameras ● Area Imagers ● Line Detectors



Projected Revenue 2028 and Total Revenue 2027 by Segment

● Projected Revenue 2028 ● Total Revenue 2027



Financial Progress (2021 – 2027)

- Total revenue increased > 6× from 2021 to 2027.
- Average annual growth (**CAGR ≈ 56 %**) outperforms industry average.
- Key contributor: Area Cameras (≈ 60 % share).
- Recent M&A activity indicates high investor confidence