

# HR ANALYTICS DASHBOARD

Department

Select all

Human Reso...

Research & ...

Sales

## Attrition by Gender

Male

Female

140

79

Count of Employee

1470

Attrition

237

Attrition Rate

16.1%

Avg Age

36.92

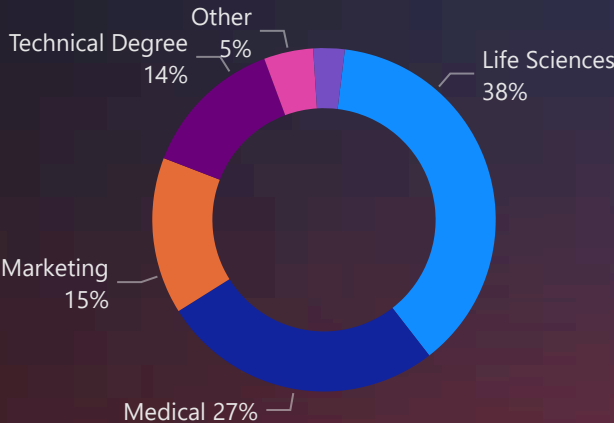
Avg Salary

6.50K

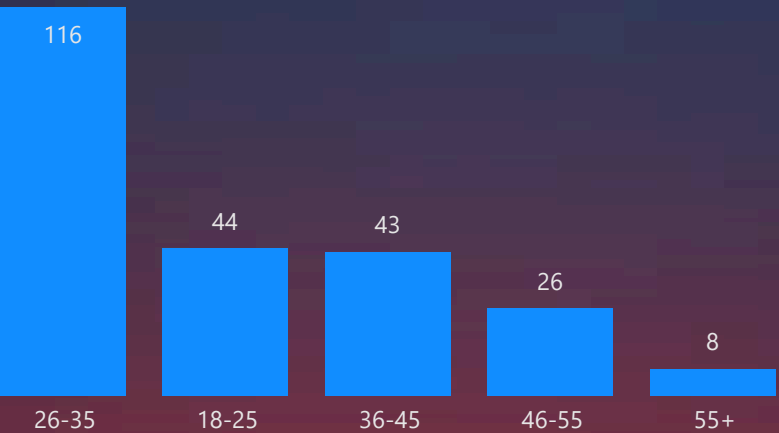
Avg Years

7.01

## Attrition by Education

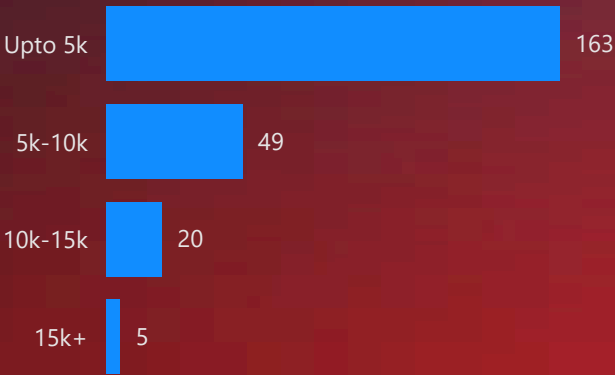


## Attrition by Age

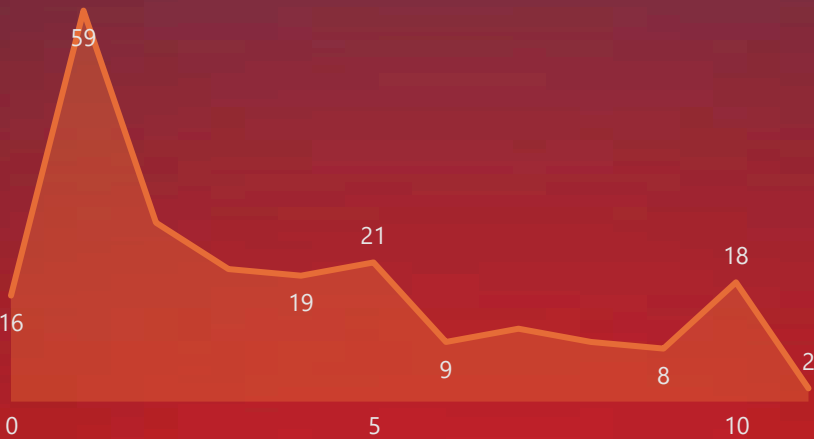


| JobRole                   | 1  | 2  | 3  | 4  | Total |
|---------------------------|----|----|----|----|-------|
| Healthcare Representative | 2  | 2  | 1  | 4  | 9     |
| Human Resources           | 5  | 2  | 3  | 2  | 12    |
| Laboratory Technician     | 20 | 8  | 21 | 13 | 62    |
| Manager                   | 1  | 2  | 1  | 1  | 5     |
| Manufacturing Director    | 2  | 2  | 4  | 2  | 10    |
| Research Director         | 0  | 1  | 1  | 0  | 2     |
| Research Scientist        | 13 | 10 | 15 | 9  | 47    |
| Sales Executive           | 16 | 9  | 18 | 14 | 57    |
| Sales Representative      | 7  | 10 | 9  | 7  | 33    |
| Total                     | 66 | 46 | 73 | 52 | 237   |

## Attrition by Salary



## Attrition by Years at Company



## Attrition by Job Role

