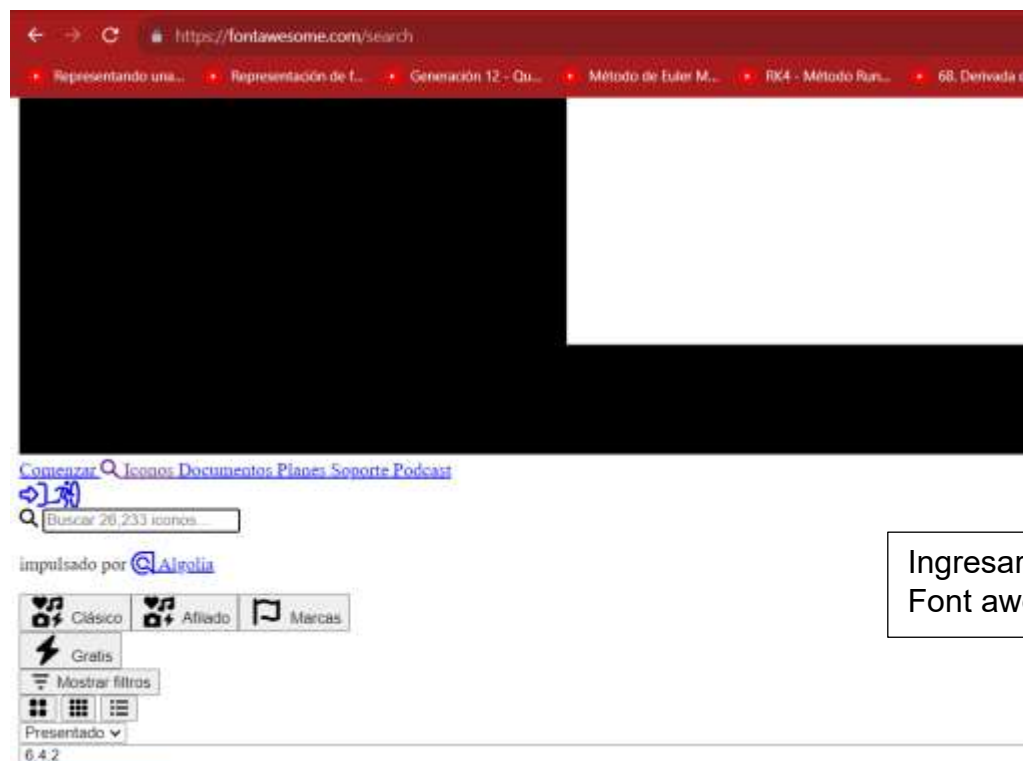
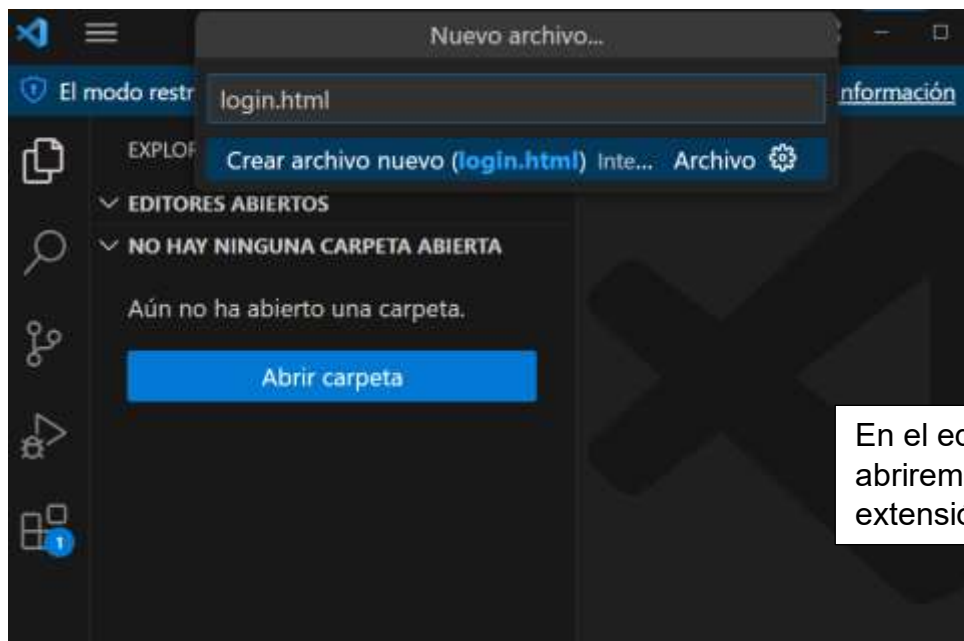
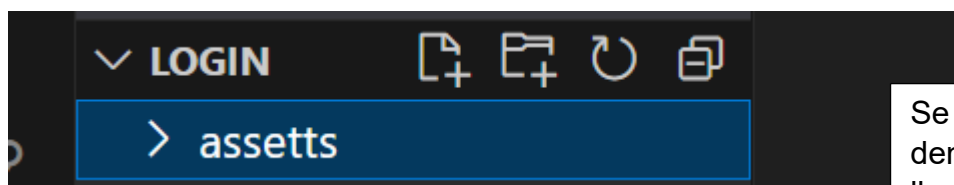


Guía Login con Bootstrap

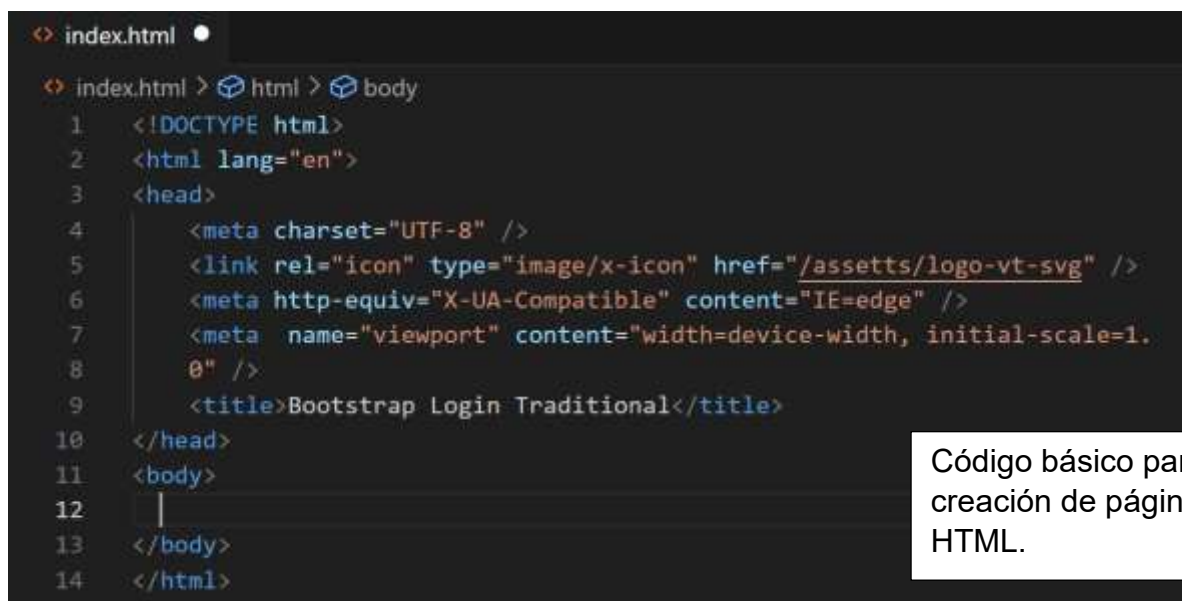




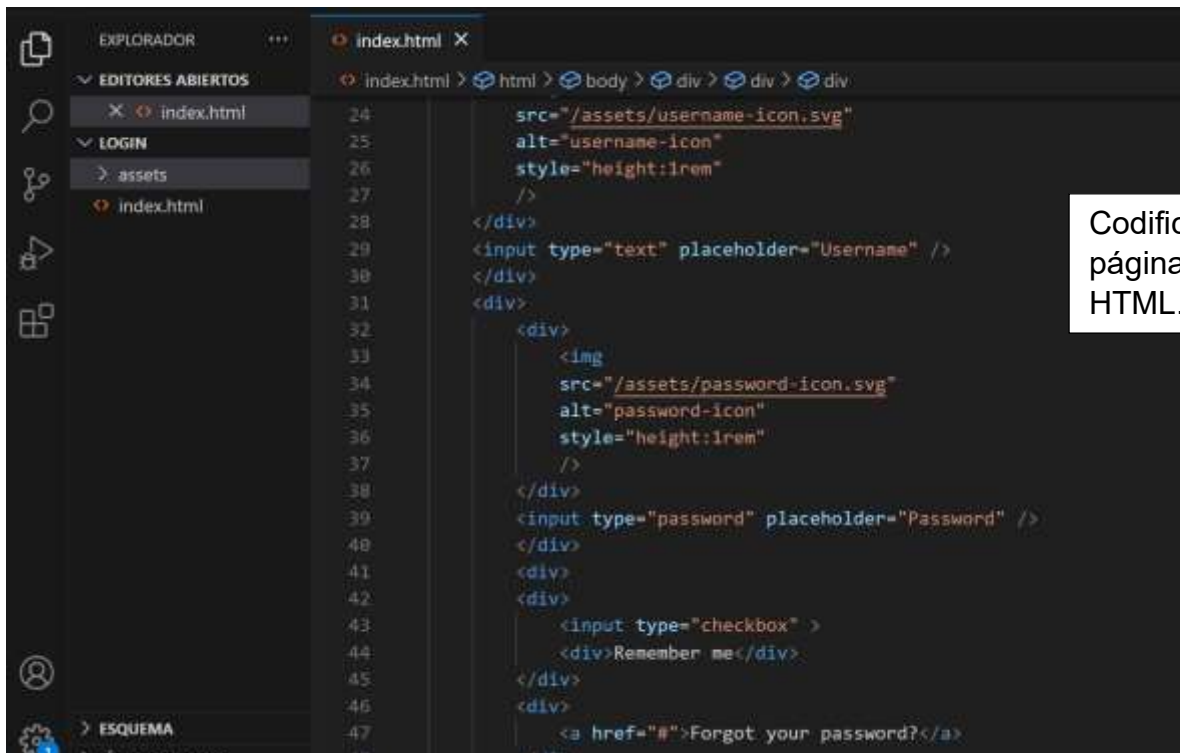
En el editor de texto, Visual, abriremos un archivo nuevo con extensión .html.



Se crea una carpeta dentro de LOGIN, llamada "assetts".



Código básico para una creación de página web con HTML.



The screenshot shows a code editor with a sidebar on the left containing 'EXPLORADOR', 'EDITORES ABIERTOS', and 'ESQUEMA'. The main editor displays the 'index.html' file with the following HTML code:

```
24      src="/assets/username-icon.svg"
25      alt="username-icon"
26      style="height:1rem"
27    />
28  </div>
29  <input type="text" placeholder="Username" />
30 </div>
31 <div>
32   <div>
33     
38   </div>
39   <input type="password" placeholder="Password" />
40 </div>
41 <div>
42   <div>
43     <input type="checkbox" />
44     <div>Remember me</div>
45   </div>
46 </div>
47   <a href="#">Forgot your password?</a>
48 </div>
```

Codificar la página web en HTML.



The screenshot shows a code editor with the following HTML code:

```
<!doctype html>
<html lang="en">
  <head>
    <!-- Required meta tags -->
    <meta charset="utf-8">
    <meta name="viewport" content="width=device-width, initial-scale=1, shrink-to-fit=no">

    <!-- Bootstrap CSS -->
    <link rel="stylesheet" href="https://cdn.jsdelivr.net/npm/bootstrap@4.0.0/dist/css/bootstrap.min.css" integrity="
  </head>
  <body>
    <h1>Hello, world!</h1>
```

Copiar el link de Bootstrap.



The screenshot shows a code editor with the following HTML code:

```
<meta name="viewport" content="width=device-width, initial-scale=1.0" />
<title>Bootstrap Login Traditional</title>
<link rel="stylesheet" href="https://cdn.jsdelivr.net/npm/bootstrap@4.0.0/dist/css/boots
/head>
body>
  <div>
```

Pegar en el código de HTML.

Algunas Clases de Bootstrap

```
<body class="bg-light d-flex justify-content-center align-items-center vh-100">
  <div class="bg-light p-5 rounded-5 text-secondary shadow" style="width:25rem">
    <div class="d-flex justify-content-center">
      
</div>
<div class="input-group mt-4">
  <div class="input-group-text bg-info">
    Login</div>
<div class="d-flex gap-1 justify-content-center mt-1">
  <div>Don not have an account?</div>
  <a href="#" class="text-decoration-none text-info fw-semibold">Register</a>
</div>
<div class="p-3">
  <div class="border-bottom text-center" style="height:0.9rem">
    <span class="bd-white px-3">or</span>
```

Página Web

