

Year, Quarter, Month, Day

Hotel

Country

All

All

All

\$29.12M

Revenue

\$104.47

ADR

367.78K

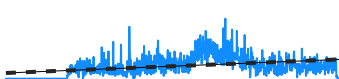
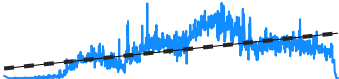
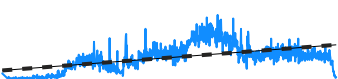
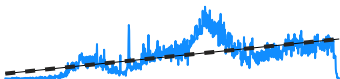
Total Nights

25.81%

Average of Discount

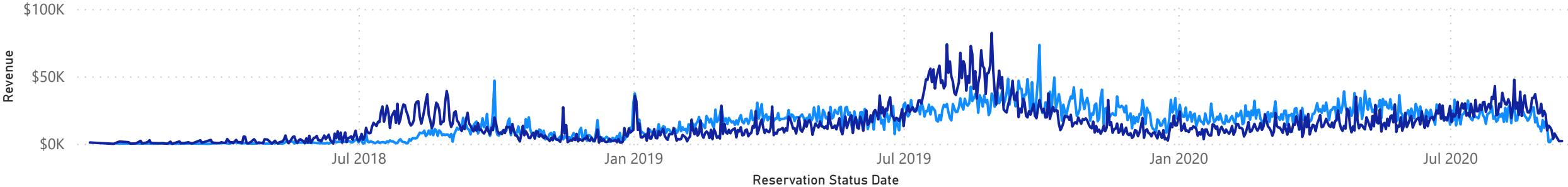
8.69K

Car Spaces



Revenue by Reservation Status Date and Hotel

Hotel City Hotel Resort Hotel



Sum of Revenue by Hotel

Year	Revenue	Required Car Parking Spaces	Parking Percentage
2019	\$15,497,129.45449973	5,161.00	2.50%
2020	\$9,896,131.054499906	2,248.00	2.05%
2018	\$3,725,019.548500041	1,283.00	2.49%
Total	\$29,118,280.05749968	8,692.00	2.36%

