

Unbillable hours recorded per month report

Month

☒ Select all

☒ January

☒ February

☒ March

☒ April

☒ May

☒ June

☒ July

☒ August

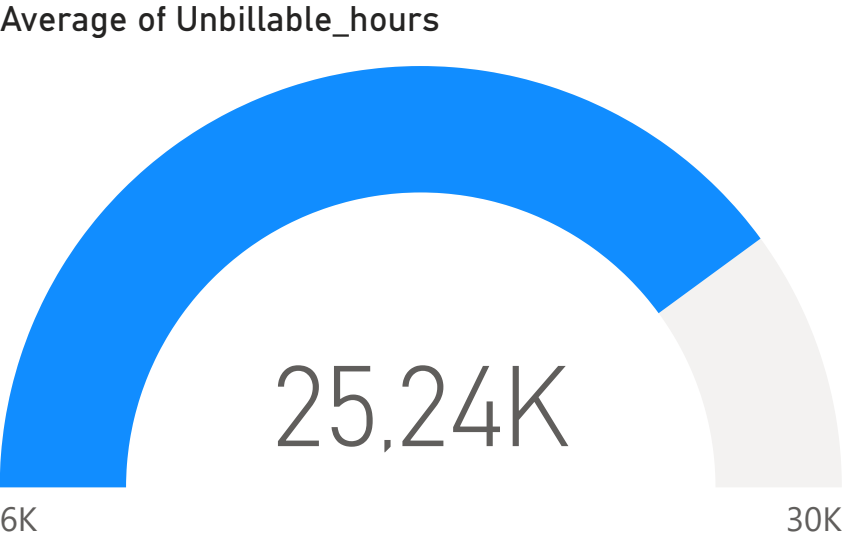
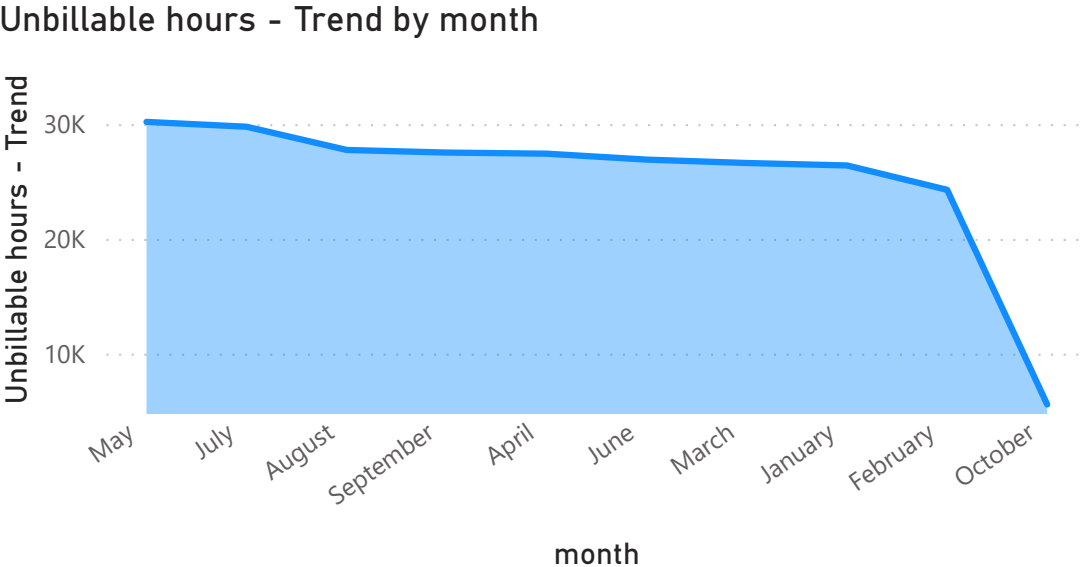
☒ September

☒ October

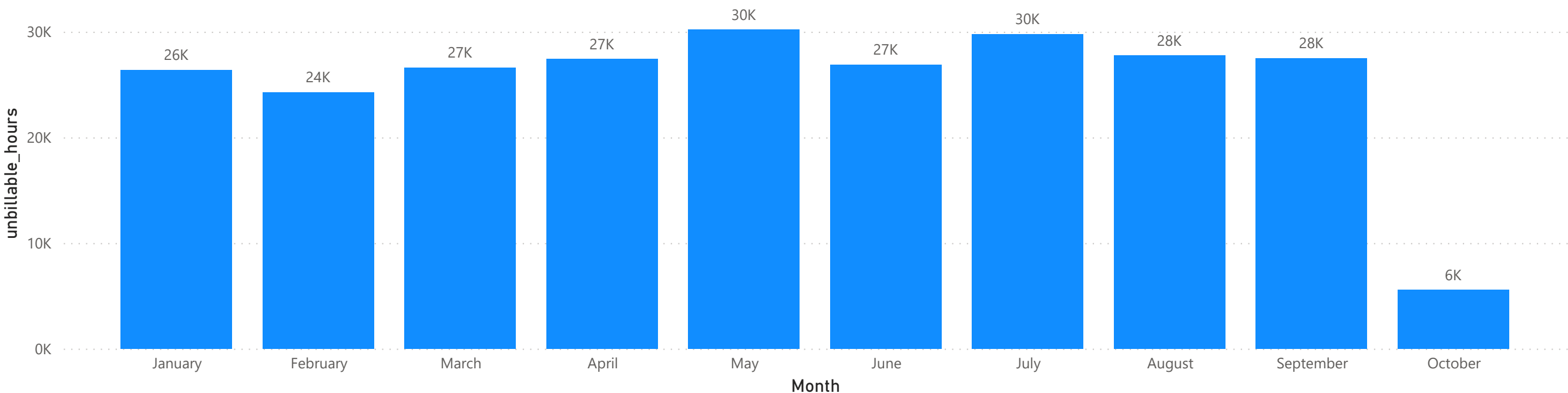
☒ November

☒ December

Month	unbillable_hours
October	5572
September	27520
August	27749
July	29772
June	26906
May	30193
April	27423
March	26611
February	24276
January	26398
Total	252420



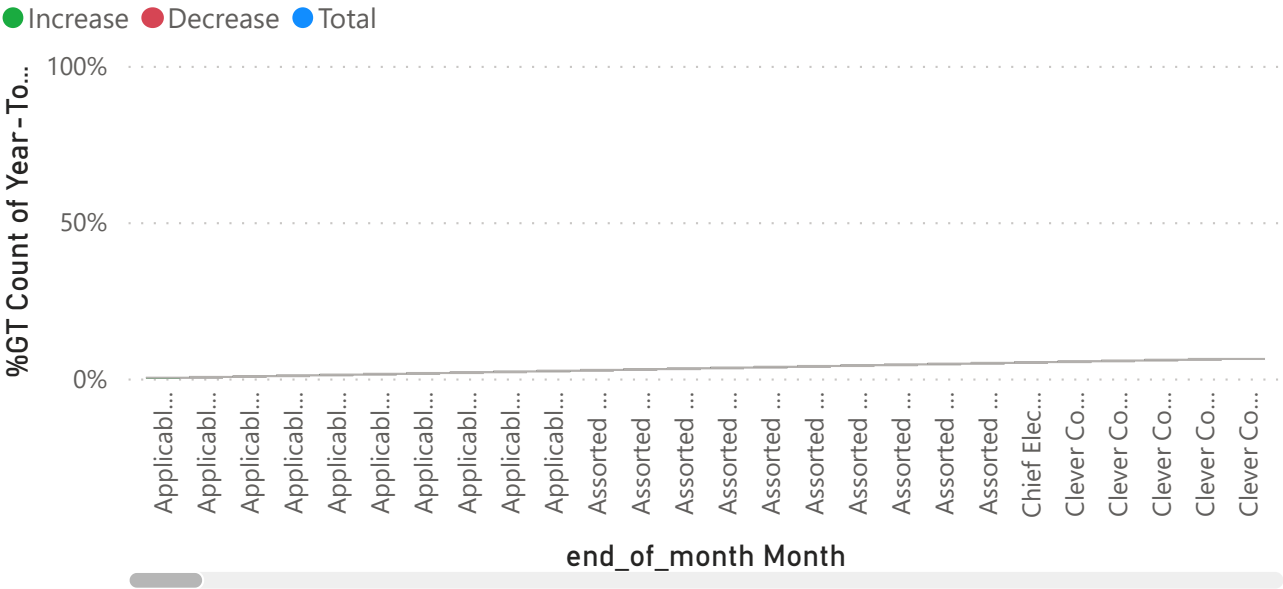
unbillable hours by Month



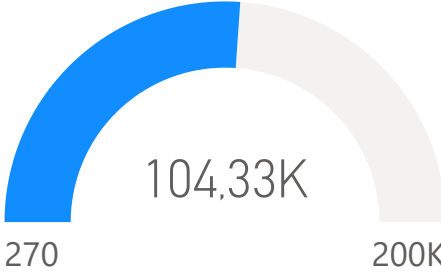
month	customer	Year-To-Date_hours
<input checked="" type="checkbox"/> Select all	<input checked="" type="checkbox"/> Wishful Wants	1171728
<input checked="" type="checkbox"/> April	October	199629
<input checked="" type="checkbox"/> August	September	194726
<input checked="" type="checkbox"/> February	August	172731
<input checked="" type="checkbox"/> January	July	153111
<input checked="" type="checkbox"/> July	June	129445
<input checked="" type="checkbox"/> June	May	108699
<input checked="" type="checkbox"/> March	April	86011
<input checked="" type="checkbox"/> May	March	64212
<input checked="" type="checkbox"/> October	February	41536
<input checked="" type="checkbox"/> September	January	21628
<input checked="" type="checkbox"/> Select all	<input checked="" type="checkbox"/> Wanted Warehouse	1170299
<input checked="" type="checkbox"/> Applicable As...	October	199620
<input checked="" type="checkbox"/> Assorted Assets	September	194628
<input checked="" type="checkbox"/> Chief Electroni...	August	172646
<input checked="" type="checkbox"/> Clever Counts	July	153037
<input checked="" type="checkbox"/> Cliff Productio...	June	129356
<input checked="" type="checkbox"/> Closet Of Choi...	May	108558
<input checked="" type="checkbox"/> Content Const...	April	85859
<input checked="" type="checkbox"/> Contribution ...	March	64001
<input checked="" type="checkbox"/> Count Your Bl...	February	41379
<input checked="" type="checkbox"/> Counted Mo...	January	21215
<input checked="" type="checkbox"/> Creative Cont...	<input checked="" type="checkbox"/> Trusted Assortment	1168655
<input checked="" type="checkbox"/> Crowways	October	199577
<input checked="" type="checkbox"/> Dream Collect...	September	194458
<input checked="" type="checkbox"/> Driftair	August	172529
<input checked="" type="checkbox"/> Et Cetera Solu...	July	152876
<input checked="" type="checkbox"/> Et Cetera Syst...	June	129200
<input checked="" type="checkbox"/> Etc.	May	108377
<input checked="" type="checkbox"/> Forge Ahead	April	85681
<input checked="" type="checkbox"/> Fortunetworks	March	63795
<input checked="" type="checkbox"/> Full Force	February	41170
<input checked="" type="checkbox"/> Handy Help	January	20992
<input checked="" type="checkbox"/> Icebergarts	<input checked="" type="checkbox"/> Trinkets And Toys	1154460
<input checked="" type="checkbox"/> Knick Knacks	October	199263
	Total	41730458

Year-To-Date recorded billable hours per customer for each month report

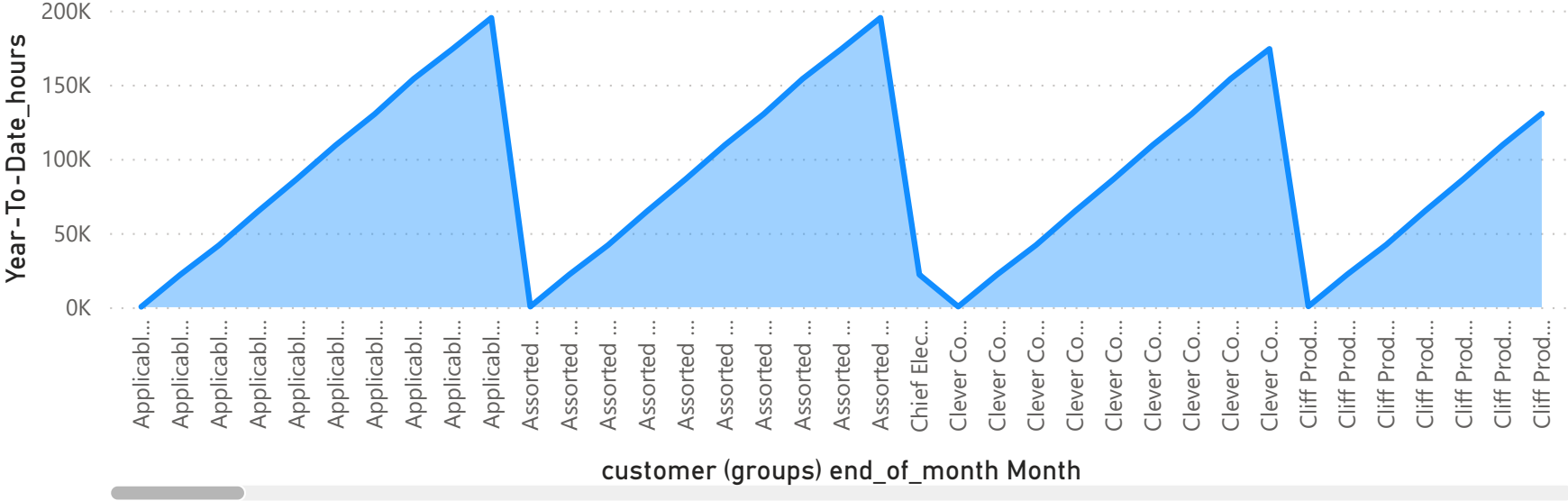
%GT Count of Year-To-Date_hours by customers and Months



Average of Year-To-Date_hours



Year-To-Date hours by customers and Months



Percentage of billable recorded hours over total recorded hours for each month for teams “Wise Kingfishers” and “Big Beasts” report

teams

Big Beasts

Wise Kingfish...

Month

Select all

April

August

February

January

July

June

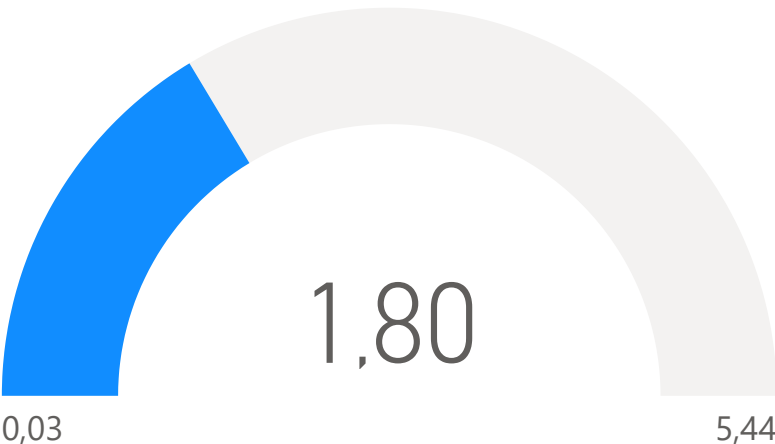
March

May

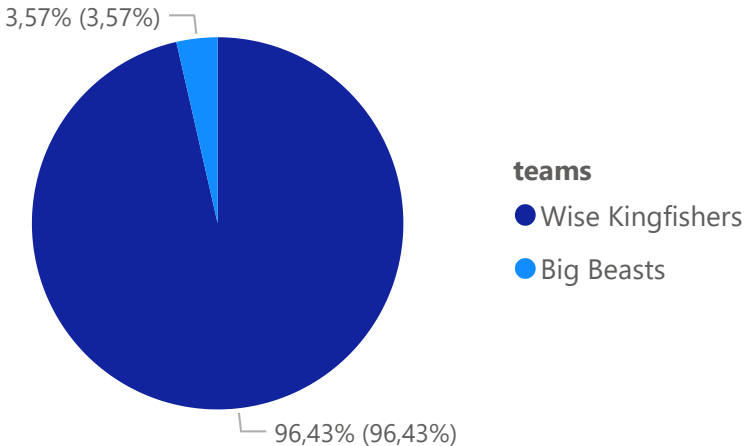
October

September

Average of percentage of billable recorded hours



Percentage of billable recorded hours by teams



Percentage of billable recorded hours by Months and teams

