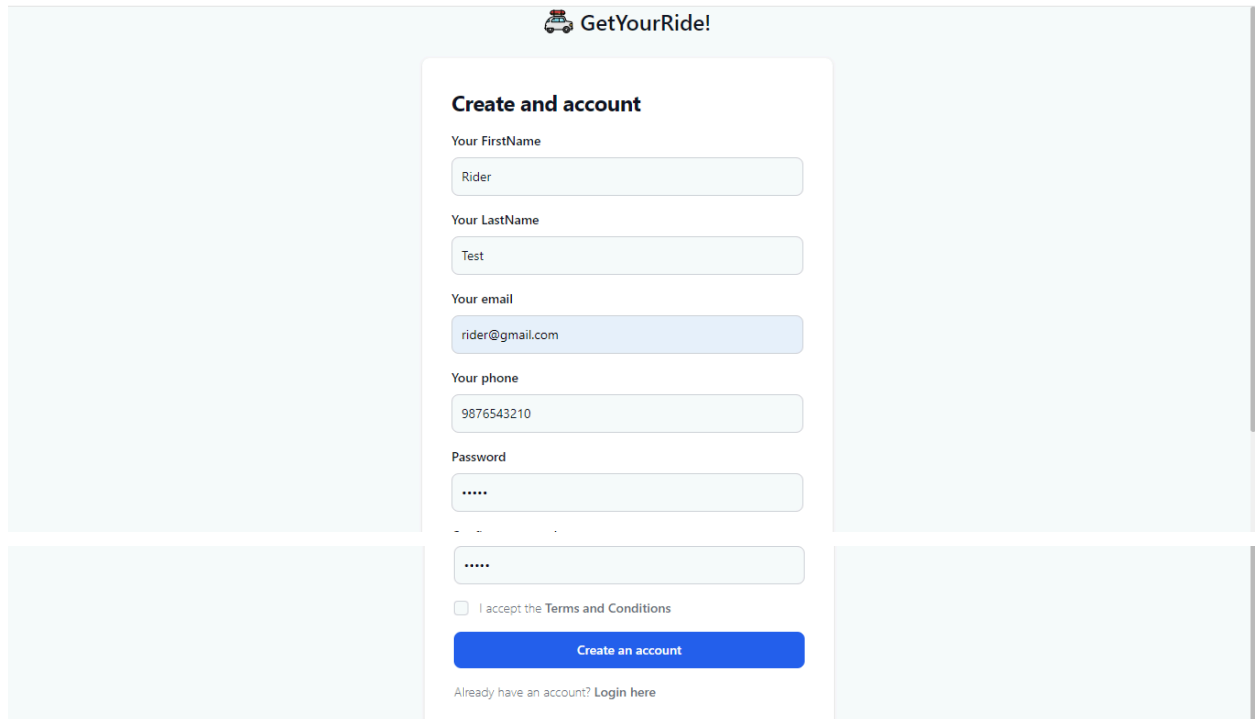


Got to this route to create account

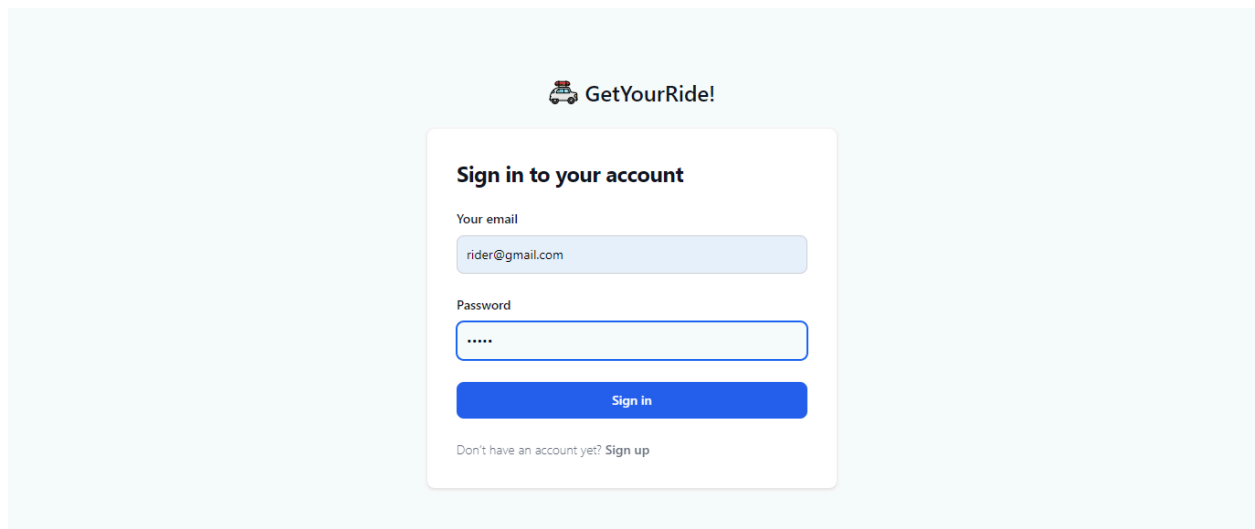
- By clicking on create you can create new account just like below
- /signup



The screenshot shows a web form titled "Create and account" for "GetYourRide!". The form is centered on a light blue background. It contains several input fields: "Your FirstName" (with "Rider" entered), "Your LastName" (with "Test" entered), "Your email" (with "rider@gmail.com" entered), "Your phone" (with "9876543210" entered), and "Password" (with "*****" entered). Below the password field is a checkbox labeled "I accept the Terms and Conditions". At the bottom of the form is a blue button labeled "Create an account" and a link "Already have an account? Login here".

Go to this route to login


- Here we login with rider account and we also create one more account for ride provider
- /login





The screenshot shows a web form titled "Sign in to your account" for "GetYourRide!". The form is centered on a light blue background. It contains two input fields: "Your email" (with "rider@gmail.com" entered) and "Password" (with "*****" entered). Below the password field is a blue button labeled "Sign in". At the bottom of the form is a link "Don't have an account yet? Sign up".

Home Page for users



- You can search source and destination



 GetYourRide

Home Rides Ride Requests Shared Rides Contact Us


 0 

Get a ride
Find and request ridesharing.


 Search Pickup Location 

 Search Dropoff Location 

Search




Ready to explore? Begin your journey by searching for routes!





Got to ride tab to add your ride

- For user who provide ride

 GetYourRide


Home **Rides** Ride Requests Shared Rides Contact Us

 0 

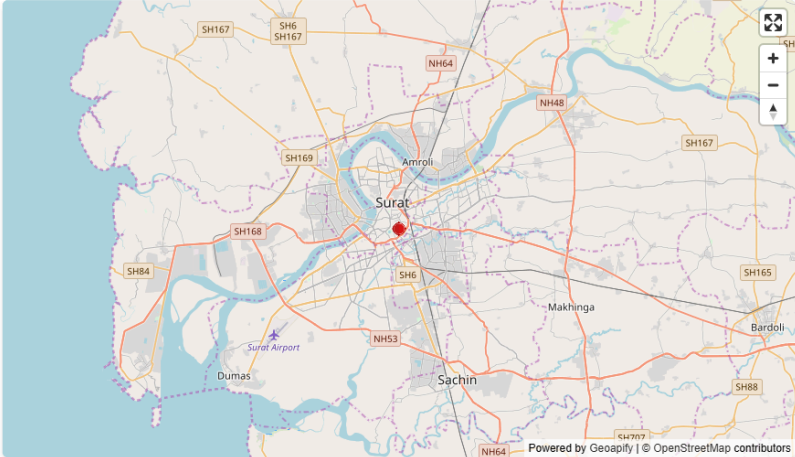
My Rides
Manage and create rides effortlessly.

Add Ride

Available Rides(0)



Oops! No rides available at the moment. Check back soon!



Click on Add Button to create

- Fill details and then save it

Start New Ride

Ready to roll? Start your new ride here.

Your Source Location
Search Source Location

Your Destination Location
Search Destination Location

Charges Per Mile
Enter your charges

Available Seats
Enter available seats

StartDateTime
dd-mm-yyyy --:--

Save **Cancel**

Add source , destination, charges, seats, and start date time and click on save button to will reflected to available rides

GetYourRide

Home **Rides** Ride Requests Shared Rides Contact Us

My Rides
Manage and create rides effortlessly.

Available Rides(1)

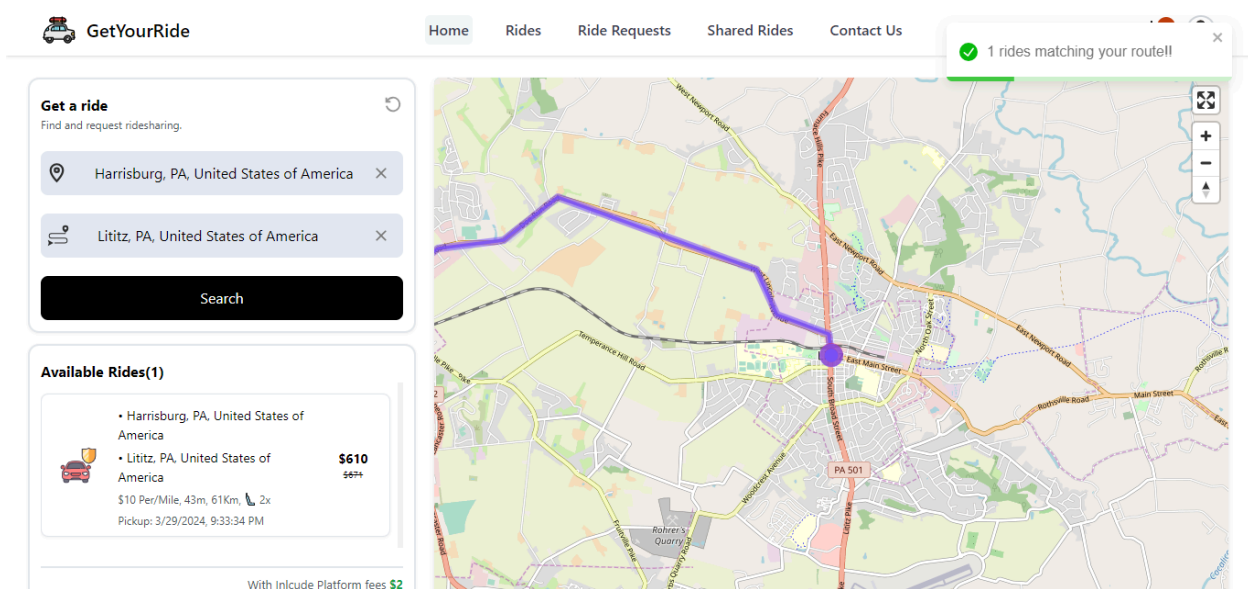
Harrisburg, PA, United States of America
Lititz, PA, United States of America
\$10 Per/Mile, 44m, 62Km, 2x
3/29/2024, 8:50:00 PM
Not Started **0 Seeker** **Start**

Add Ride

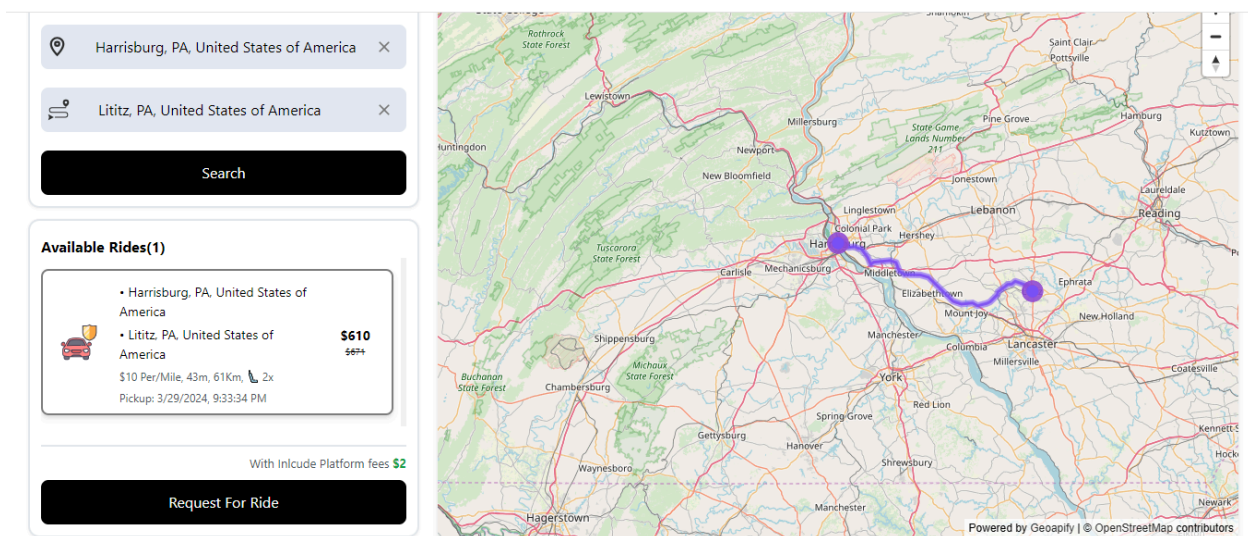
Side map showing route from Harrisburg to Lititz.

By clicking on available ride you will see route in side map

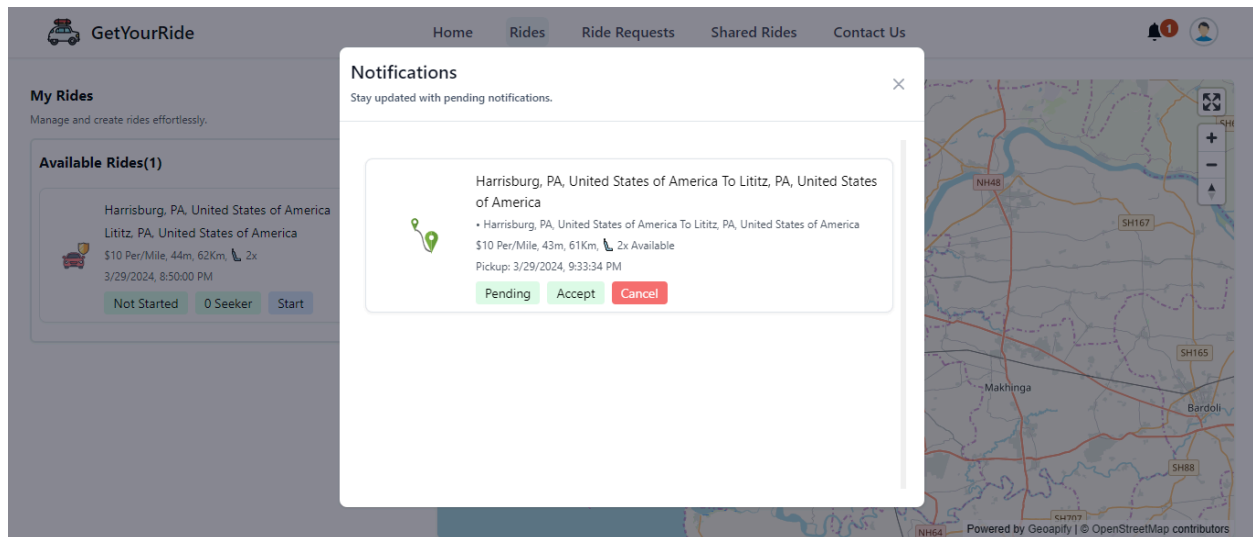
Now go to home from rider account and search route just like below image if any ride match then you will see available rides



Click on that ride or select particular ride you to travel then request for ride

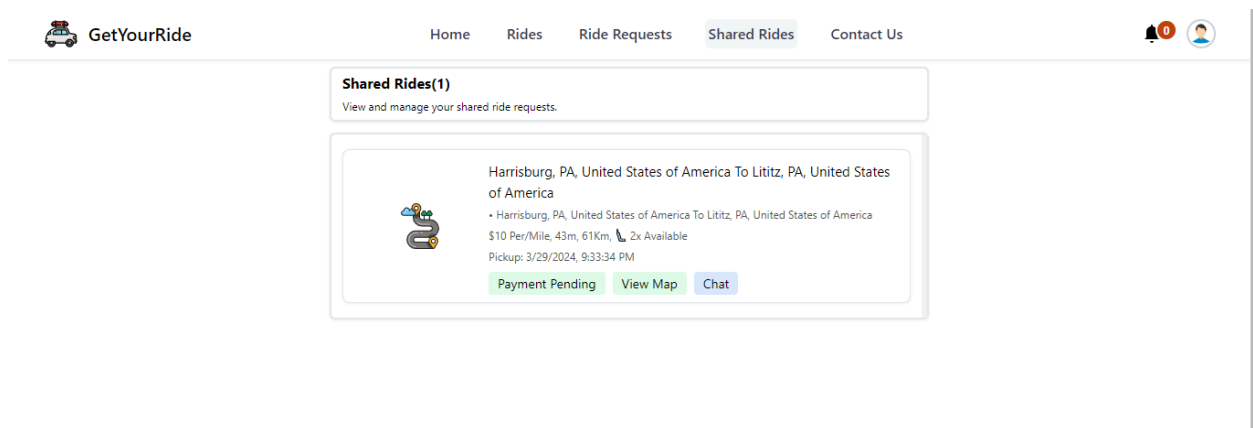


When you request for ride this will show in notification in ride provider account like below

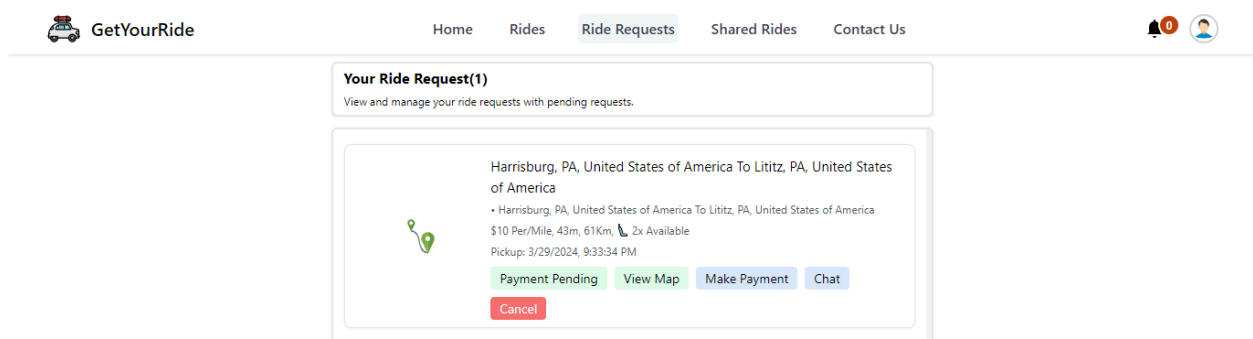


By clicking on notification icon you will see notification section

Now provider will accept this request and accepted request is visible in shared rides tab like below



And for ride seeker you will see in Ride requests tab



Now ride seeker will make payment by clicking on make payment button using razorpay payment gateway

This payment link is created in **Test Mode**. Only test payments can be made for this.

Payment Request from Ravi Panchal

PAYMENT FOR
Payment For Your Ride Sharing Request

RECEIPT
1711639398501:66058abc56796d10d143e524

EXPIRE BY
Sep 28, 2024 (8:53 PM)

AMOUNT PAYABLE
USD 610.00

Ravi Panchal

Total Amount
\$ 610 Secured by **Razorpay**

Contact Details

Phone Number
+91 9876543210

Email
test@gmail.com

Pay using Card

This payment link is created in **Test Mode**. Only test payments can be made for this.

Payment Request from Ravi Panchal

PAYMENT FOR
Payment For Your Ride Sharing Request

RECEIPT
1711639398501:66058abc56796d10d143e524

EXPIRE BY
Sep 28, 2024 (8:53 PM)

AMOUNT PAYABLE
USD 610.00

Ravi Panchal

Add New Card

Card Number
4111 1111 1111 1111 **VISA** Expiry
02 / 28

Card Holder's name
Test **CVV**
... |

☐ Save card securely for future payments
[Know More](#)

\$ 610
View Details **Pay Now**

Razorpay | OTP Page - Google Chrome

about:blank

Razorpay Verified by **VISA**

PAYING TO
Ravi Panchal

TOTAL AMOUNT
\$ 610

DATE
28 Mar 2024

ENTER OTP Secured by **Razorpay**

OTP sent to the phone number linked to your card ending with **1111**.

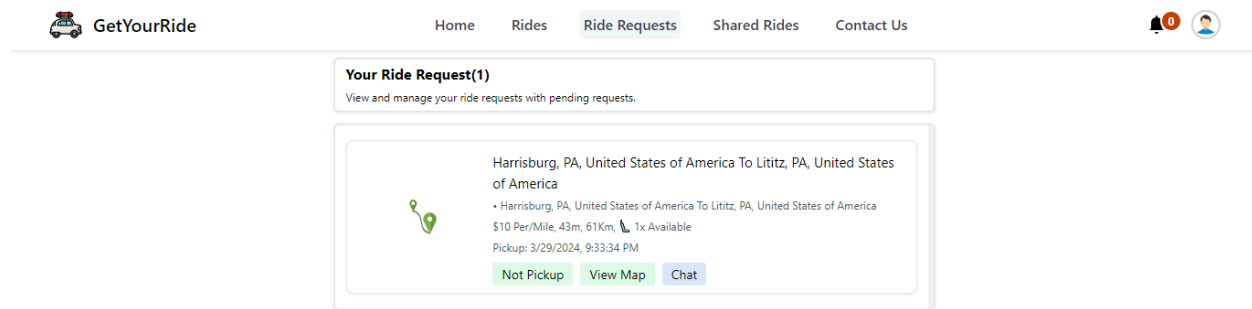
1111 | **Submit →**

[Cancel](#) | [Resend OTP](#)

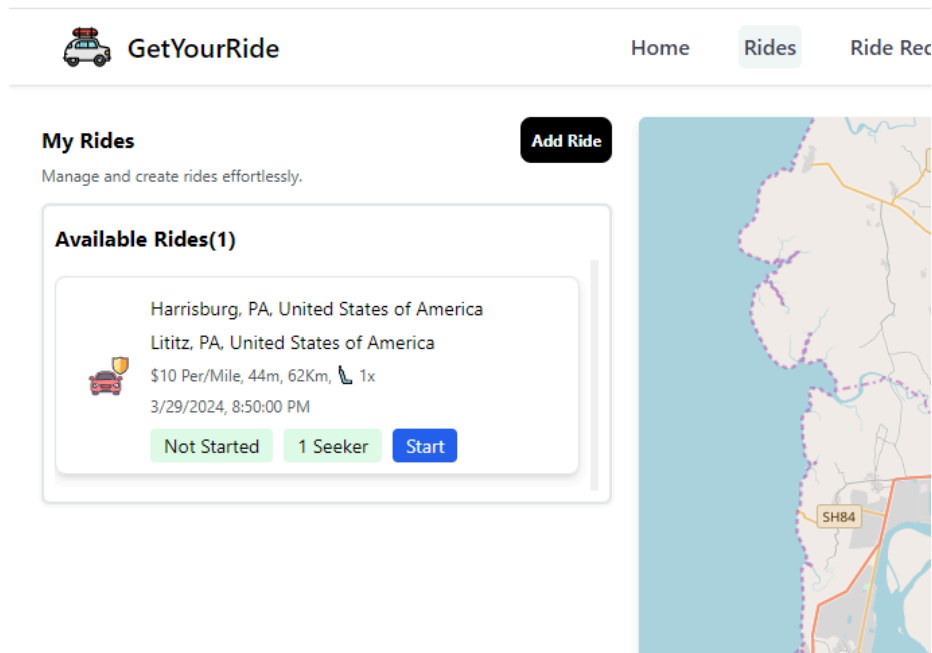
OR

Fill dummy details as per above image then click on pay now and then success it will redirect you to payment success page and then Ride request page

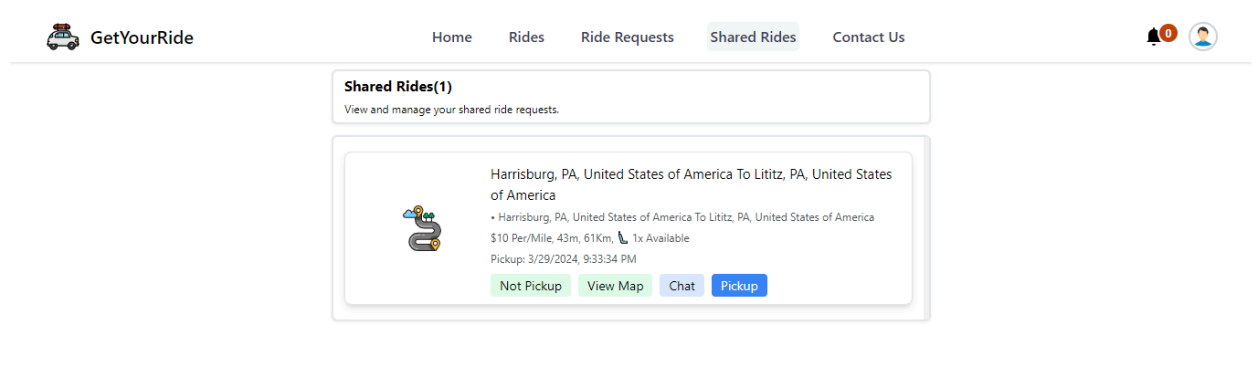
You will see here payment is done and status changed to Not Pickup, you can also view complete route by clicking on view map



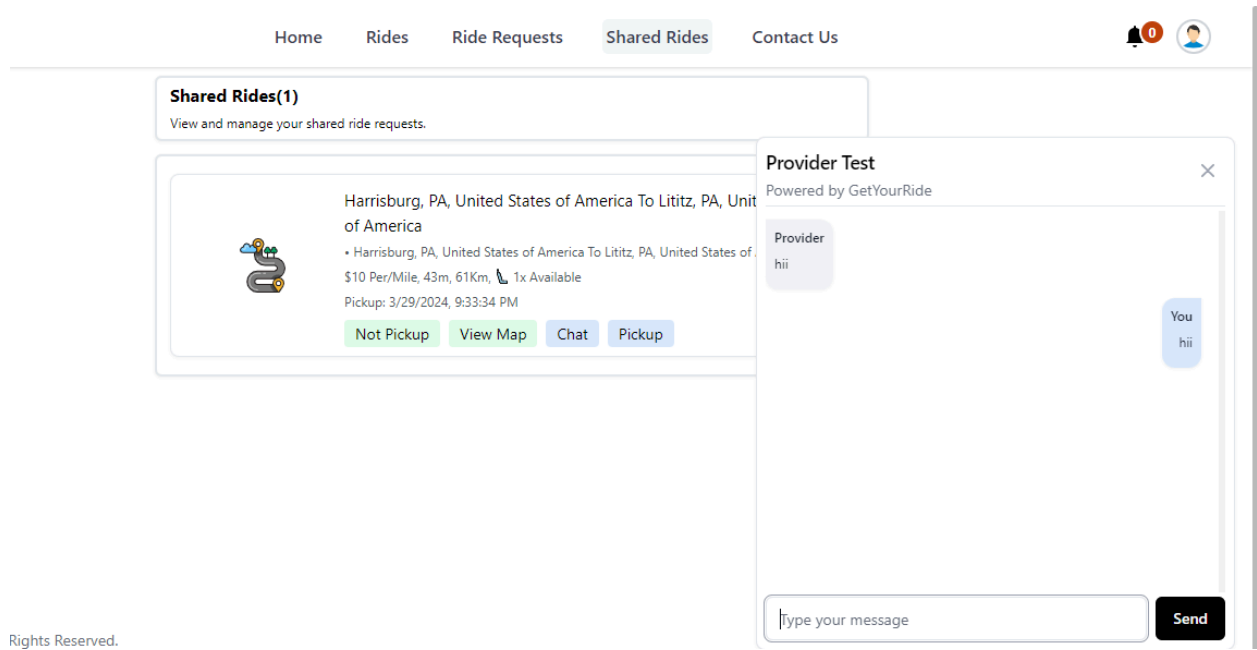
Now ride provider will start ride from Ride tab by click on start button



And then if any seeker is available then it will Pickup from SharedRide Tab, after ride started



Then can also do chat
Ride Provider



Ride Seeker

