

# SALES ANALYSIS | AMAZON PRODUCTS

## Navigator

Amazon Product

Amazon Prime

## Filters

Product Category

Multiple selec... ▾

Quarter

All ▾

\$2.18M

YTD Sales

\$811.09K

QTD Sales

27.75K

YTD Products Sold

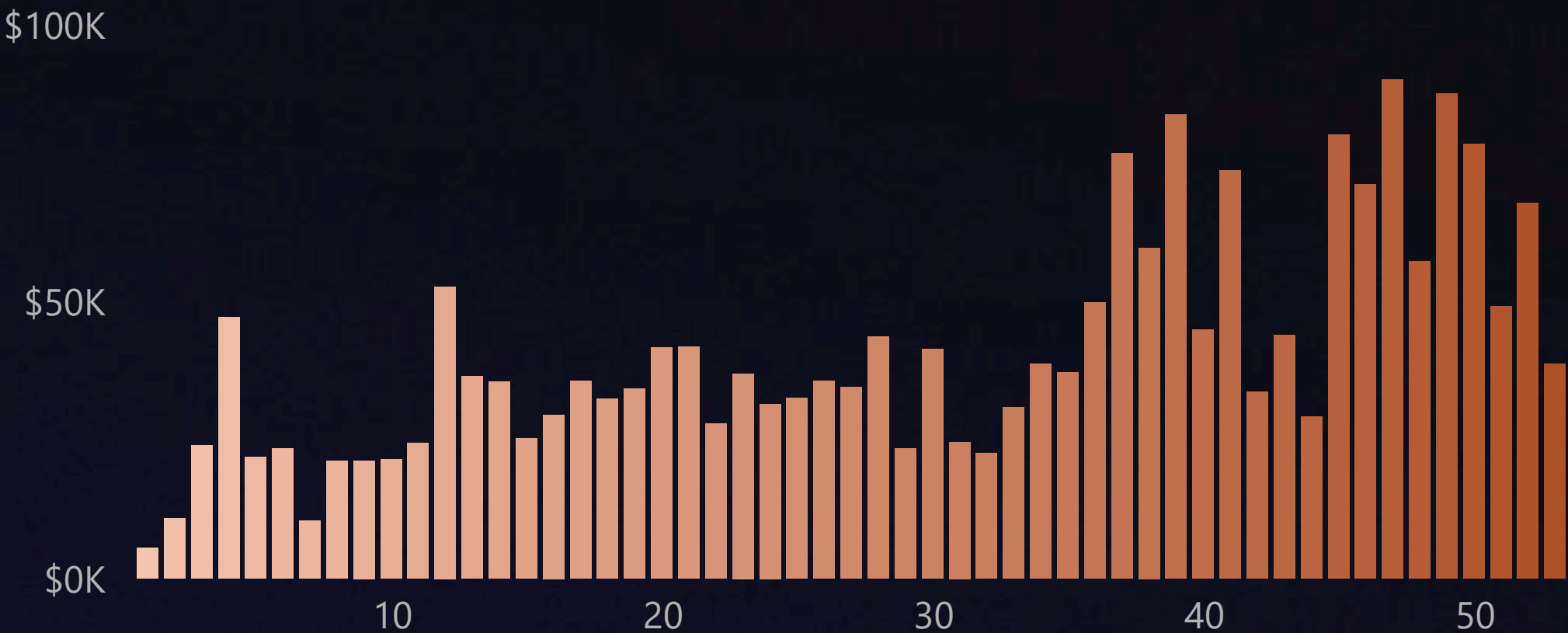
19.42M

YTD Reviews

YTD Sales by Month



YTD Sales by Week



Sales by Product Category

Product Category	YTD Sales	QTD Sales	%YTD Sales
Men Shoes	\$940,266	\$325,090	43.18%
Camera	\$492,521	\$188,381	22.62%
Men Clothes	\$357,644	\$136,700	16.42%
Car Accessories	\$237,290	\$91,359	10.90%
Toys	\$110,839	\$30,382	5.09%
Mobile & Accessories	\$39,178	\$39,178	1.80%
Total	\$2,177,738	\$811,090	100.00%

Top 5 Products by YTD Sales

Nikon Wid...	\$34K
Atomos Ni...	\$28K
Solid Gear ...	\$27K
Canal Toys ...	\$22K
Vince Cam...	\$19K

Top 5 Products by YTD Reviews

SanDisk 16...	0.40M
SanDisk 1T...	0.34M
SanDisk 40...	0.23M
JETech Scr...	0.16M
WOLVERIN...	0.14M

# SALES ANALYSIS | AMAZON PRIME

## Navigator

Amazon Product

Amazon Prime

## Filters

Quality

All

Director

All

Movie type

All

\$86.55K

Total Sales

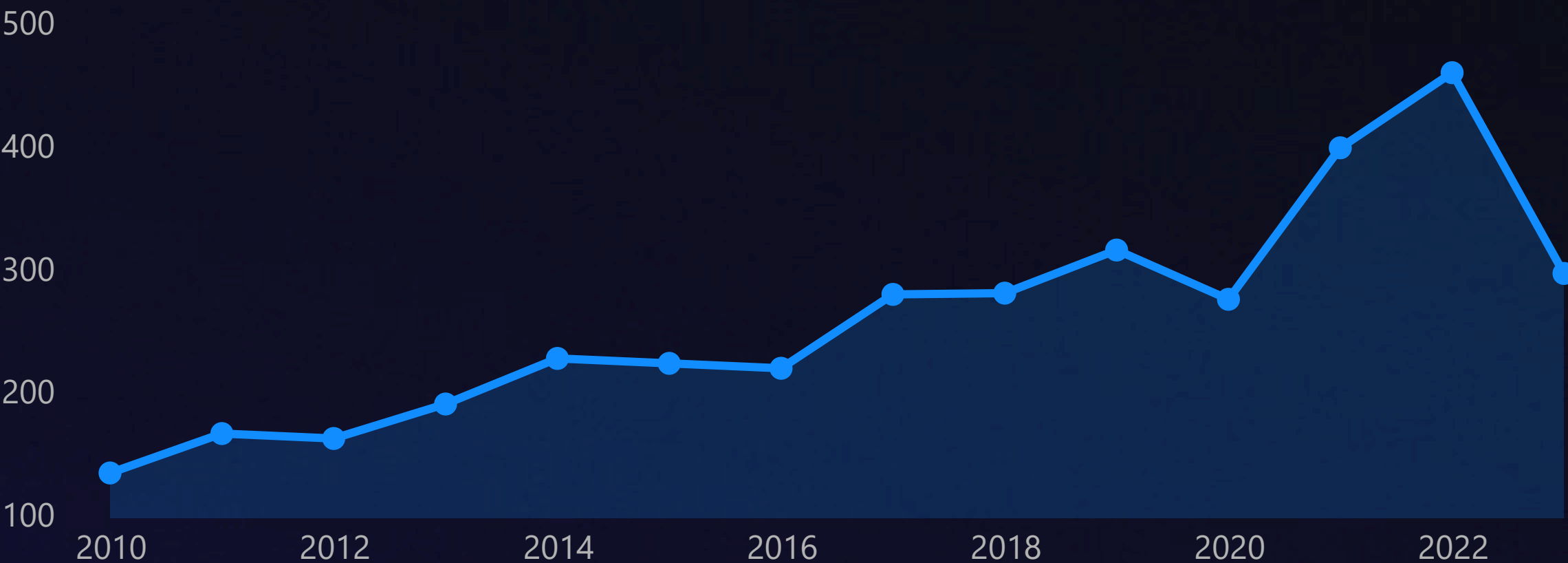
4.99K

Total No of Movies

29.81M

Total No of Reviews

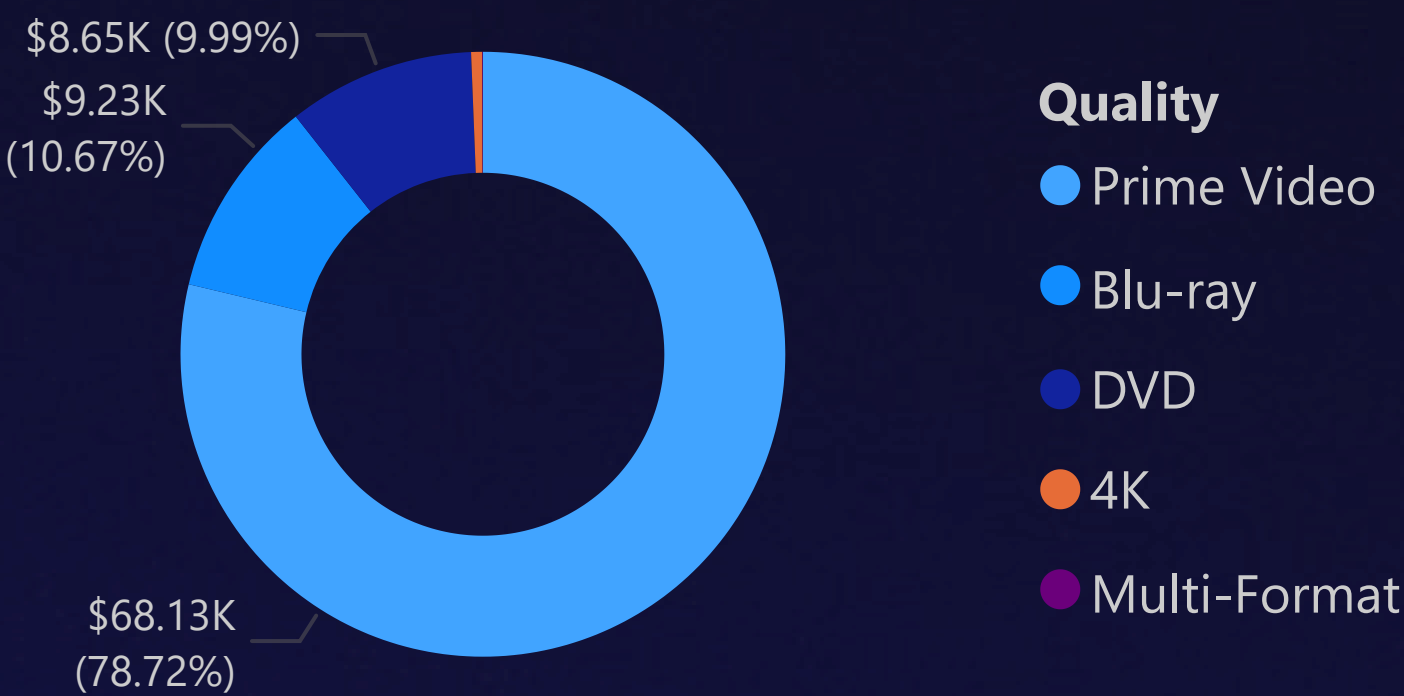
Total Movie Counts by Release Year (2010 - 2023)



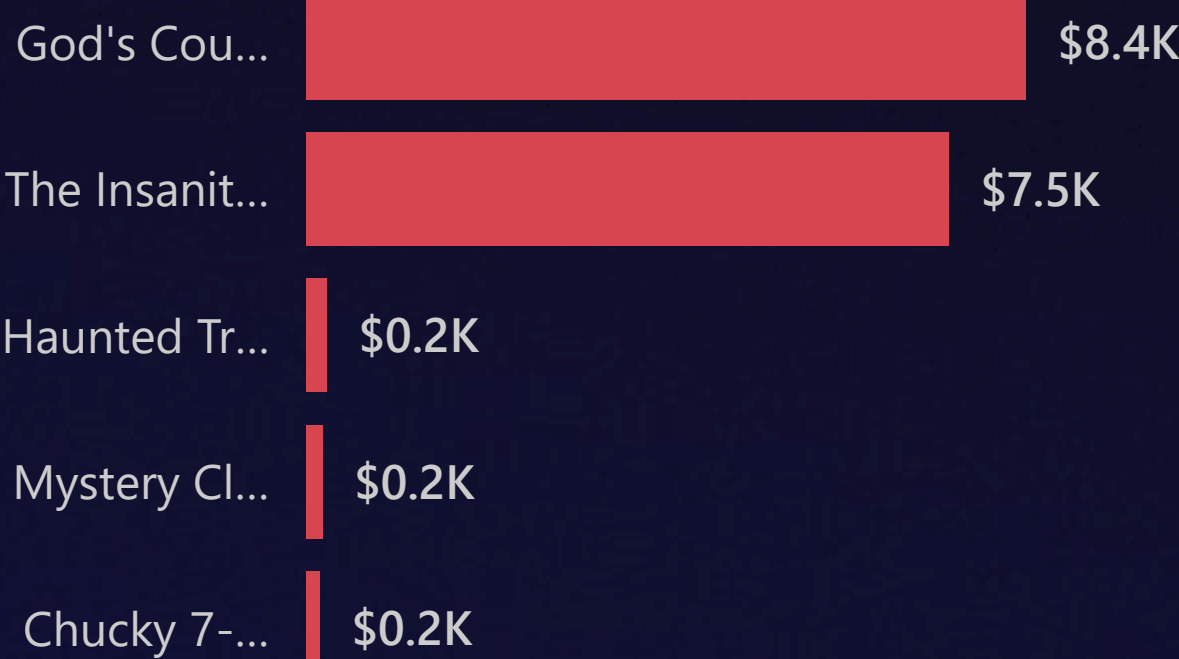
Total Sales by Movie type



Total Sales by Quality



Top 5 Movies by Total Sales



Top 5 Movies by Total Reviews

