

BANK LOAN REPORT | SUMMARY



Summary

Overview

Details

STATE

All

GRADE

All

PURPOSE

All

Total Loan Applications

38.6K

MTD 4.3K

Total Funded Amount

\$435.8M

MTD \$54.0M

Total Amount Received

\$473.1M

MTD \$58.1M

Avg Interest Rate

12.0%

MTD 12.4%

Avg DTI

13.3%

MTD 13.7%

GOOD LOAN ISSUED

Good Loan Applications

33K

Good Loan Funded Amount

\$370.2M

Good Loan Amount Received

\$435.8M

BAD LOAN ISSUED

Bad Loan Applications

5K

Bad Loan Funded Amount

\$65.5M

Bad Loan Amount Received

\$37.3M

LOAN STATUS							
Loan Status	Total Loan Applications	Total Funded Amount	Total Amount Received	MTD Funded Amount	MTD Total Amount Received	Avg Interest Rate	Avg DTI
Fully Paid	32145	\$351,358,350	\$411,586,256	\$41,302,025	\$47,815,851	11.64%	13.17%
Current	1098	\$18,866,500	\$24,199,914	\$3,946,625	\$4,934,318	15.10%	14.72%
Charged Off	5333	\$65,532,225	\$37,284,763	\$8,732,775	\$5,324,211	13.88%	14.00%
Grand Total	38576	\$435,757,075	\$473,070,933	\$53,981,425	\$58,074,380	12.05%	13.33%

BANK LOAN REPORT | SUMMARY



Summary

Overview

Details

SELECT MEASURE

Total Loan Applicatio... ▾

STATE

All ▾

GRADE

All ▾

Good vs Bad Loan

All ▾

Total Loan Applications

38.6K

MTD

4.3K

Total Funded Amount

\$435.8M

MTD

\$54.0M

Total Amount Received

\$473.1M

MTD

\$58.1M

Avg Interest Rate

12.0%

MTD

12.4%

Avg DTI

13.3%

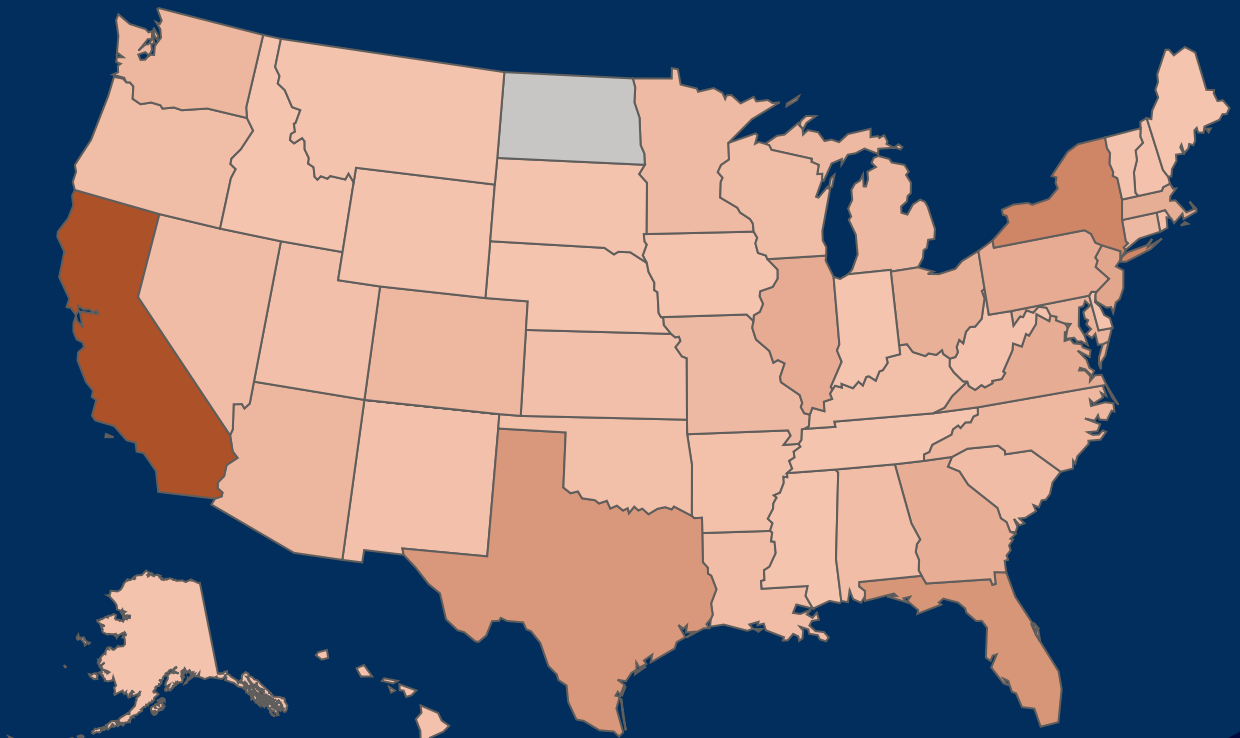
MTD

13.7%

Total Loan Applications by Month

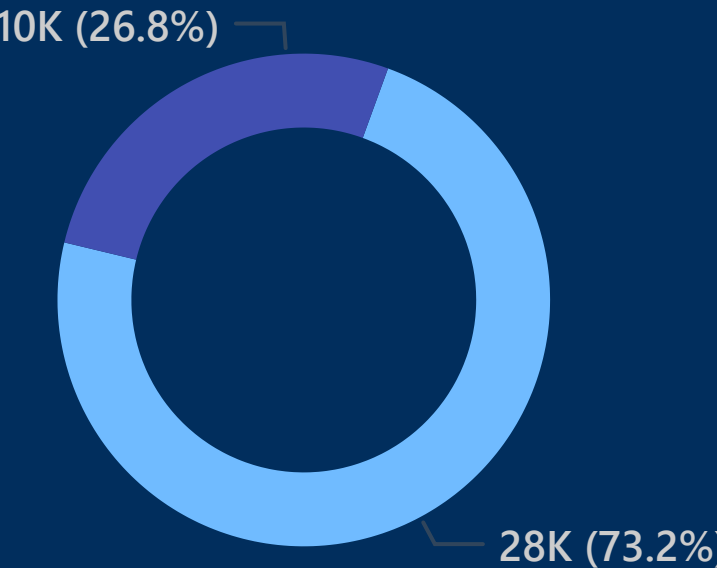


Total Loan Applications by State

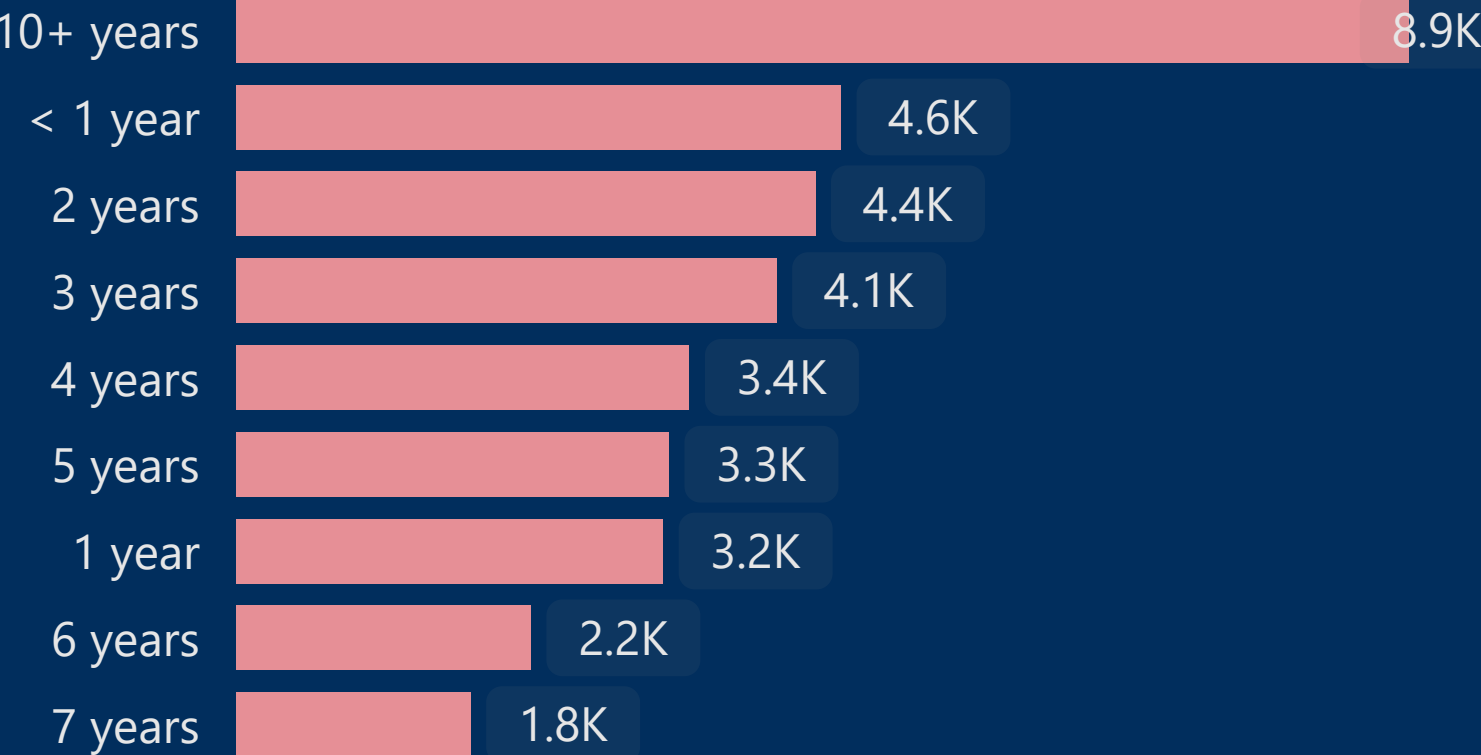


Total Loan Applications by Term

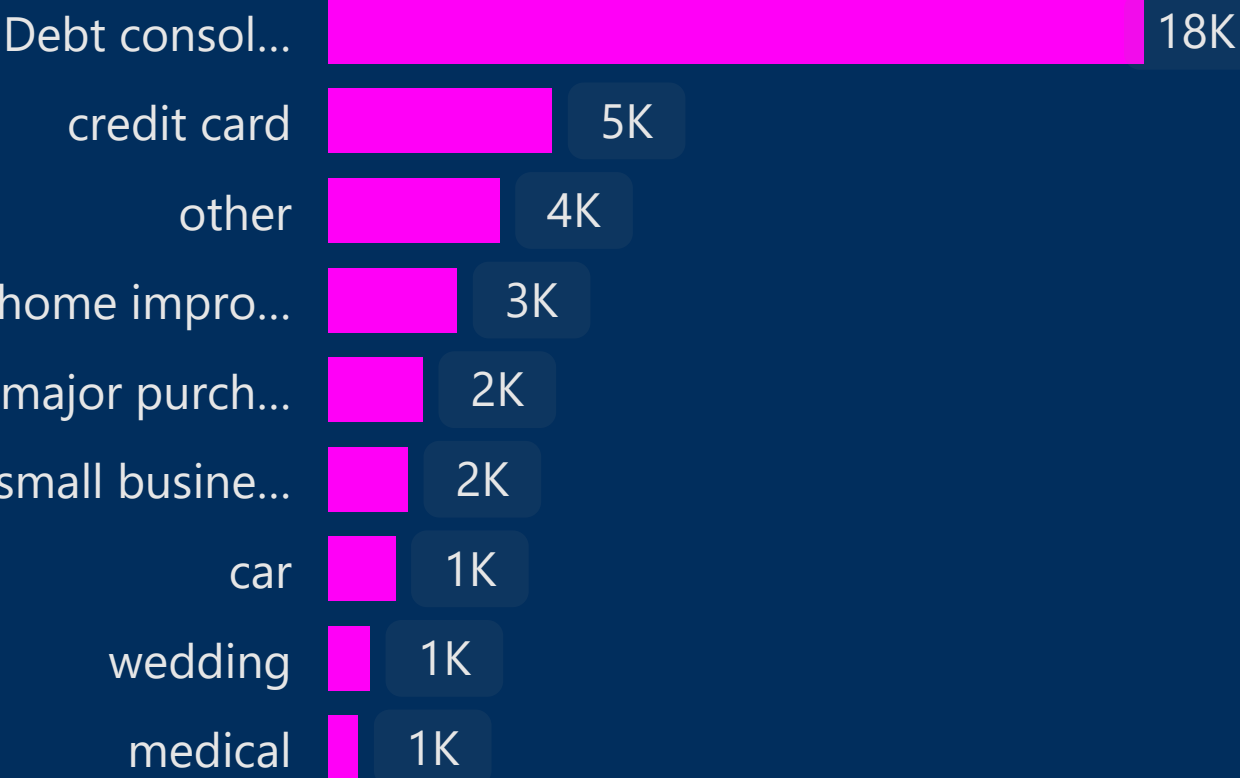
36 months 60 months




Total Loan Applications by Employee Length



Total Loan Applications by Purpose



Total Loan Applications by Home Ownership



BANK LOAN REPORT | SUMMARY



Total Loan Applications

38.6K

MTD

4.3K

Total Funded Amount

\$435.8M

MTD

\$54.0M

Total Amount Received

\$473.1M

MTD

\$58.1M

Avg Interest Rate

12.0%

MTD

12.4%

Avg DTI

13.3%

MTD

13.7%

Summary

Overview

Details

STATE

All



GRADE

All



Good vs Bad Loan

All



ID	Purpose	Home Ownership	Grade	Sub Grade	Issue Date	Funded Amount	Interest Rate	Installment	Amount Received
54734	Debt consolidation	RENT	B	B4	9 August, 2021	\$25,000	0.12	829.10	\$29,330
55742	credit card	RENT	B	B5	8 May, 2021	\$7,000	0.11	228.22	\$8,216
57245	Debt consolidation	OWN	C	C2	10 March, 2021	\$1,200	0.13	40.50	\$1,458
57416	Debt consolidation	RENT	C	C3	9 November, 2021	\$10,800	0.14	366.86	\$13,208
58915	Debt consolidation	RENT	B	B3	8 April, 2021	\$7,500	0.10	162.34	\$5,844
59006	credit card	MORTGAGE	C	C5	9 September, 2021	\$3,000	0.14	102.92	\$3,705
61390	credit card	MORTGAGE	A	A5	10 February, 2021	\$4,000	0.08	125.13	\$4,452
61419	Debt consolidation	RENT	D	D2	10 February, 2021	\$5,600	0.15	194.02	\$6,475
62102	Debt consolidation	RENT	B	B1	10 April, 2021	\$3,200	0.10	103.08	\$3,414
65426	car	MORTGAGE	B	B1	9 August, 2021	\$4,000	0.11	131.22	\$2,755
65640	home improvement	MORTGAGE	C	C2	8 May, 2021	\$5,000	0.11	87.19	\$3,154
66431	Debt consolidation	RENT	B	B5	9 February, 2021	\$2,525	0.12	84.12	\$3,028
66749	Debt consolidation	MORTGAGE	C	C4	8 December, 2021	\$10,625	0.13	360.43	\$12,975
66943	Debt consolidation	RENT	B	B4	10 August, 2021	\$2,800	0.11	61.57	\$3,144
66964	Debt consolidation	MORTGAGE	D	D3	8 June, 2021	\$7,500	0.13	253.58	\$9,129
67503	Debt consolidation	MORTGAGE	A	A4	9 October, 2021	\$10,000	0.09	316.11	\$11,280
68163	small business	MORTGAGE	A	A3	10 February, 2021	\$3,000	0.07	92.82	\$3,342
68381	Debt consolidation	RENT	A	A5	8 March, 2021	\$6,625	0.09	209.54	\$7,542