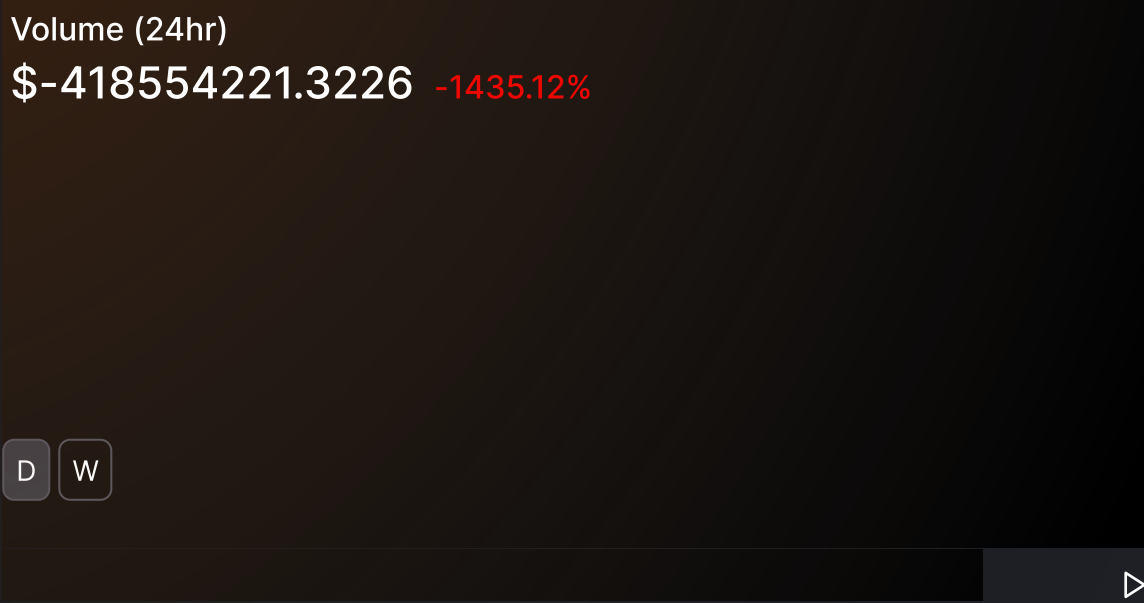
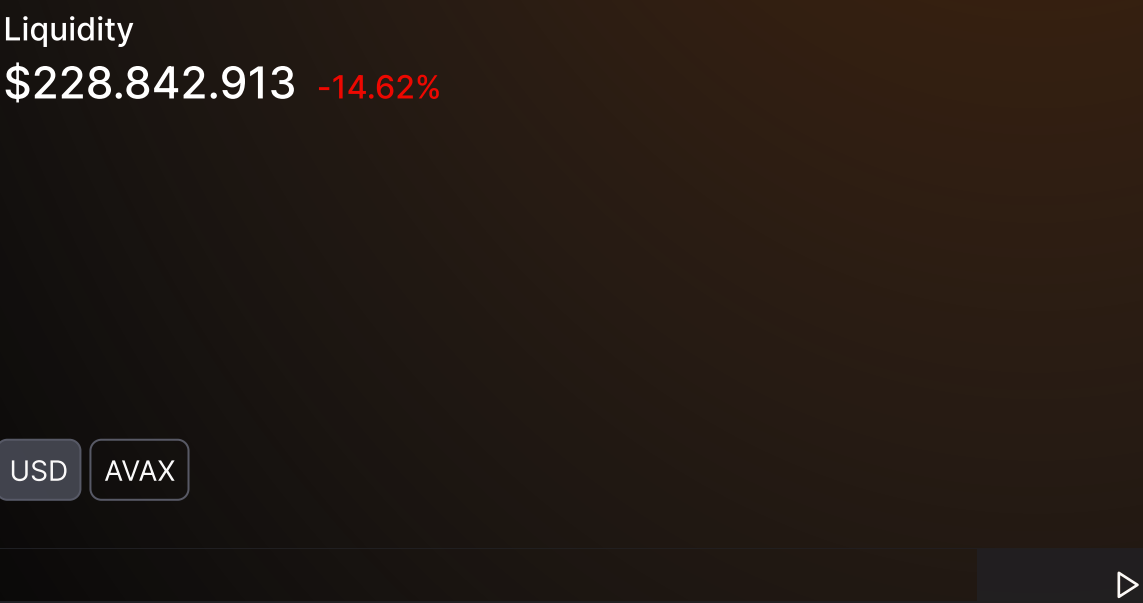


Pangolin Protocol Analytics

Search Pangolin pairs and tokens...



AVAX Price: \$65.48   Transactions (24H): -330,504   Pairs: 1,829



Top Tokens

See All

Name		Symbol	Liquidity ↓
Price		Volume (24hrs)	Price Change (24hrs)
1	<div><div></div><div>Wrapped AVAX</div></div>	WAVAX	\$135.555.200
2	<div><div></div><div>\$65.48 Wrapped Ether</div></div>	\$23.772.733 WETH.e	+0.25% \$40.760.651
3	<div><div></div><div>\$4.498 Pangolin</div></div>	\$4.003.456 PNG	+5.30% \$29.765.730
4	<div><div></div><div>\$1.30 Tether USD</div></div>	\$1.034.588 USDT.e	-0.70% \$17.439.363
5	<div><div></div><div>\$1.00 USD Coin</div></div>	\$5.248.655 USDC.e	-0.04% \$12.701.706
6	<div><div></div><div>\$1.00 BENQI</div></div>	\$4.446.025 QI	-0.12% \$12.167.467
7	<div><div></div><div>\$0.12 Avalaunch</div></div>	\$1.720.106 XAVA	-2.26% \$4.965.192
8	<div><div></div><div>\$6.33 Dai Stablecoin</div></div>	\$2.135.048 DAI.e	+10.33% \$4.069.991
	<div><div></div><div>\$1.00</div></div>	\$936.354	+0.17%

9	 Frax	FRAX	\$3.272.666
10	 Chainlink Token	\$1.00 LINK.e	<div><div>-0.04%</div><div>\$2.001.779</div></div>
	\$32.40	\$215.642	<div><div>+4.54%</div></div>









←

Page 1 of 20

→

Top Pairs

See All

Name	Liquidity ↓	Volume (24hrs)	Volume (7d)
Fees (24hr)	1y Fees / Liquidity 		
1  WETH.e-WAVAX	\$81.391.686	\$3.994.216	\$33.198.102
2  PNG-WAVAX	<div><div>\$9.986</div><div>+4.48%</div></div> <div>\$56.375.799</div>	\$867.558	\$9.844.677
3  WAVAX-USDT.e	<div><div>\$2.169</div><div>+1.40%</div></div> <div>\$33.318.051</div>	\$5.152.207	\$53.751.768
4  QI-WAVAX	<div><div>\$12.881</div><div>+14.11%</div></div> <div>\$24.184.738</div>	\$1.698.443	\$14.891.887
5  USDC.e-WAVAX	<div><div>\$4.246</div><div>+6.41%</div></div> <div>\$23.868.865</div>	\$4.060.974	\$29.959.935
6  WAVAX-XAVA	<div><div>\$10.152</div><div>+15.52%</div></div> <div>\$9.848.640</div>	\$2.126.424	\$10.101.144
7  WAVAX-DAI.e	<div><div>\$5.316</div><div>+19.70%</div></div> <div>\$7.872.654</div>	\$907.424	\$9.673.435
8  LINK.e-WAVAX	<div><div>\$2.269</div><div>+10.52%</div></div> <div>\$3.737.035</div>	\$213.752	\$2.116.385
9  YAK-WAVAX	<div><div>\$534.38</div><div>+5.22%</div></div> <div>\$3.473.803</div>	\$53.125	\$689.142
10  WBTC.e-WAVAX	<div><div>\$132.81</div><div>+1.40%</div></div> <div>\$2.805.647</div>	\$316.527	\$2.996.981
	<div><div>\$791.32</div><div>+10.29%</div></div>		

←

Page 1 of 10

→

Transactions

All Swaps Adds Removes	Total Value	Token Amount
Token Amount	Account	Time ↓
Swap ROCO for WAVAX	\$999.97	253.47396 ROCO

15427032 WAVAX Swap WAVAX and QI	0x5d39...0243	\$62.40	6 minutes ago 0.47647 WAVAX
267.17508 QI Swap WAVAX for QI	0x0835...8775	\$31.29	6 minutes ago 0.4779 WAVAX
267.17508 QI Swap WAVAX WAVAX	0x0835...8775	\$67.30	6 minutes ago 578.03132 QI
102775 WAVAX Swap WAVAX for YAY	0x0835...8775	\$34.79	6 minutes ago 0.53131 WAVAX
1.398 YAY Swap WAVAX for WAVAX	0x0fc3...bec3	\$6.11	6 minutes ago 8.86238 WING
0.09332 WAVAX Swap WAVAX for WING	0x59c8...9495	\$5.67	6 minutes ago 5.68212 USDC.e
8.86238 WING Swap WAVAX for WAVAX	0xca98...e3b7	\$15.83	6 minutes ago 15.85736 USDT.e
0.24137 WAVAX Swap WAVAX for USDT.e	0xc314...94d9	\$15.86	6 minutes ago 15.89475 USDC.e
15.85736 USDT.e Swap WAVAX for USDC.e	0xe289...eef4	\$15.87	6 minutes ago 24.44175 WING
15.89475 USDC.e	0xc13e...63ea		6 minutes ago

← Page 1 of 14 →