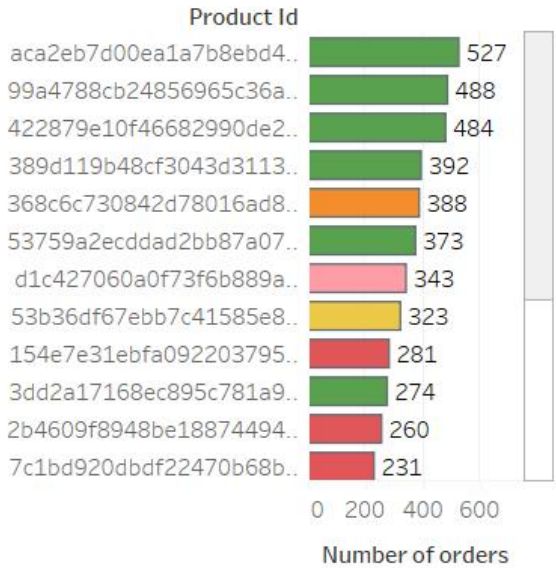
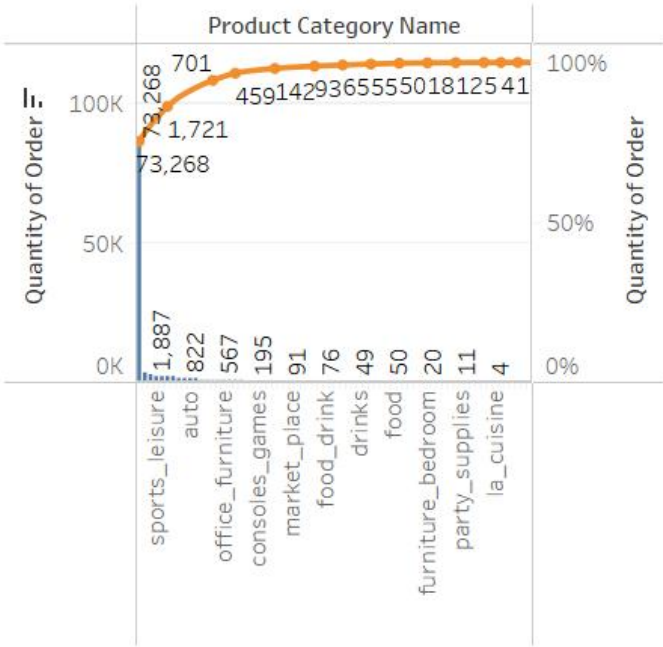


Top 20 Ordered Products By Quantity



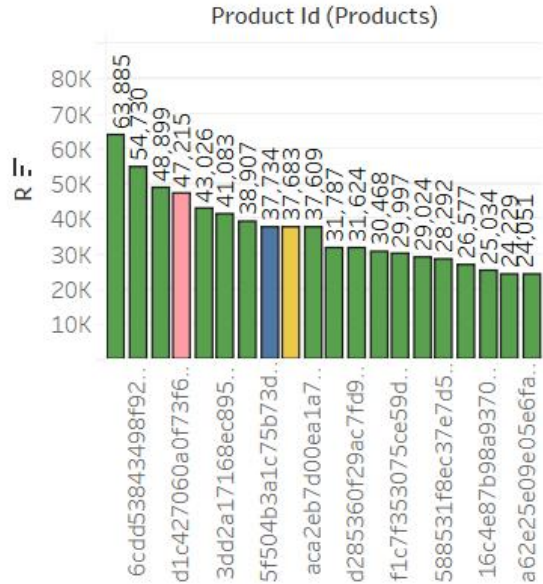
Quantity Pareto



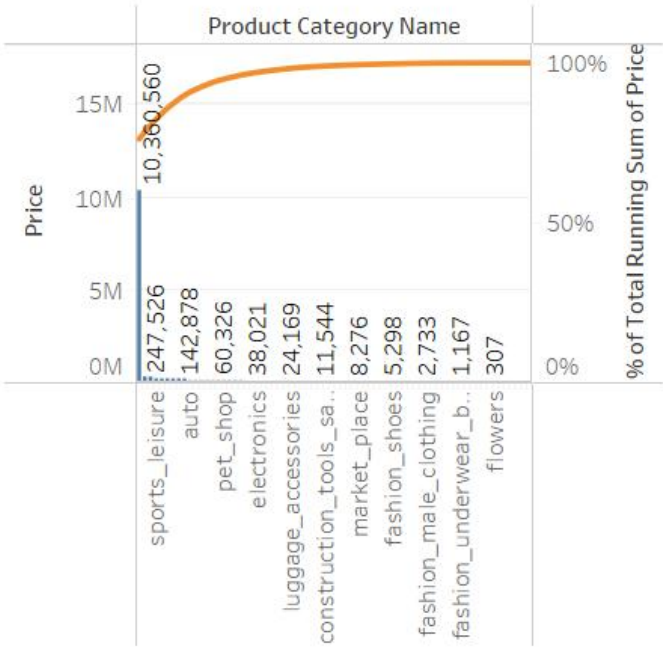
Percentage Running Totals

Product Id	Revenue	% of Total Price	Total Q
bb50f2e23..	63,885	0.47%	
6cdd53843..	54,730	0.40%	
d6160fb78..	48,899	0.36%	
d1c427060..	47,215	0.35%	
99a4788cb..	43,026	0.32%	
3dd2a1716..	41,083	0.30%	
25c38557cf..	38,907	0.29%	
5f504b3a1c..	37,734	0.28%	
53b36df67..	37,683	0.28%	
aca2eb7d0..	37,609	0.28%	
e0d64dcfaa..	31,787	0.23%	
d285360f2..	31,624	0.23%	
7a1078163..	30,468	0.22%	
f1c7f35307..	29,997	0.22%	

Top 20 ordered Products By Revenue



Revenue Pareto



Product Category Name

- computers_accessories
- garden_tools
- health_beauty
- toys
- watches_gifts

Highlight Product Category Name

No items highlighted

Price

To Null

Measure Names

- % of Total Running Sum of Price along Table (Acros..
- Revenue

