



BANK LOAN REPORT | SUMMARY

38.6K

Total Loan Applications
MTD 4.3K MoM 6.9%

\$435.8M

Total Funded Amount
MTD \$54.0M MoM 13.0%

\$473.1M

Total Amount Received
MTD \$58.1M MoM 15.8%

12.0%

Avg Interest Rate
MTD 12.4% MoM 3.5%

13.3%

Avg DTI
MTD 13.7% MoM 2.7%

Summary

Overview

Details

State

All

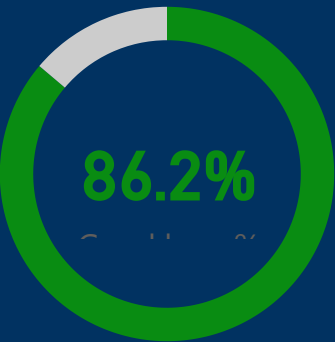
Grade

All

Purpose

All

GOOD LOAN ISSUED



Good loan Applications

33.2K

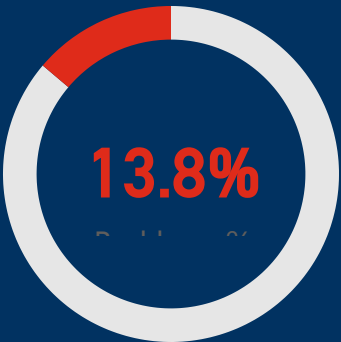
Good loan funded amount

\$370.2M

Good loan received amount

\$435.8M

BAD LOAN ISSUED



Bad loan Applications

5.3K

Bad loan funded amount

\$65.5M

Bad loan received amount

\$37.3M

LOAN STATUS

Loan Status	Total Loan Applications	Total Funded Amount	Total Amount Received	MTD Funded Amount	MTD Amount Received	Average Interest Rate	Avg DTI
Fully Paid	32145	\$35,13,58,350	\$41,15,86,256	\$4,13,02,025	\$4,78,15,851	11.63%	13.17%
Charged Off	5333	\$6,55,32,225	\$3,72,84,763	\$87,32,775	\$53,24,211	13.86%	14.00%
Current	1098	\$1,88,66,500	\$2,41,99,914	\$39,46,625	\$49,34,318	15.05%	14.72%
Grand Total	38576	\$43,57,57,075	\$47,30,70,933	\$5,39,81,425	\$5,80,74,380	12.04%	13.33%



BANK LOAN REPORT | Details

38.6K

Total Loan Applications

MTD

MoM

4.3K

6.9%

\$435.8M

Total Funded Amount

MTD

MoM

\$54.0M

13.0%

\$473.1M

Total Amount Received

MTD

MoM

\$58.1M

15.8%

12.0%

Avg Interest Rate

MTD

MoM

12.4%

3.5%

13.3%

Avg DTI

MTD

MoM

13.7%

2.7%

Summary

Overview

Details

Select Measure

Total Loan Applications

State

All

Grade

All

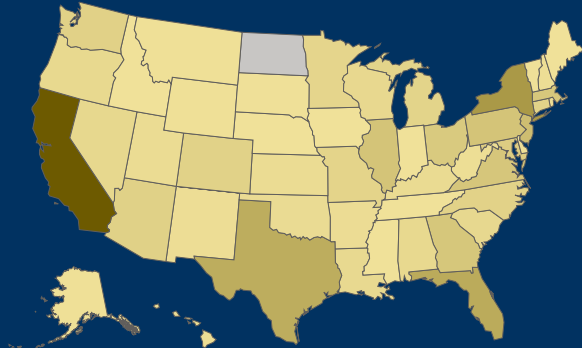
Purpose

All

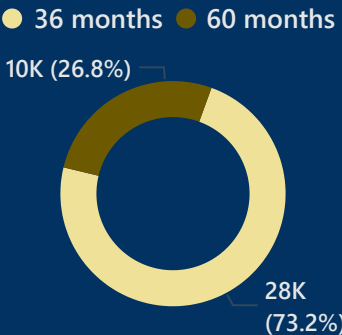
Total Loan Applications by Month



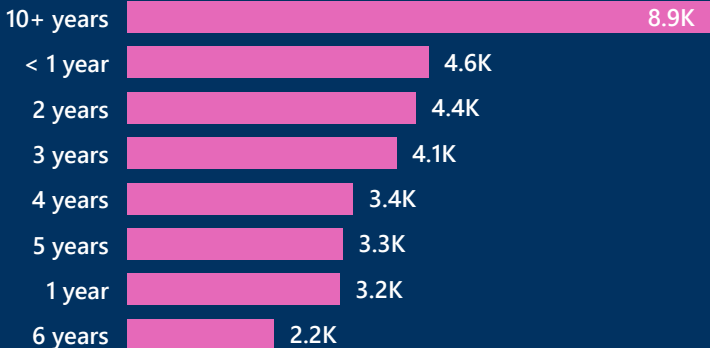
Total Loan Applications by State



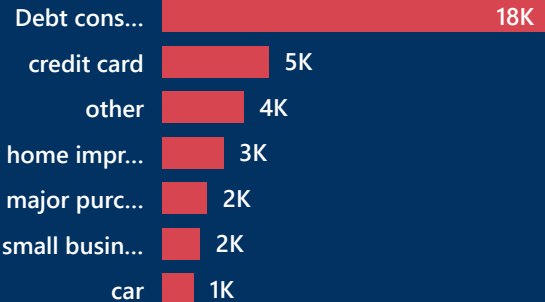
Total Loan Applications by term



Total Loan Applications by Emp Length



Total Loan Applications by purpose



Total Loan Applications by Home Ownership





BANK LOAN REPORT | DETAILS

38.6K

Total Loan Applications

MTD

MoM

4.3K

6.9%

\$435.8M

Total Funded Amount

MTD

MoM

\$54.0M

13.0%

\$473.1M

Total Amount Received

MTD

MoM

\$58.1M

15.8%

12.0%

Avg Interest Rate

MTD

MoM

12.4%

3.5%

13.3%

Avg DTI

MTD

MoM

13.7%

2.7%

Summary

Overview

Details

Select Measure

Total Loan Applications

State

All

Grade

All

Purpose

All

id	Purpose	Home Ownership	Grade	Sub Grade	Issue Date	Total Funded Amount	Int Rate	Installment	Total Amount Received
59006	credit card	MORTGAGE	C	C5	09 September 2021	\$3,000	0.14	102.92	\$3,705
61390	credit card	MORTGAGE	A	A5	10 February 2021	\$4,000	0.08	125.13	\$4,452
65426	car	MORTGAGE	B	B1	09 August 2021	\$4,000	0.11	131.22	\$2,755
65640	home improvement	MORTGAGE	C	C2	08 May 2021	\$5,000	0.11	87.19	\$3,154
66749	Debt consolidation	MORTGAGE	C	C4	08 December 2021	\$10,625	0.13	360.43	\$12,975
66964	Debt consolidation	MORTGAGE	D	D3	08 June 2021	\$7,500	0.13	253.58	\$9,129
67503	Debt consolidation	MORTGAGE	A	A4	09 October 2021	\$10,000	0.09	316.11	\$11,280
68163	small business	MORTGAGE	A	A3	10 February 2021	\$3,000	0.07	92.82	\$3,342
68817	major purchase	MORTGAGE	C	C1	08 March 2021	\$10,000	0.11	327.53	\$11,709
69001	credit card	MORTGAGE	A	A5	09 September 2021	\$15,000	0.09	476.58	\$17,136
69124	Debt consolidation	MORTGAGE	B	B4	08 March 2021	\$18,000	0.10	584.12	\$21,028
69251	other	MORTGAGE	A	A3	08 May 2021	\$6,000	0.08	188.02	\$6,784
76597	other	MORTGAGE	B	B2	07 July 2021	\$5,000	0.09	159.03	\$5,725
84918	other	MORTGAGE	A	A2	07 September 2021	\$5,000	0.07	155.38	\$5,200
90376	other	MORTGAGE	A	A2	07 July 2021	\$5,000	0.07	155.38	\$5,174
90395	Debt consolidation	MORTGAGE	A	A4	07 July 2021	\$5,000	0.08	156.84	\$5,272
90966	home improvement	MORTGAGE	A	A2	07 July 2021	\$5,000	0.07	155.38	\$5,174
92187	home improvement	MORTGAGE	A	A4	07 July 2021	\$2,500	0.08	78.42	\$2,823
92402	credit card	MORTGAGE	B	B1	07 July 2021	\$5,000	0.09	159.30	\$5,600