

# Retail Sales Dashboard

shopping\_mall

All

category

All

customer\_id

All

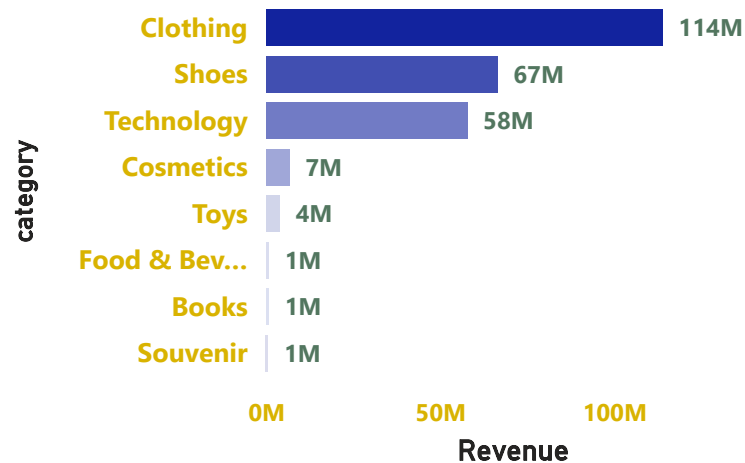
Year

All

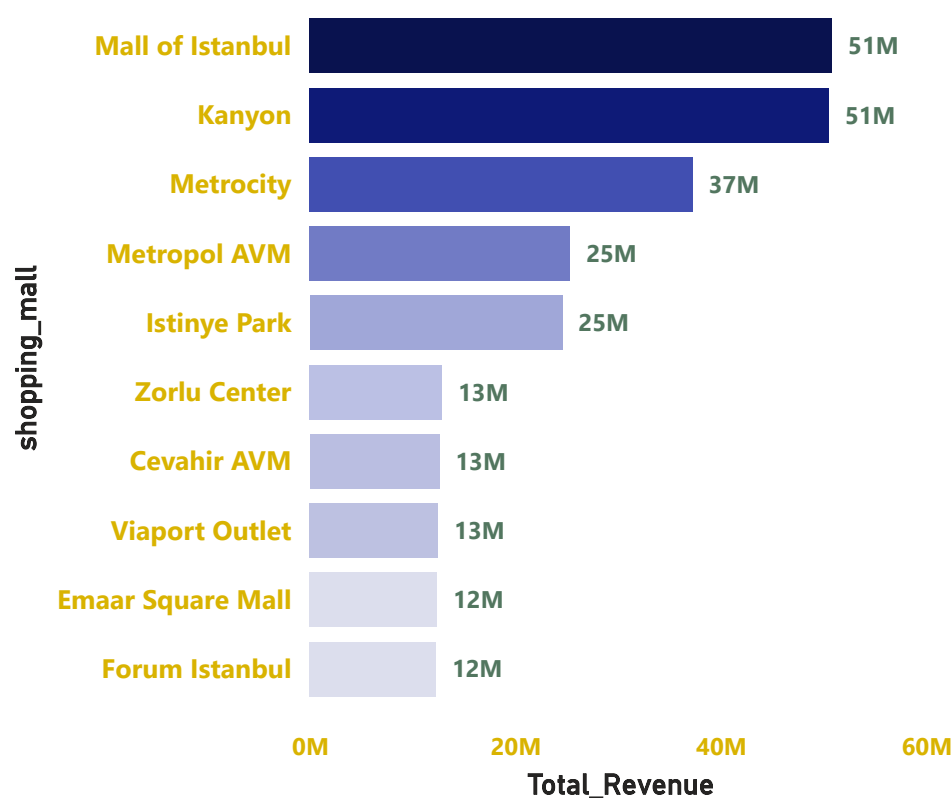
Month

All

## Total\_Revenue by category



## Total\_Revenue by shopping\_mall



251.51M

Total\_Revenue

99K

Total\_Unique\_Customers

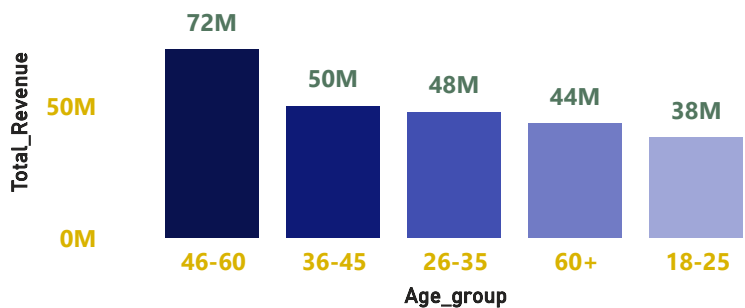
299K

Total\_unit\_Sold

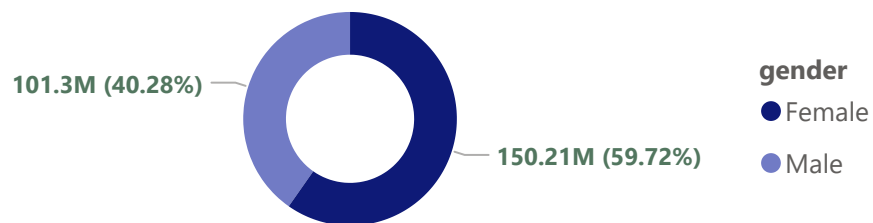
99K

Total\_transactions

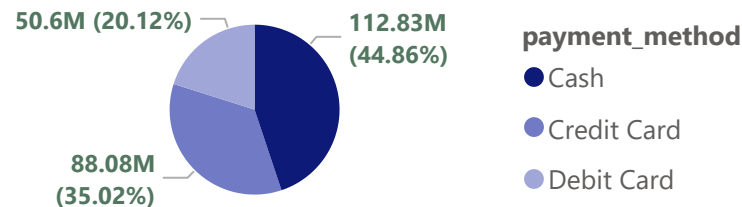
## Total\_Revenue by Age\_group



## Total\_Revenue by gender



## Total\_Revenue by payment\_method



Year	Total_Revenue	YOY%_Growth
2021	11,45,60,570.59	0.00%
Qtr 1	2,78,69,289.22	0.00%
Qtr 2	2,84,47,569.86	0.00%
Qtr 3	2,91,29,941.00	0.00%
Qtr 4	2,91,13,770.51	0.00%
2022	11,54,36,814.08	0.76%
Qtr 1	2,80,95,108.22	0.81%
Qtr 2	2,89,21,222.52	1.67%
Qtr 3	2,93,26,937.83	0.68%
Qtr 4	2,90,93,545.51	-0.07%
2023	2,15,08,409.58	-23.44%
Qtr 1	2,15,08,409.58	-23.44%
Total	25,15,05,794.25	76.30%