

Credit Card Transactions Report

Q2

Q3

Q4

Q1

F

M

Low

Medium

High

Week Start Date

All

53M

Revenue



7.55M

Interest Earned



43M

Amount

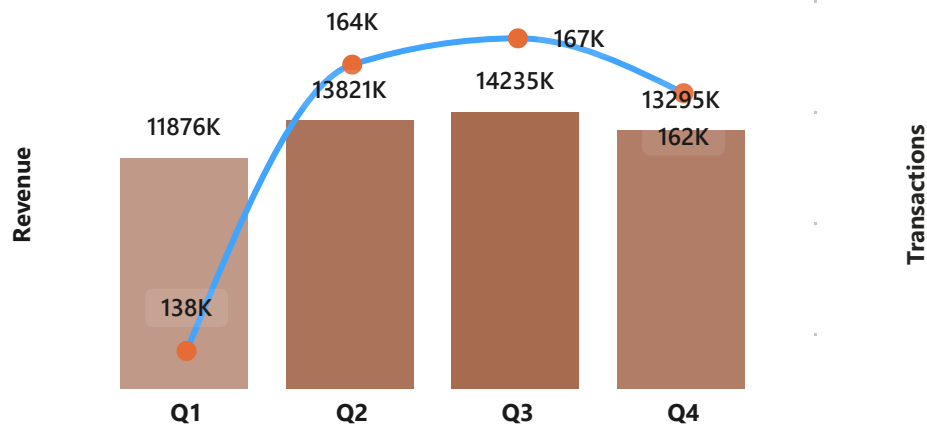


631K


Transaction...



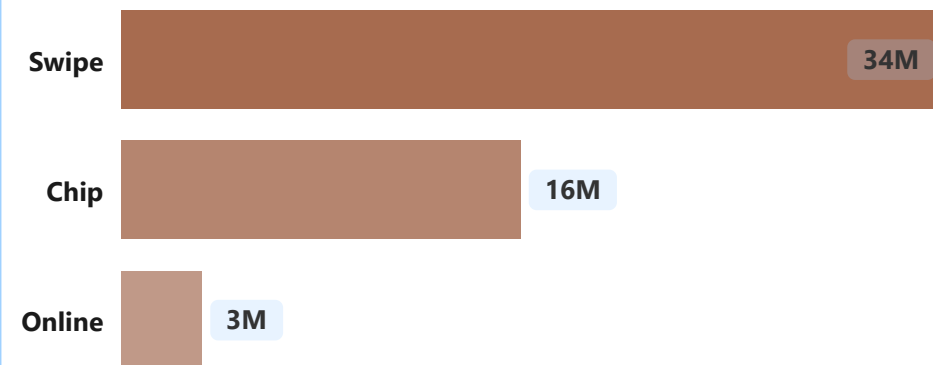
Quater Revenue And Total Transaction



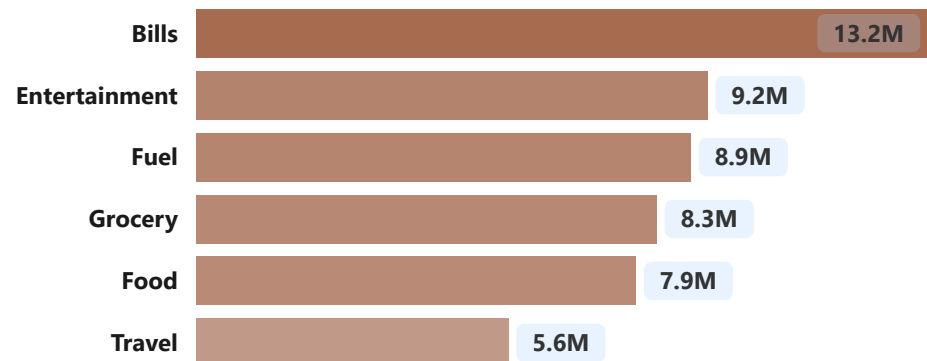
Revenue By Card Category



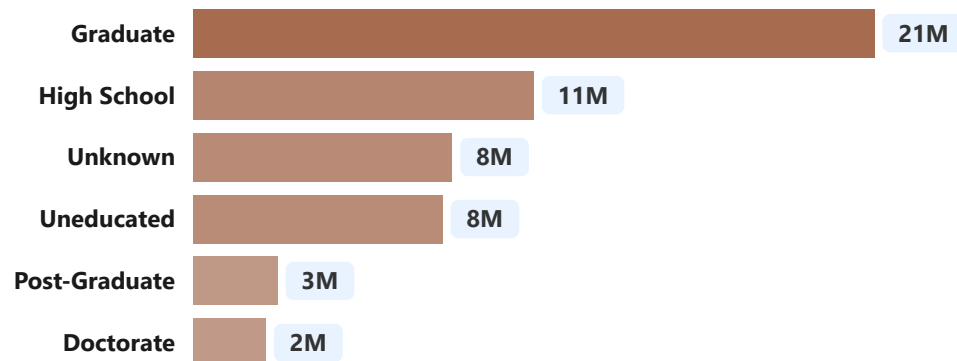
Revenue By Use Chip



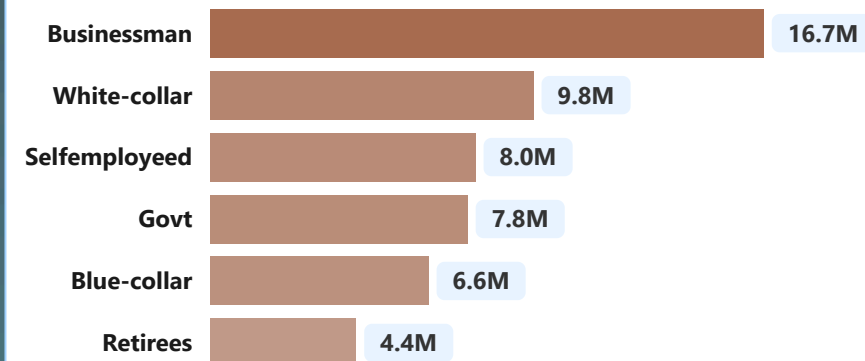
Revenue By Expenditures Type



Revenue By Customer Education



Revenue By Customer Job



Card_Category	Revenue	Total_Trans_Amt	Interest_Earned
Silver	5338494	4383377	7,76,551.55
Platinum	1078981	906937	1,52,804.45
Gold	2318653	1912221	3,53,606.86
Blue	44490564	35638972	62,66,027.24
Total	53226692	42841507	75,48,990.10

Credit Card Customer Report

Q1

Q2

Q3

Q4

M

F

Week Start Date

All

55M



Revenue

7.84M



Interest Earned

576M



Income

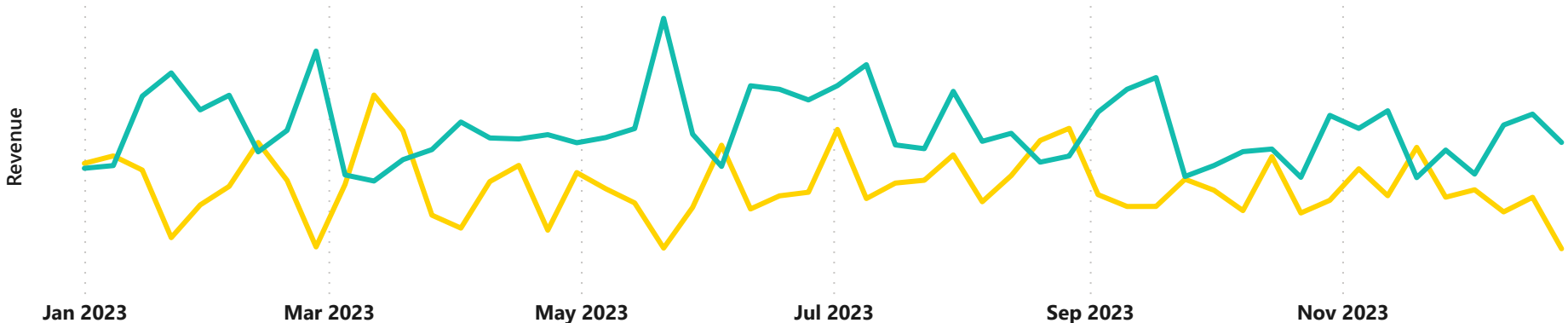
3.19



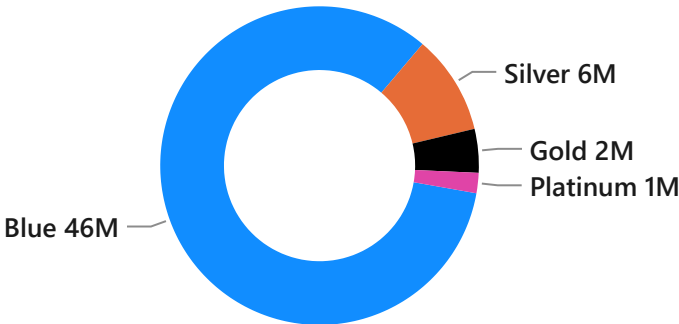
Satisfaction...

Customer_Job	Income	Revenue	Interest Earned
Blue-collar	72262158	6904279	9,52,800.57
Businessman	186959919	17387832	25,39,390.31
Govt	88773989	8111701	11,60,016.37
Retirees	48675030	4535184	6,30,359.24
Selfemployed	75313288	8261758	11,19,741.81
Total	575914439	55315410	78,43,382.23

Revenue By Week



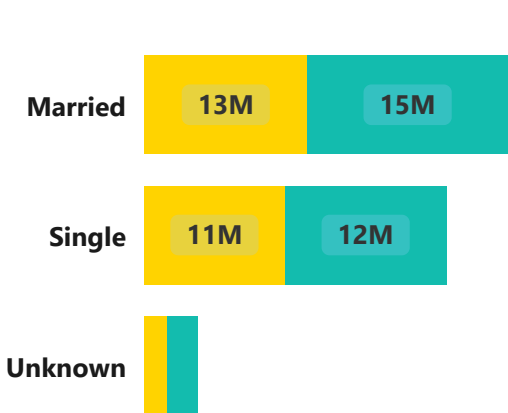
Revenue by Card Category



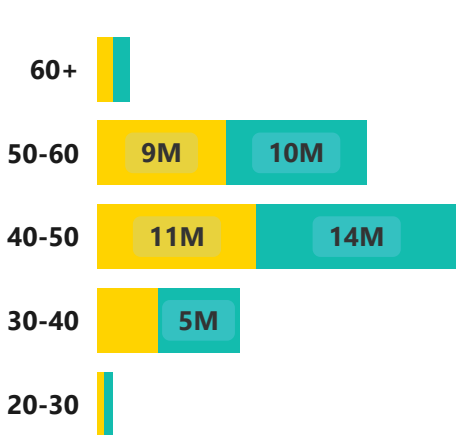
Revenue By Income Group



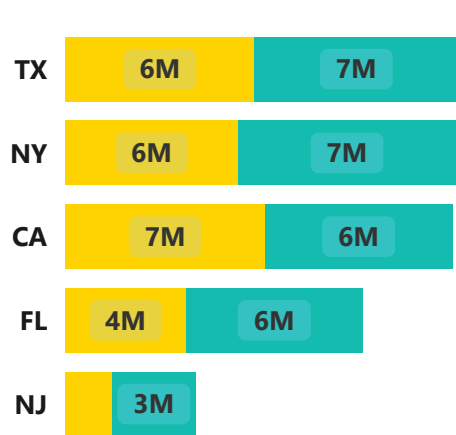
Revenue By Marital Status



Revenue By Age Group



Revenue By State



Revenue By Dependent

