

City

All

Month

☐ January

☐ February

☐ March

☐ April

☐ May

☐ June

☐ July

Day

☐ Sunday


☐ Monday

☐ Tuesday

☐ Wednesday


☐ Thursday

☐ Friday




SALES DASHBOARD

2019




34,492.04K

REVENUE




209.08K

SALES QTY



58.83%

PROFIT MARGIN



Product

All

