

HR Dashboard

Full Insight

Total Employees

1,470

Male

882

60%

Female

588

40%

Due for promotion

72

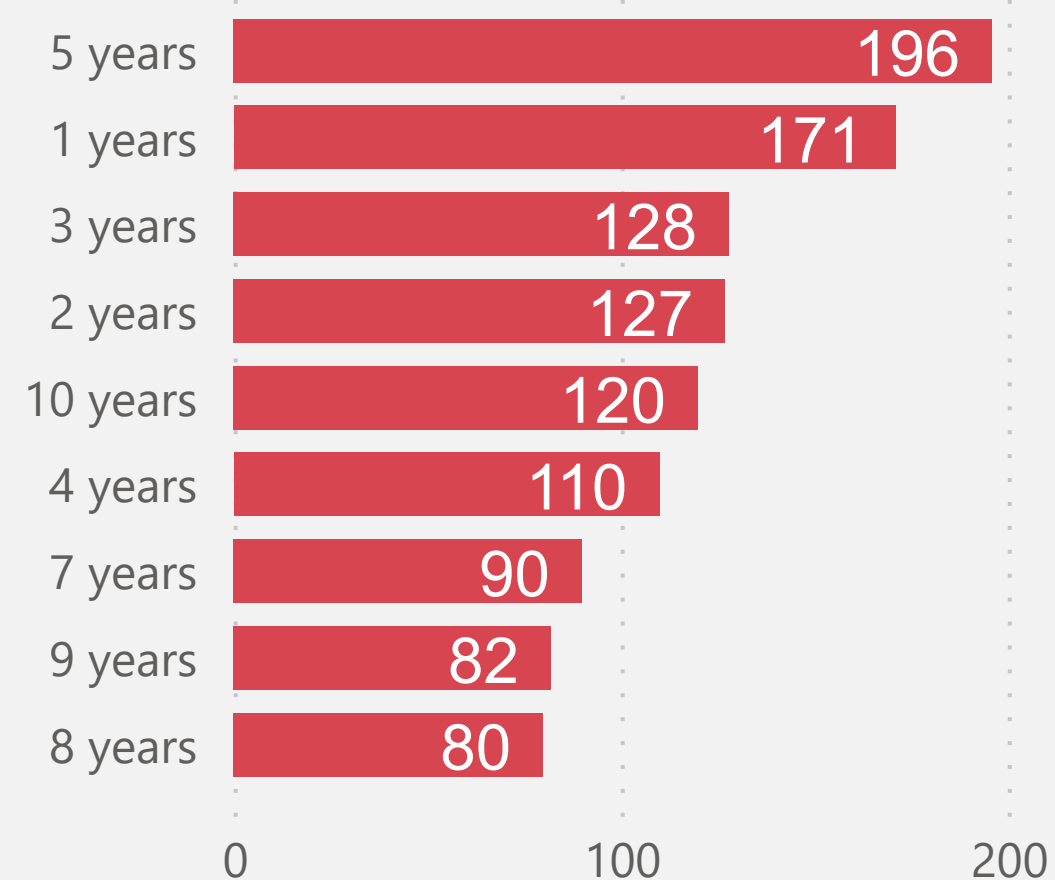
4.9%

Not due for promotion

1,398

95.1%

Service Years



On services

1,353

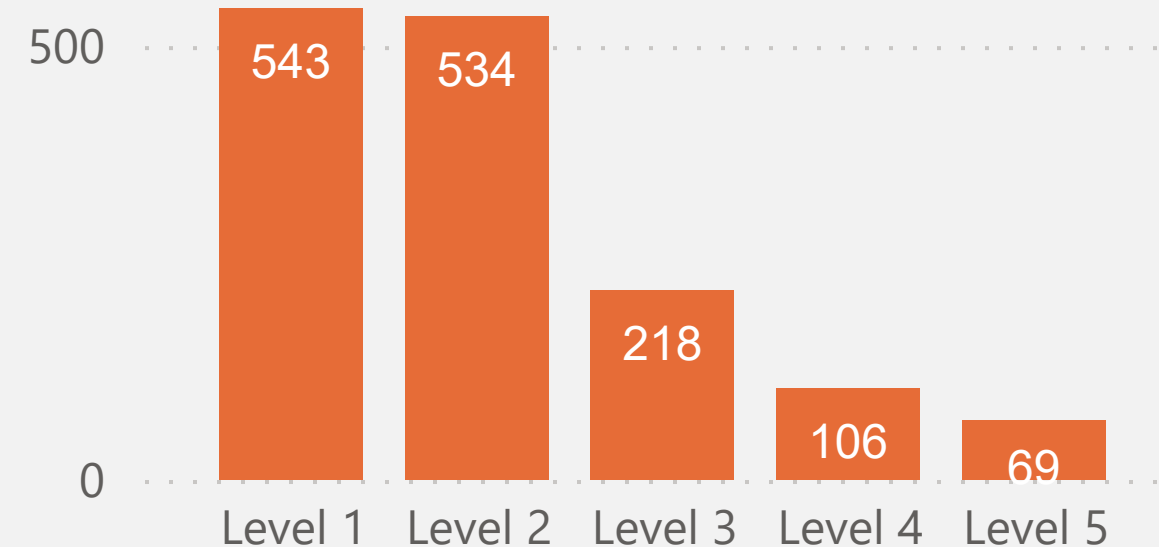
92.0%

Retrenched

117

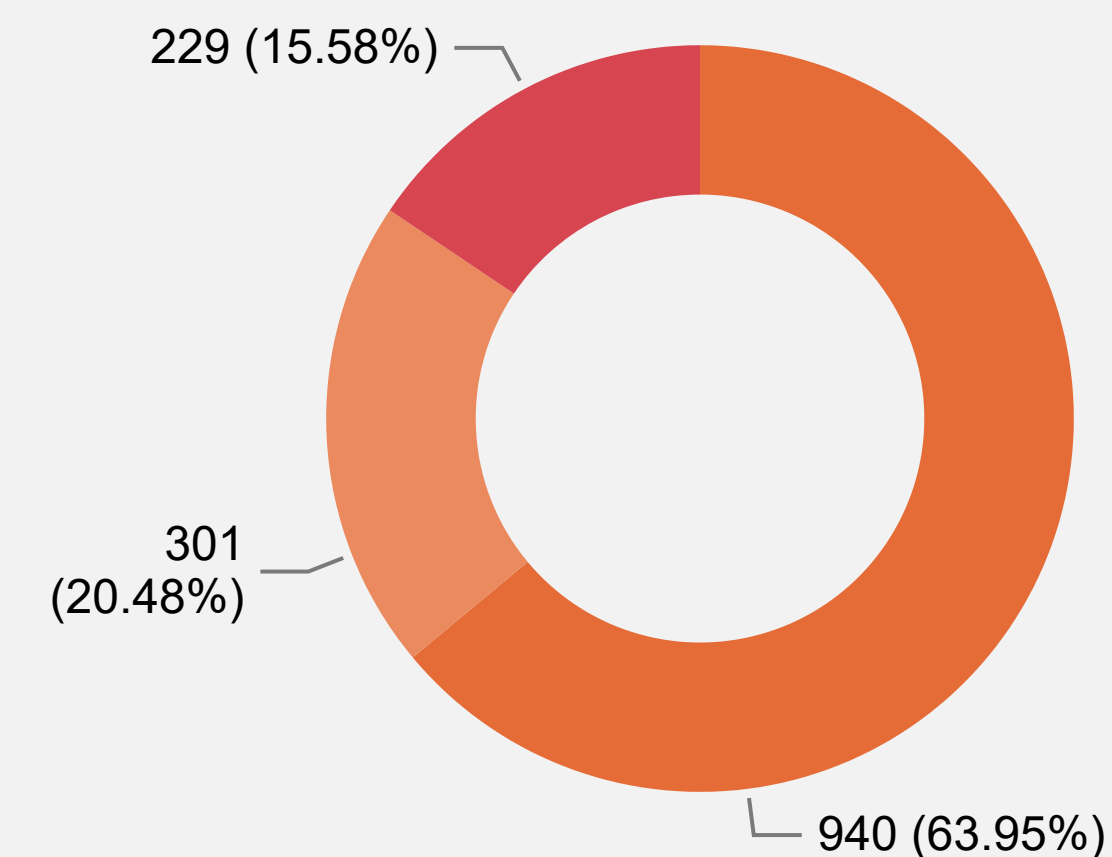
8.0%


Job Levels



Distance Status

● Close ● Moderate ● Very far





HR Dashboard

Full Insight

Total Employees

1,470

Male

882
60%


Female

588
40%

Employee_Name	Promotion Due
Adelaide L Harrop	1
Aiko Blossom	1
Alexis Q Grose	1
Aliza X Sammons	1
America V Lobel	1
Amiee Z Chaffins	1
Andrew Detweiler	1
Brendon E Mone	1
Buck H Rancourt	1
Candelaria Zajicek	1
Carlotta T Ryles	1
Carmelia E Bergeron	1
Carolyn T Loya	1
Carolynn V Moynihan	1
Cecily D Houser	1
Celine Baskin	1
Christie Rodger	1
Clemente S Wiechmann	1
Deanna P Scoggin	1
Total	72

Employee_Name	Retrenched
Adalberto W Creek	1
Adelaide L Harrop	1
Alexis Q Grose	1
Allyn O Farrior	1
America V Lobel	1
Amiee Z Chaffins	1
Andrew Detweiler	1
Asa E Kunze	1
August C Navarette	1
Bell N Molinaro	1
Bennie E Manfredi	1
Benny S Brinker	1
Bernie M Kish	1
Brendon E Mone	1
Bridget D Spadaro	1
Buck H Rancourt	1
Cameron A Chamberland	1
Candelaria Q Zajicek	1
Candelaria Zajicek	1
Total	117

Those are the set of employees that would either need to be promoted or retired.






HR Dashboard

Full Insights

Total Employees


1,470

Male

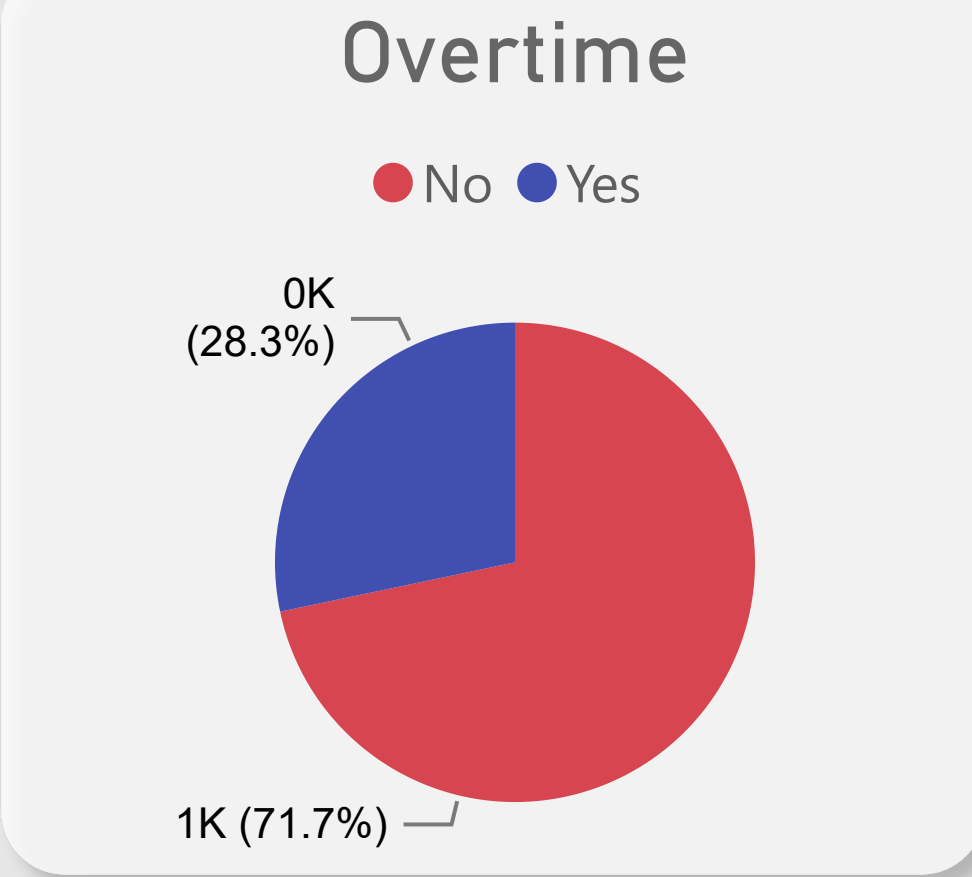
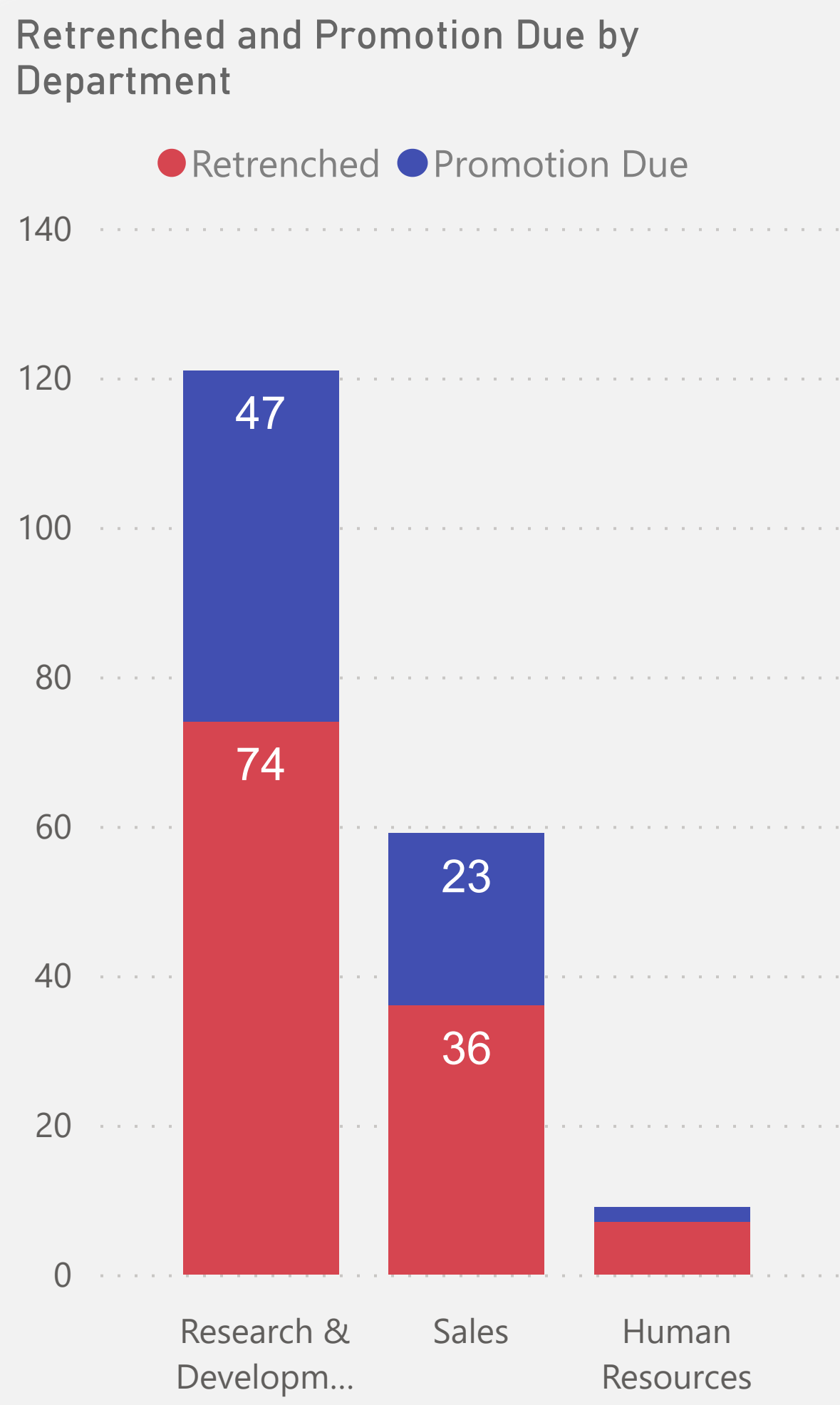
 882

60%

Female

 588

40%



High rating

15.4%

Low rating

84.6%

JobRole	Total Emp	Promotion Due	Retrenched
Manager	102	22	44
Research Director	80	8	20
Sales Executive	326	16	20
Healthcare Representative	131	16	13
Manufacturing Director	145	4	9
Laboratory Technician	259	3	5
Research Scientist	292	3	5
Human Resources	52		1
Sales Representative	82		0
Total	1,470	72	117