

TEST COMPLIANCE REPORT

Online Placements information gathering system

Version 1.0 approved

Prepared by:-

Divyansh Vijayvargia(20CS30016)

Mehul Chaturvedi(20CS30032)

Saras Umakant Pantulwar(20CS30046)

IIT Kharagpur

TABLE OF CONTENTS

1	UNIT TESTING		Pg.No.
1.1	STUDENT		3
	1.1.1	sign_in()	3
	1.1.2	log_in()	4
	1.1.3	make_resume()	6
	1.1.4	upload_resume()	7
	1.1.5	request_alumni()	8
	1.1.6	apply_company()	9
1.2	ALUMNI		10
	1.2.1	sign_in()	10
	1.2.2	log_in()	12
	1.2.3	view_resume()	14
	1.2.4	give_feedback()	15
1.3	INSTITUTE ADMIN		16
	1.3.1	sign_up()	16
	1.3.2	log_in()	16
	1.3.3	write_notification()	18
	1.3.4	company_verification()	19
1.4	COMPANY		20
	1.4.1	sign_up()	20
	1.4.2	log_in()	22
	1.4.3	request_verification()	9
	1.4.4	view_resume()	9
	1.4.5	apply()	9

1 . Unit testing

1.1 Student

1.1.1 Sign_up()

A.

INPUT:

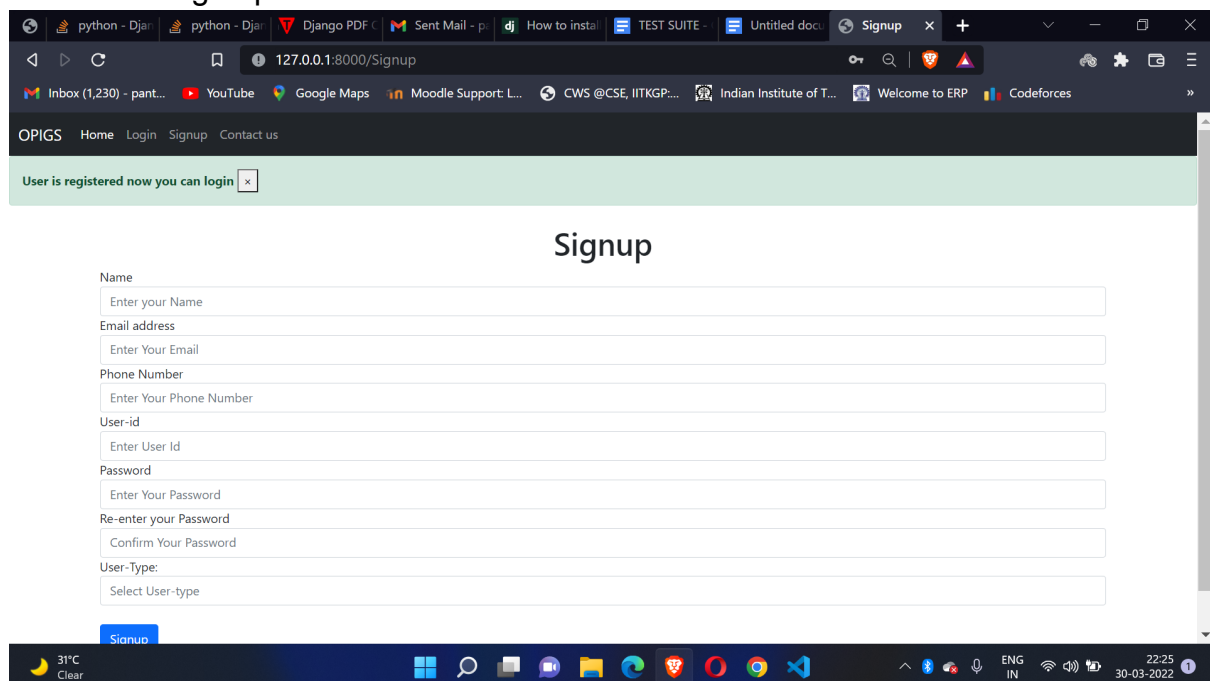
Signing up by filling in required details and email id that has not been already used.

EXPECTED OUTPUT:

Signing up by filling in required details and email id that has not been already used.

ACTUAL OUTPUT:

Successful sign up.



B.

INPUT:

Sign up by filling in the required details and email id that has been already used.

EXPECTED OUTPUT:

It shows the email id has been already used. Please sign up again

ACTUAL OUTPUT:

It shows the email id has been already used. Please sign up again

Username already exist! Please try some other username. ✕

Signup

Name
Enter your Name

Email address
Enter Your Email

Phone Number
Enter Your Phone Number

User-id
Enter User Id

Password
Enter Your Password

Re-enter your Password
Confirm Your Password

User-Type:
Select User-type

[Signup](#)

1.1.2 Log_in()

A.

INPUT:

Trying to log in with an id that does not exist

EXPECTED OUTPUT:

It show wrong id/password login page is again displayed

ACTUAL OUTPUT:

It show wrong id/password login page is again displayed

Passwords/User_Id didn't matched!! ✕

Login

User id
Enter User id

Password
Enter your password

User-Type:
Select User-type

[Login](#)

B.

INPUT:

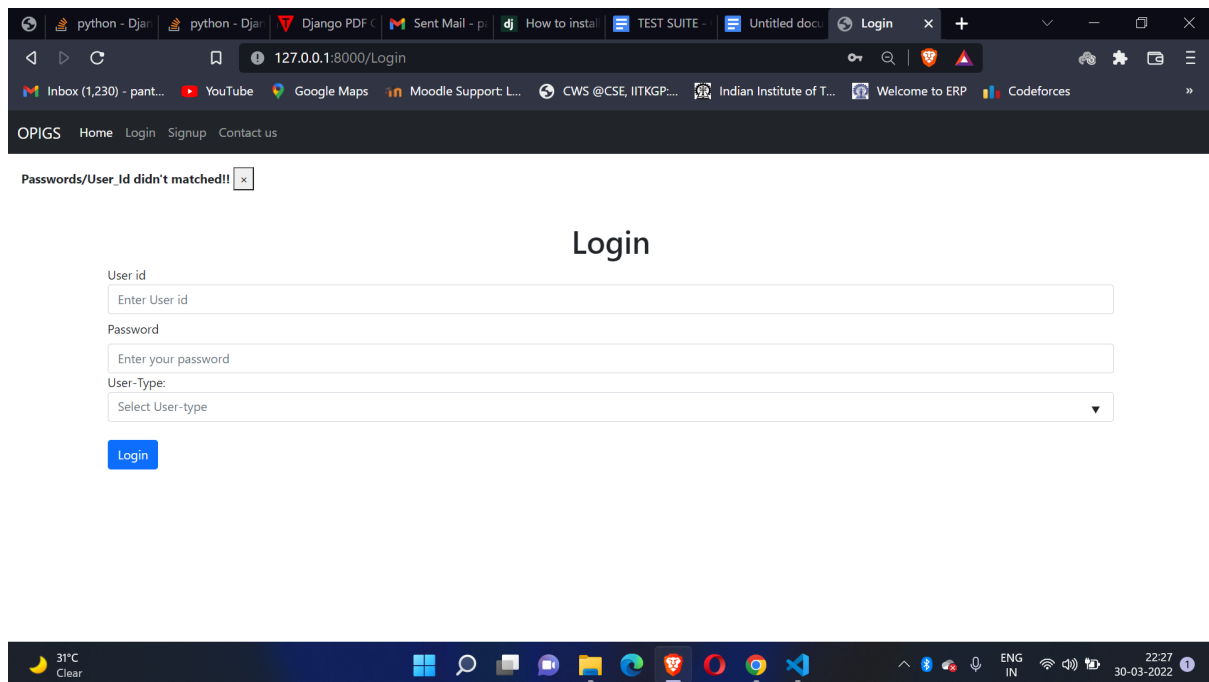
Trying to log in with the wrong password

EXPECTED OUTPUT:

It shows wrong id/password login page is again displayed

ACTUAL OUTPUT:

It shows wrong id/password login page is again displayed



C.

INPUT:

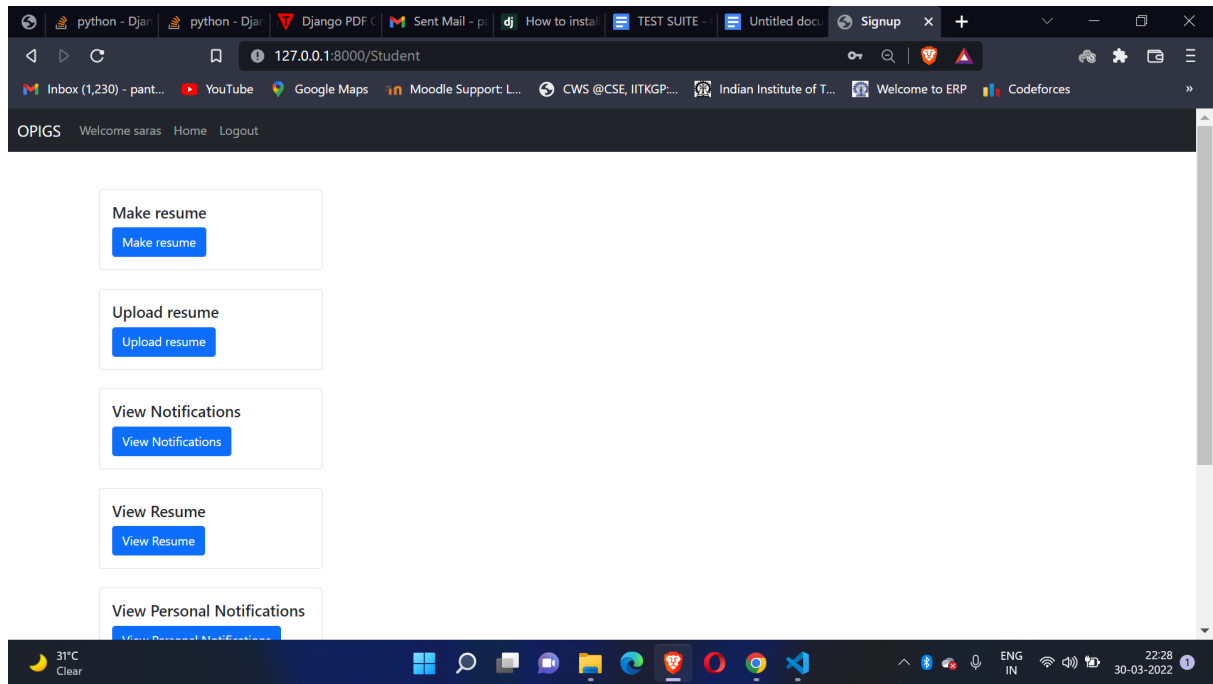
Trying to log in with correct id and correct password

EXPECTED OUTPUT:

Successful login leads to a dashboard where user can see hi or her notifications and tasks

ACTUAL OUTPUT:

Successful login leads to a dashboard where user can see his or her notifications and tasks



1.1.3 Make_resume()

A.

INPUT:

All the required details for the resume are known and the user asks to create a resume for him/her.

EXPECTED OUTPUT:

The resume of the student is created and a message is printed, "Resume created successfully".

ACTUAL OUTPUT:

The resume of the person is successfully created in pdf format.

The screenshot displays a web application interface for creating a resume. The browser window shows the URL `127.0.0.1:8000/Make_resume`. The page has a dark navigation bar with links like 'OPIGS', 'Home', 'Notifications', and 'Logout'. The main content area is titled 'Make Resume' and contains four input fields: 'Department' with the value 'cse', 'Cgpa' with '8.9', 'Prior projects or internship experience' with 'Online Medical Store', and 'Skills' with 'C++, C, Java'. A blue 'Submit' button is located below the skills field. The Windows taskbar at the bottom indicates the system date as 30-03-2022 and the time as 22:45.

1.1.4 Upload_resume()

A.

INPUT:

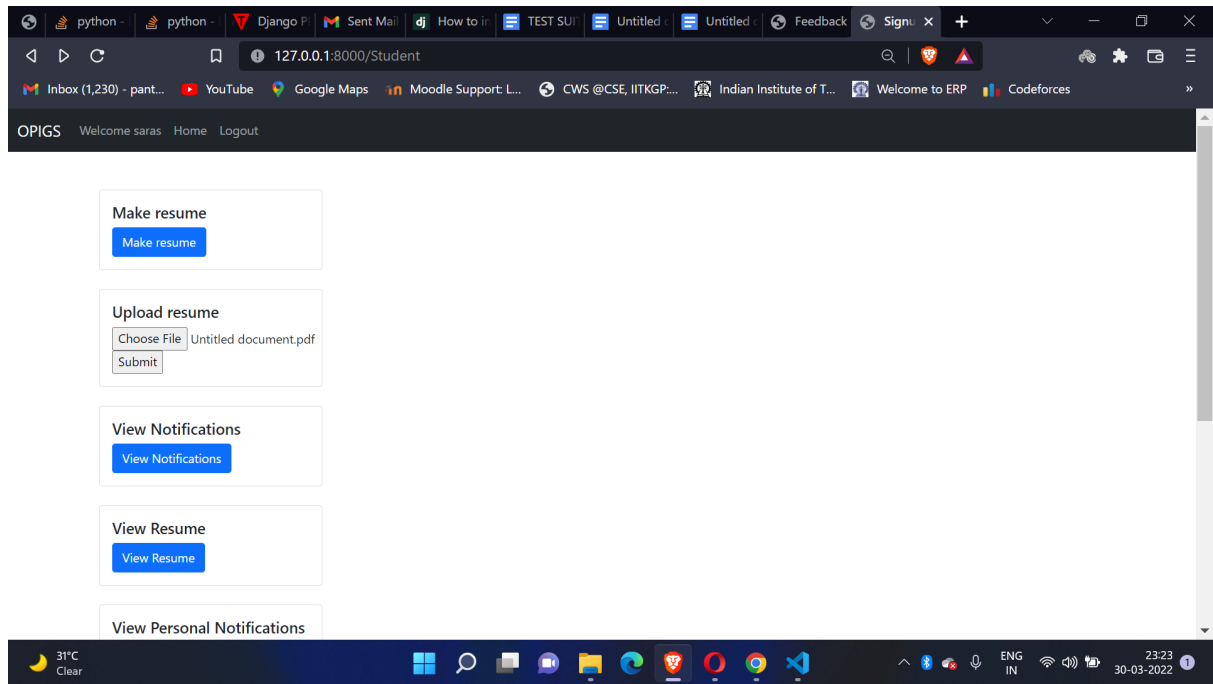
The student tries to upload a resume in the correct format (of file), and the file size is also within the limit.

EXPECTED OUTPUT:

Resume successfully uploaded and now user can see their resume on the dashboard.

ACTUAL OUTPUT:

Resume successfully uploaded and now user can see their resume on the dashboard.



1.1.5 request_alumini()

A.

INPUT:

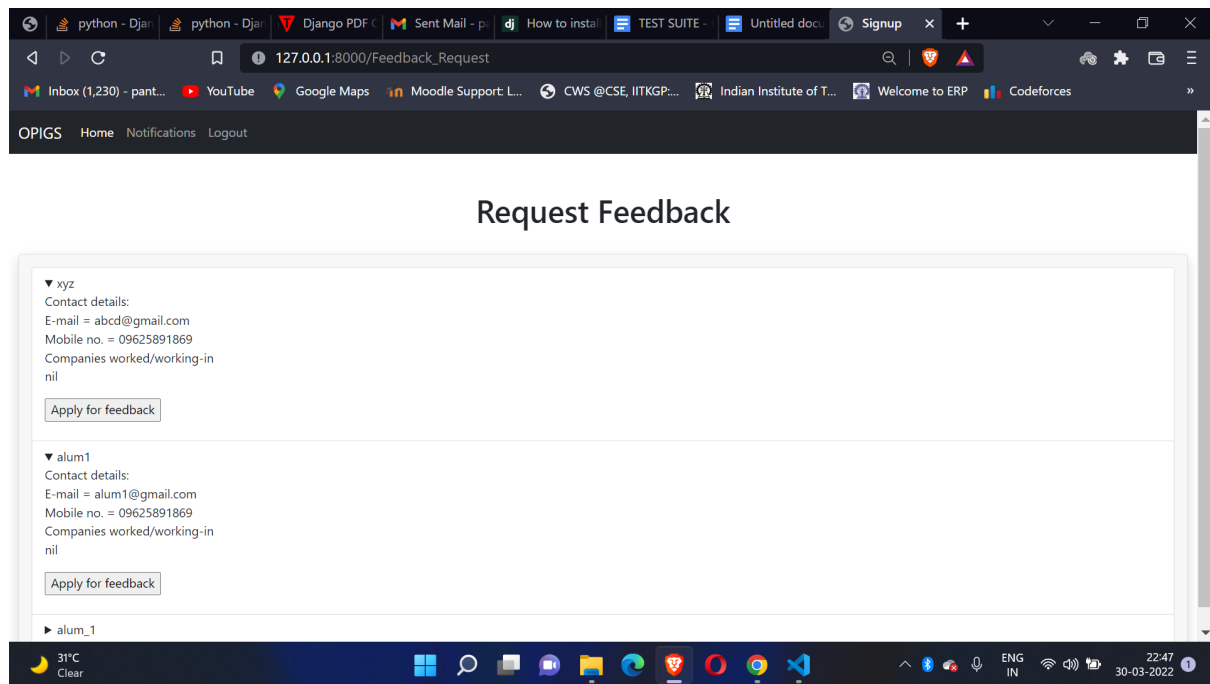
Student applies to some alumni from a list.

EXPECTED OUTPUT:

The request of the student is sent to the particular alumnus along with the resume.

ACTUAL OUTPUT:

The request of the student is sent to the particular alumnus along with the resume.



1.1.6 apply_company()

A.

INPUT:

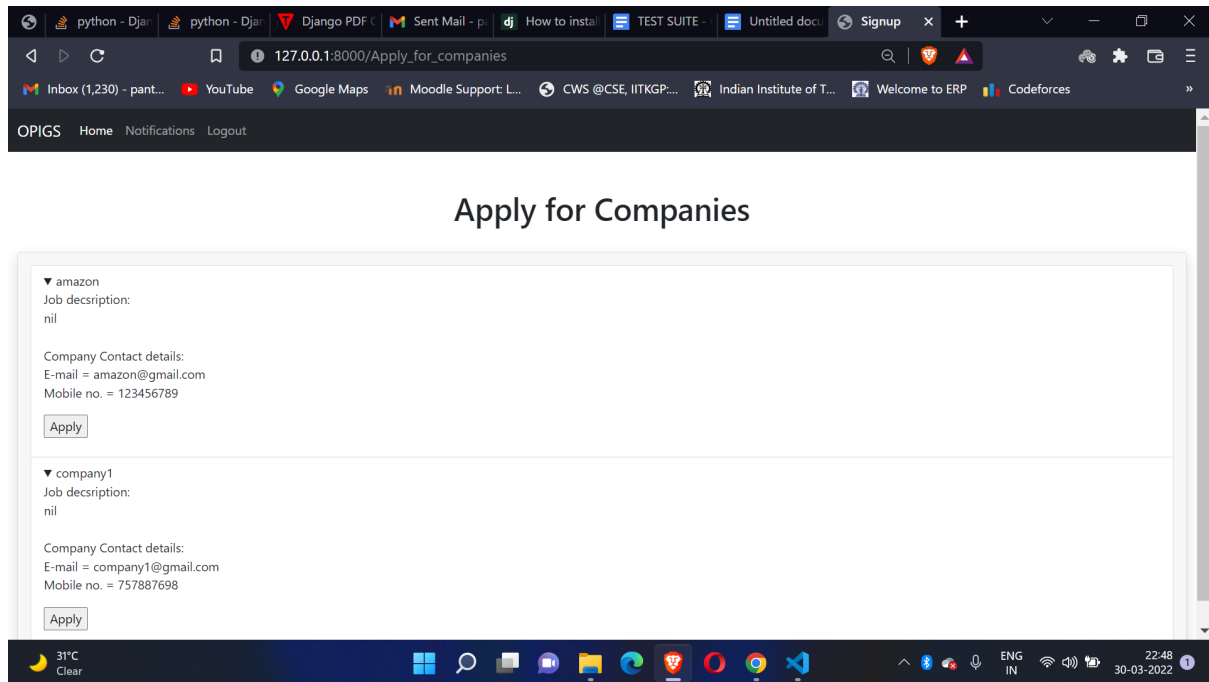
The student chooses few companies to apply to.

EXPECTED OUTPUT:

Notification regarding this is sent to the company.

ACTUAL OUTPUT:

Notification regarding this is sent to the company.



1.2 ALUMNI

1.2.1 sign_up()

A.

INPUT:

Signing up by filling in required details and email id that has not been already used.

EXPECTED OUTPUT:

Signing up by filling in required details and email id that has not been already used.

ACTUAL OUTPUT:

Successful sign up.

python - Djar python - Djar Django PDF Sent Mail - p dj How to instal TEST SUITE Untitled docu Signup x +

127.0.0.1:8000/Signup

Inbox (1,230) - pant... YouTube Google Maps Moodle Support: L... CWS @CSE, IITKGP... Indian Institute of T... Welcome to ERP Codeforces

OPIGS Home Login Signup Contact us

User is registered now you can login x

Signup

Name
Enter your Name

Email address
Enter Your Email

Phone Number
Enter Your Phone Number

User-id
Enter User Id

Password
Enter Your Password

Re-enter your Password
Confirm Your Password

User-Type:
Select User-type

Signup

31°C Clear

22:25 30-03-2022

B.

INPUT:

Sign up by filling in the required details and email id that has been already used.

python - Djar python - Djar Django PDF Sent Mail - p dj How to instal TEST SUITE Untitled docu Signup x +

127.0.0.1:8000/Signup

Inbox (1,230) - pant... YouTube Google Maps Moodle Support: L... CWS @CSE, IITKGP... Indian Institute of T... Welcome to ERP Codeforces

Username already exist! Please try some other username. x

Signup

Name
Enter your Name

Email address
Enter Your Email

Phone Number
Enter Your Phone Number

User-id
Enter User Id

Password
Enter Your Password

Re-enter your Password
Confirm Your Password

User-Type:
Select User-type

Signup

31°C Clear

22:31 30-03-2022

EXPECTED OUTPUT:

It shows the email id has been already used. Please sign up again

ACTUAL OUTPUT:

It shows the email id has been already used. Please sign up again

A.

INPUT:

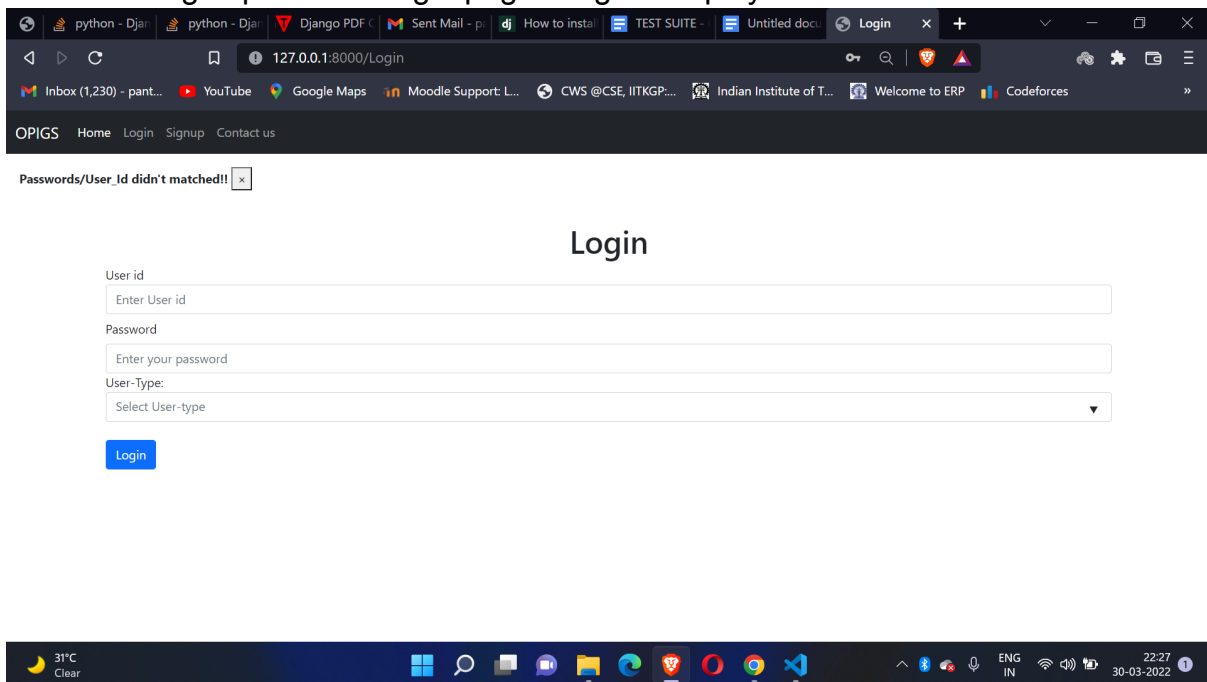
Trying to log in with an id that does not exist

EXPECTED OUTPUT:

It show wrong id/password login page is again displayed

ACTUAL OUTPUT:

It show wrong id/password login page is again displayed



B.

INPUT:

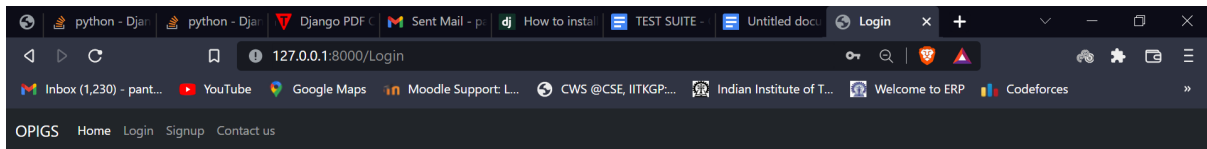
Trying to log in with the wrong password

EXPECTED OUTPUT:

It shows wrong id/password login page is again displayed

ACTUAL OUTPUT:

It shows wrong id/password login page is again displayed



C.

INPUT:

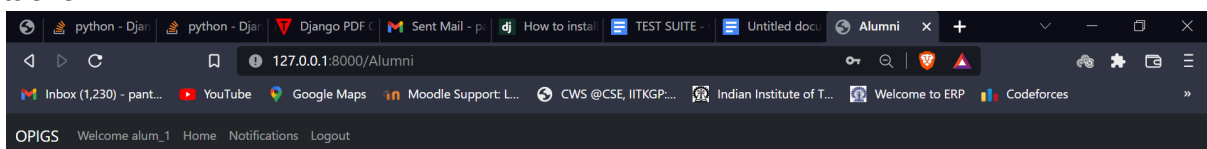
Trying to log in with correct id and correct password

EXPECTED OUTPUT:

Successful login leads to a dashboard where user can see hi or her notifications and tasks

ACTUAL OUTPUT:

Successful login leads to a dashboard where user can see hi or her notifications and tasks



1.2.3 view_resume()

A.

INPUT:

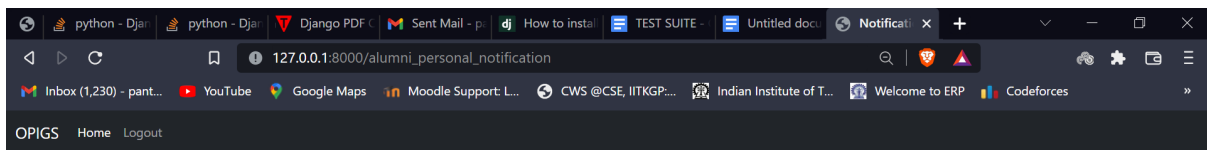
There are no requests from students to the Alumni

EXPECTED OUTPUT:

No notifications shown on the dashboard.

ACTUAL OUTPUT:

No notifications shown on the dashboard.



Notice Board

Check back later!! No notifications



B.

INPUT:

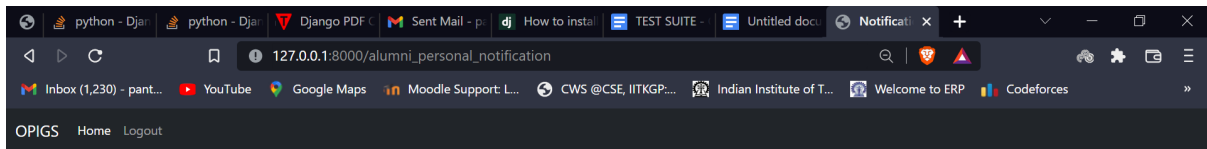
Alumni have a few requests from students for resume feedback.

EXPECTED OUTPUT:

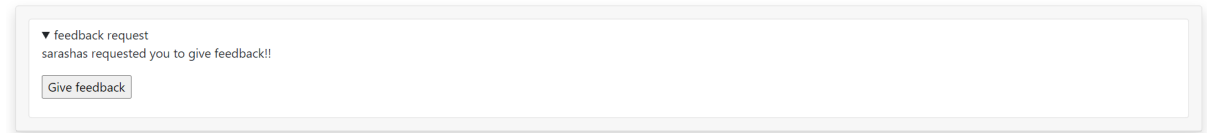
Users will have an option to view the resume of the students who requested.

ACTUAL OUTPUT:

Users will have an option to view the resume of the students who requested.



Notice Board



1.2.4 give_feedback()

A.

INPUT:

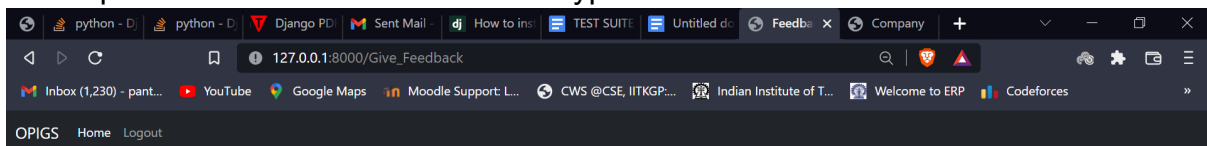
After viewing the resume alumni give the feedback.

EXPECTED OUTPUT:

It will open a window where alumni can type their feedbacks

ACTUAL OUTPUT:

It will open a window where alumni can type their feedbacks



Give Feedback

Write your Feedback :



1.3 INSTITUTE ADMIN

1.3.1 sign_up()

A.

INPUT:

Institute admin sign ups as superuser.

EXPECTED OUTPUT:

Signs up as superuser.

ACTUAL OUTPUT:

Successful sign up.

1.3.2 Log_in()

A.

INPUT:

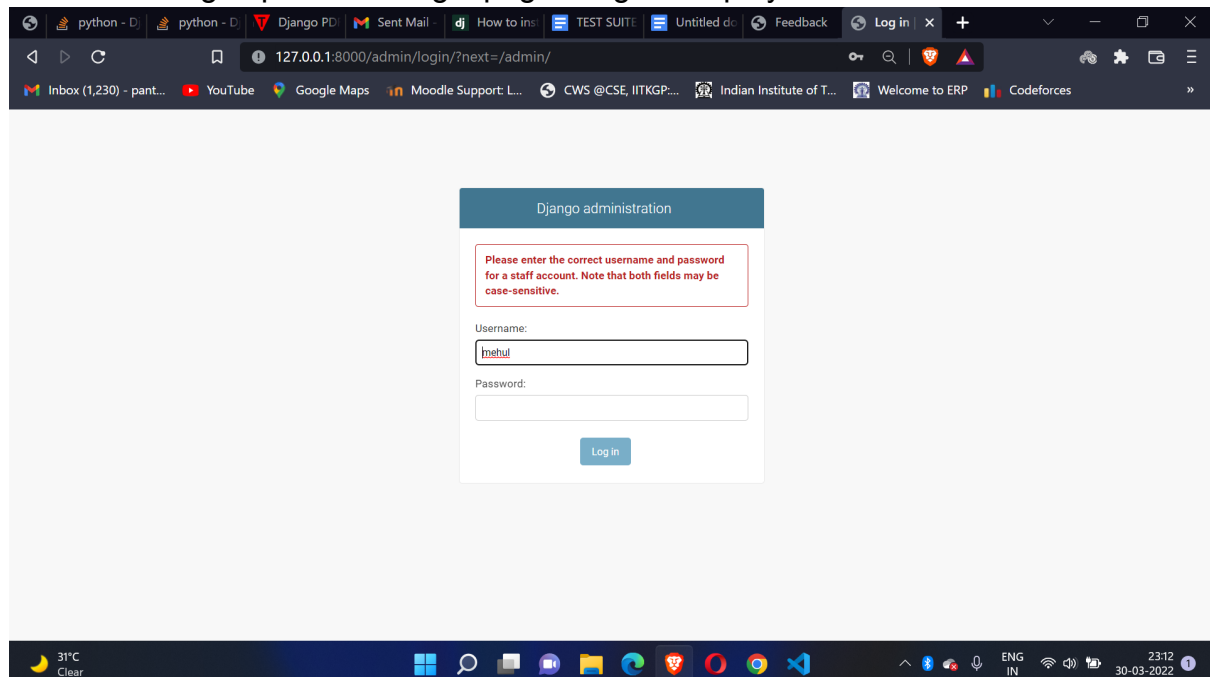
Trying to log in with an id that does not exist

EXPECTED OUTPUT:

It shows wrong id/password login page is again displayed

ACTUAL OUTPUT:

It shows wrong id/password login page is again displayed



B.

INPUT:

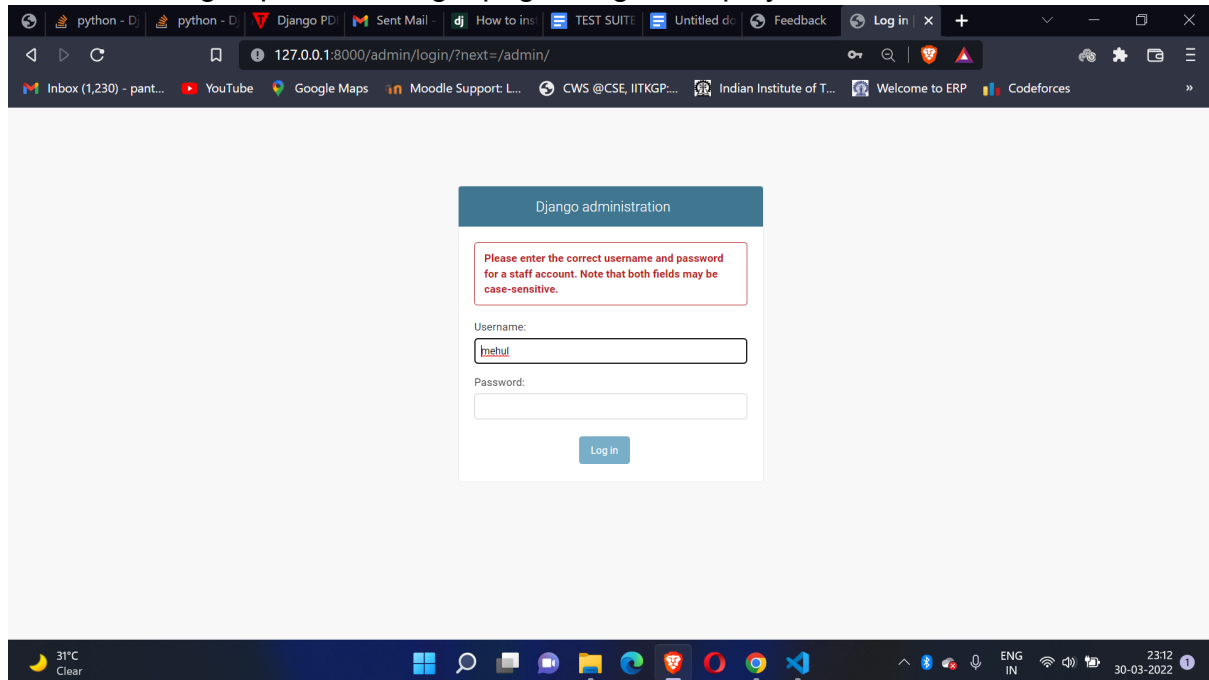
Trying to log in with the wrong password

EXPECTED OUTPUT:

It shows wrong id/password login page is again displayed

ACTUAL OUTPUT:

It shows wrong id/password login page is again displayed



C.

INPUT:

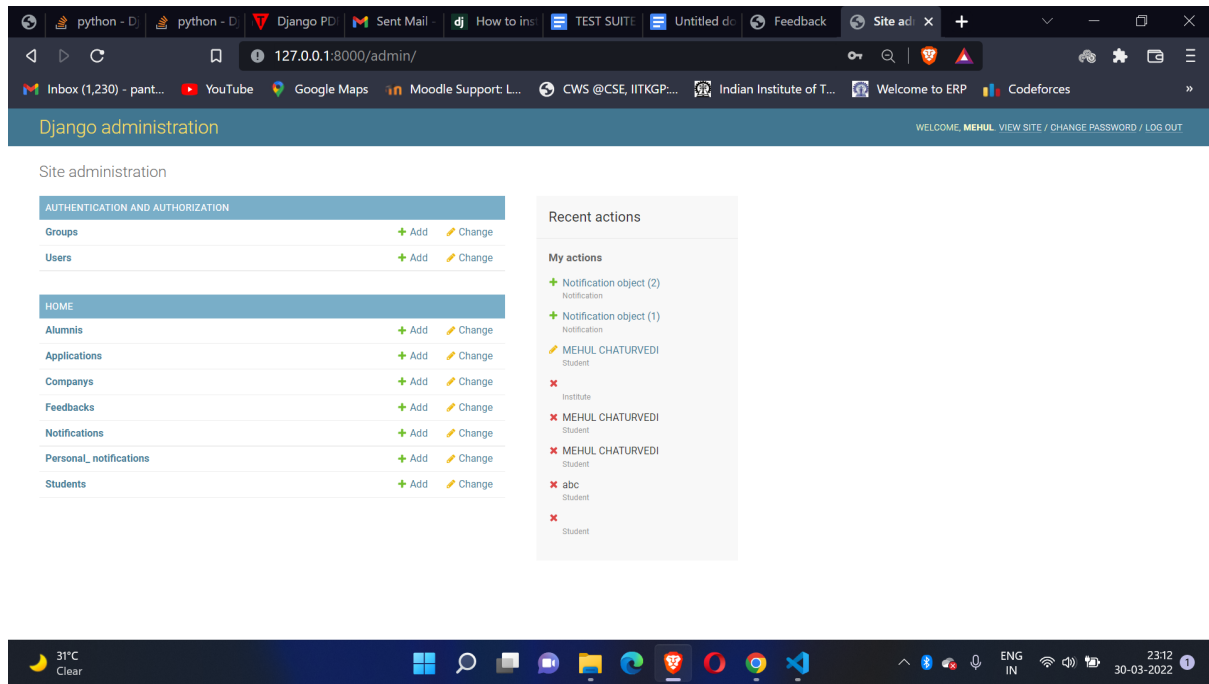
Trying to log in with correct id and correct password

EXPECTED OUTPUT:

Logs in successfully.

ACTUAL OUTPUT:

Logs in successfully.



1.3.3 write_notification

A.

INPUT:

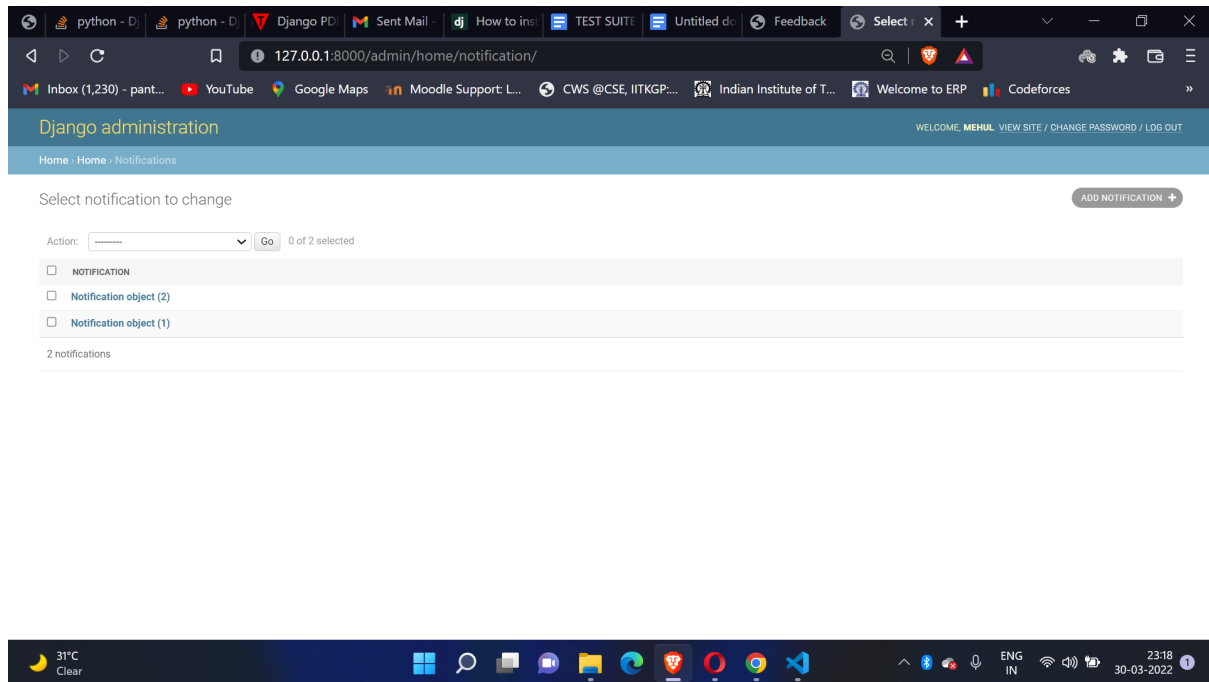
Institute admin has a notification pending and approves them.

EXPECTED OUTPUT:

The notification is displayed and users of all types can see the notification.

ACTUAL OUTPUT:

The notification is displayed and users of all types can see the notification.



B.

INPUT:

Institute admin does not have any pending notification.

EXPECTED OUTPUT:

Message:

“No pending requests related to notification”.

ACTUAL OUTPUT:

Message:

“No pending requests related to notification”.

1.3.4 company_verification()

A.

INPUT:

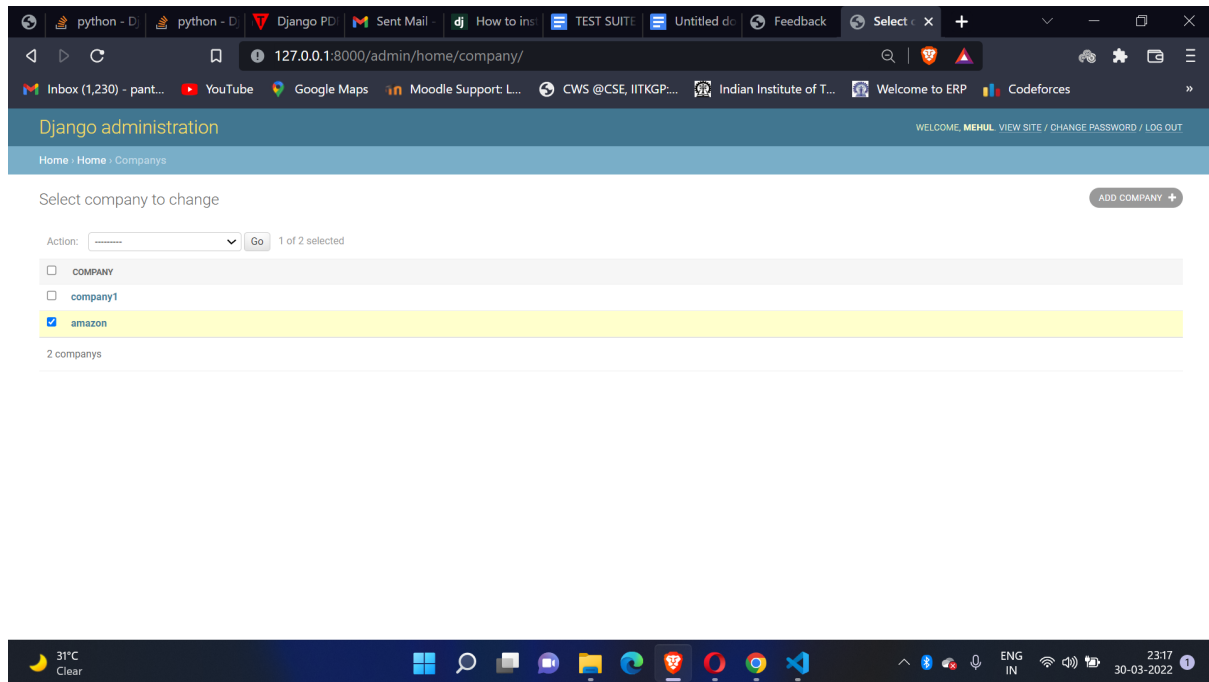
Institute admin has a pending request from a company and the institute approves them.

EXPECTED OUTPUT:

The company is approved and now the company can apply for placements.

ACTUAL OUTPUT:

The company is approved and now the company can apply for placements.



1.4 COMPANY

1.4.1 Sign_up()

A.

INPUT:

Signing up by filling in required details and email id that has not been already used.

EXPECTED OUTPUT:

Signing up by filling in required details and email id that has not been already used.

ACTUAL OUTPUT:

Successful sign up.

python - Django python - Django Django PDF Sent Mail How to install TEST SUITE Untitled docu Signup

127.0.0.1:8000/Signup

Inbox (1,230) - pant... YouTube Google Maps Moodle Support: L... CWS @CSE, IITKGP... Indian Institute of T... Welcome to ERP Codeforces

OPIGS Home Login Signup Contact us

User is registered now you can login

Signup

Name
Enter your Name

Email address
Enter Your Email

Phone Number
Enter Your Phone Number

User-id
Enter User Id

Password
Enter Your Password

Re-enter your Password
Confirm Your Password

User-Type:
Select User-type

Signup

31°C Clear 22:25 30-03-2022

B.

INPUT:

Sign up by filling in the required details and email id that has been already used.

python - Django python - Django Django PDF Sent Mail How to install TEST SUITE Untitled docu Signup

127.0.0.1:8000/Signup

Inbox (1,230) - pant... YouTube Google Maps Moodle Support: L... CWS @CSE, IITKGP... Indian Institute of T... Welcome to ERP Codeforces

Username already exist! Please try some other username.

Signup

Name
Enter your Name

Email address
Enter Your Email

Phone Number
Enter Your Phone Number

User-id
Enter User Id

Password
Enter Your Password

Re-enter your Password
Confirm Your Password

User-Type:
Select User-type

Signup

31°C Clear 22:31 30-03-2022

EXPECTED OUTPUT:

It shows the email id has been already used. Please sign up again

ACTUAL OUTPUT:

It shows the email id has been already used. Please sign up again

C.

INPUT:

Signing up without filling in the required details

EXPECTED OUTPUT:

Details are missing. Please sign up again.

ACTUAL OUTPUT:

Details are missing. Please sign up again.

1.4.2 Log_in()

A.

INPUT:

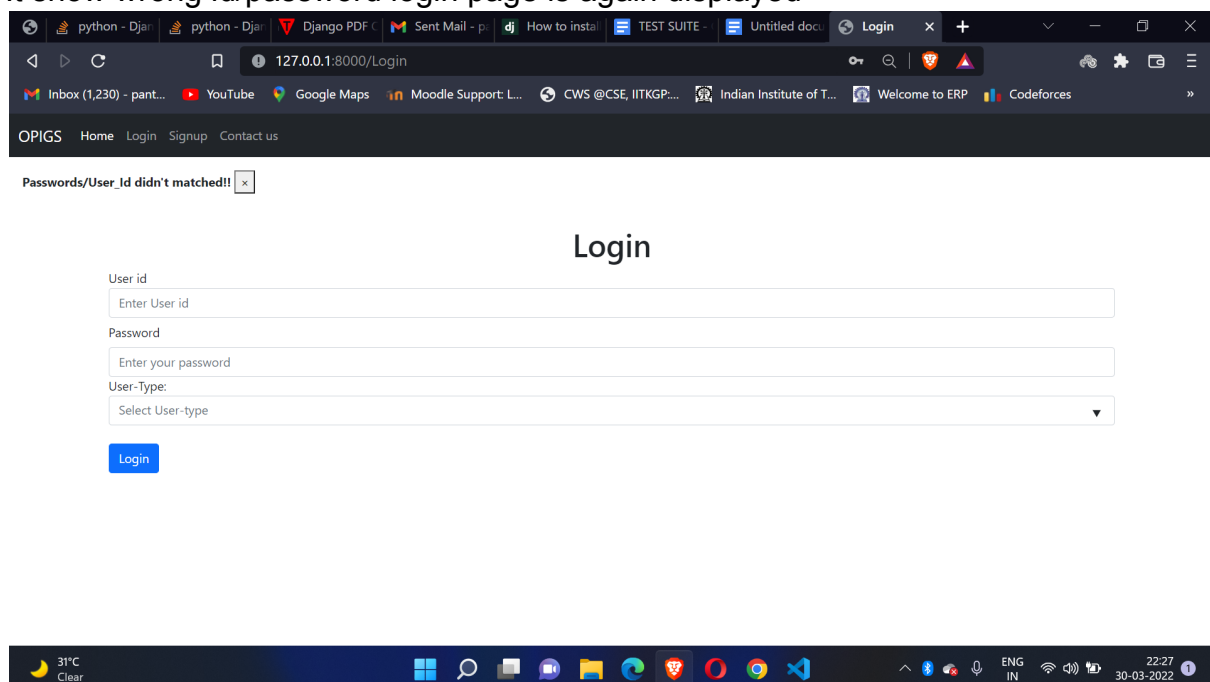
Trying to log in with an id that does not exist

EXPECTED OUTPUT:

It show wrong id/password login page is again displayed

ACTUAL OUTPUT:

It show wrong id/password login page is again displayed



B.

INPUT:

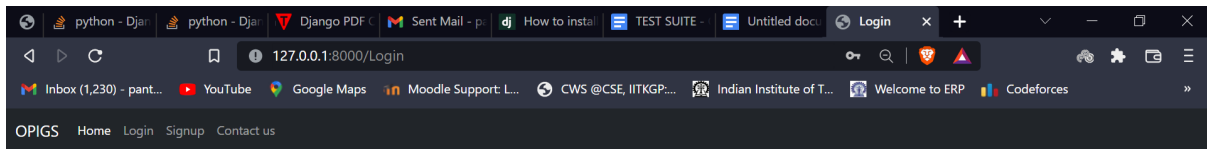
Trying to log in with the wrong password

EXPECTED OUTPUT:

It shows wrong id/password login page is again displayed

ACTUAL OUTPUT:

It shows wrong id/password login page is again displayed



C.

INPUT:

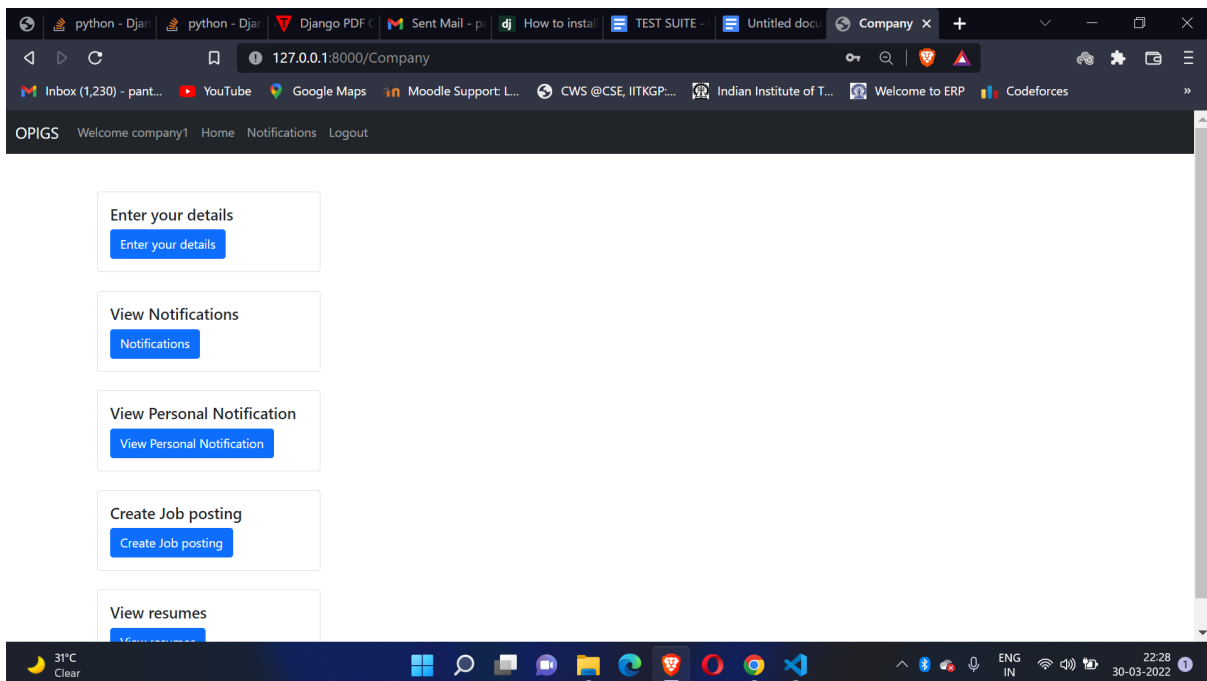
Trying to log in with correct id and correct password

EXPECTED OUTPUT:

Successful login leads to a dashboard where user can see hi or her notifications and tasks

ACTUAL OUTPUT:

Successful login leads to a dashboard where user can see hi or her notifications and tasks



1.4.3 request_verification()

A.

INPUT:

Company requests for verification to the institute admin.

EXPECTED OUTPUT:

The request for verification is sent to the institute admin.

ACTUAL OUTPUT:

The request for verification is sent to the institute admin.

1.4.4 view_resume()

A.

INPUT:

Company searches for student resumes.

EXPECTED OUTPUT:

They can select the students and view their resumes.

ACTUAL OUTPUT:

They can select the students and view their resumes.

1.4.5 apply()

A.

INPUT:

Company has applied for the recruitment process.

EXPECTED OUTPUT:

Its notification is sent to the students.

ACTUAL OUTPUT:

Its notification is sent to the students.