

Cucumber Report

4/11/2025, 11:34:18 pm

Start : Nov 04, 11:34:02.220 pm

End : Nov 04, 11:34:13.787 pm

Duration : 11.567 s

Features

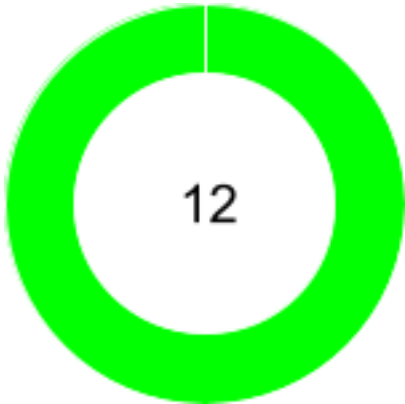
Scenarios

Steps

PASSED - 1
FAILED - 0
SKIPPED - 0

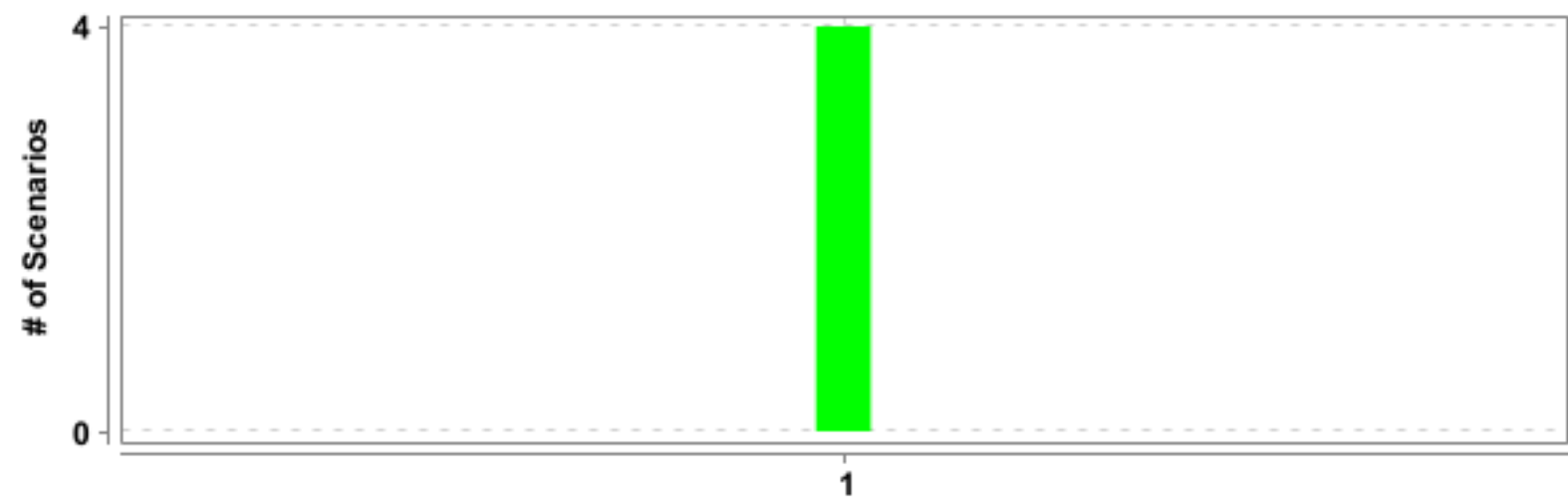
PASSED - 4
FAILED - 0
SKIPPED - 0

PASSED - 12
FAILED - 0
SKIPPED - 0

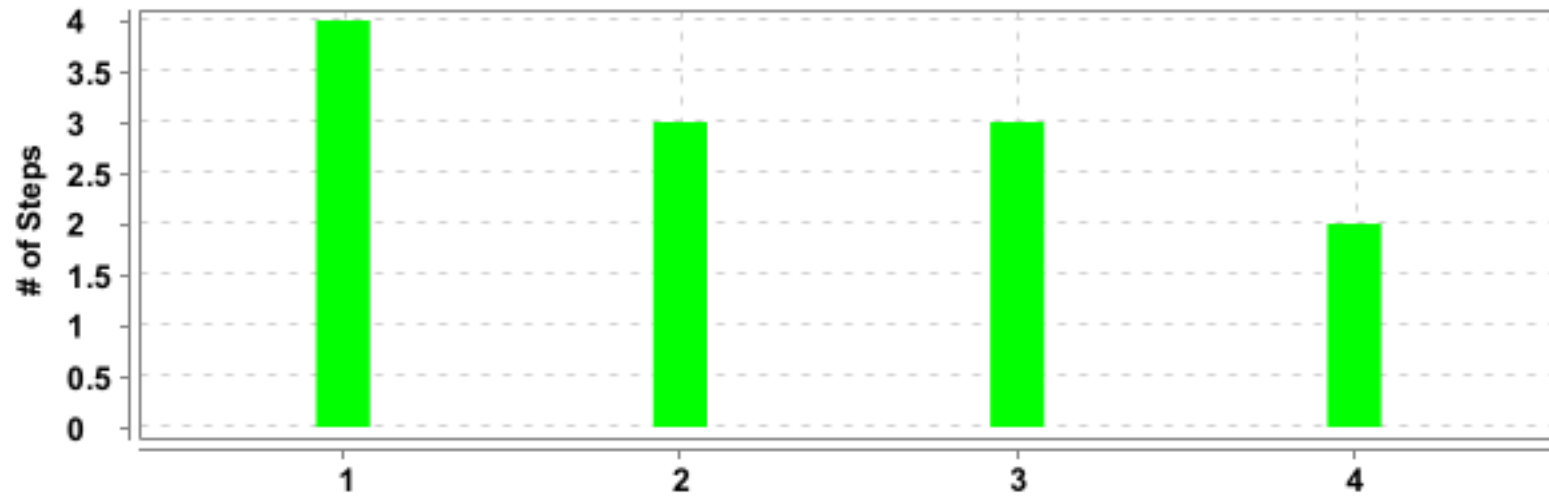


Feature		Scenario				Step			
Name	Duration	T	P	F	S	T	P	F	S
<u>API Test</u>	11.567 s	4	4	0	0	12	12	0	0

TAG	Scenario				Feature			
Name	T	P	F	S	T	P	F	S
@smoke	1	1	0	0	1	1	0	0
@regression	4	4	0	0	1	1	0	0
@get	1	1	0	0	1	1	0	0
@post	1	1	0	0	1	1	0	0
@put	1	1	0	0	1	1	0	0
@delete	1	1	0	0	1	1	0	0
@slow	1	1	0	0	1	1	0	0





#	Feature Name	T	P	F	S	Duration
1	<u>API Test</u>	4	4	0	0	11.567 s

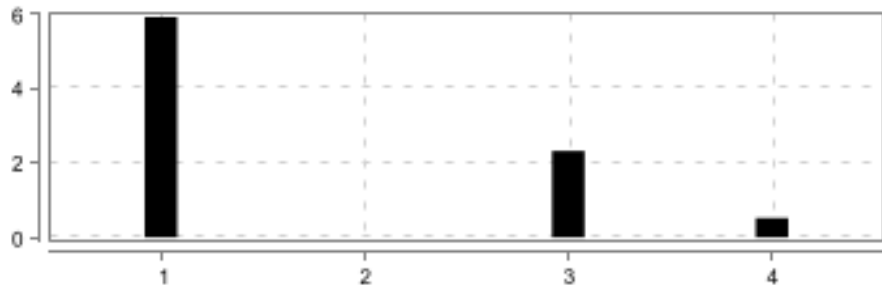



#	Feature Name	Scenario Name	T	P	F	S	Duration
1	API Test	Verify the status code and response of a GET request	4	4	0	0	8.855 s
2		Create a new resource using POST request	3	3	0	0	0.946 s
3		Update a resource using PUT request	3	3	0	0	0.883 s
4		Delete a resource using DELETE request	2	2	0	0	0.777 s

API Test

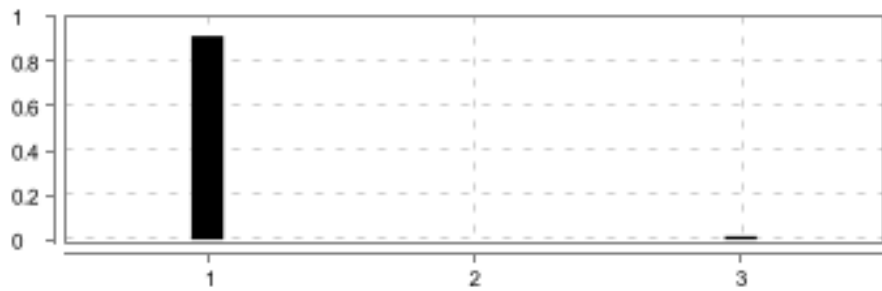

PASSED	DURATION - 11.567 s	Scenarios		Steps	
/ 11:34:02.220 pm // 11:34:13.787 pm /		Total - 4		Total - 12	
		Pass - 4		Pass - 12	
		Fail - 0		Fail - 0	
		Skip - 0		Skip - 0	

Verify the status code and response of a GET request

<div><div>PASSED</div><div>DURATION - 8.855 s</div></div>			<div>Steps</div> <div>Total - 4</div> <div>Pass - 4</div> <div>Fail - 0</div> <div>Skip - 0</div>	
/ 11:34:02.278 pm // 11:34:11.133 pm /				
API Test				
@smoke @regression @get				

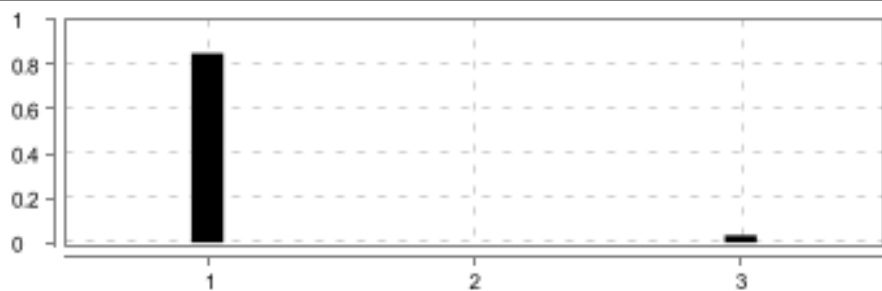

#	Step / Hook Details	Status	Duration
1	Given I send a GET request to "https://jsonplaceholder.typicode.com/posts/1"	PASSED	5.923 s
2	Then the response status code should be 200	PASSED	0.004 s
3	And the response should have "userId" with value 1	PASSED	2.327 s
4	And the response should have "body" with value quia et suscipit suscipit recusandae consequuntur expedita et cum reprehenderit molestiae ut ut quas totam nostrum rerum est autem sunt rem eveniet architecto	PASSED	0.521 s

Create a new resource using POST request

<div>PASSED</div> <div>DURATION - 0.946 s</div>			<div>Steps</div> <div>Total - 3</div> <div>Pass - 3</div> <div>Fail - 0</div> <div>Skip - 0</div>	
<div>/ 11:34:11.150 pm // 11:34:12.096 pm /</div>				
<div>API Test</div>				
<div>@post @regression</div>				

#	Step / Hook Details	Status	Duration
1	Given I send a POST request to "https://jsonplaceholder.typicode.com/posts" with body { "title": "foo", "body": "bar", "userId": 1 }	PASSED	0.915 s
2	Then the response status code should be 201	PASSED	0.000 s
3	And the response should have "title" with value "foo"	PASSED	0.015 s



Update a resource using PUT request

<div>PASSED</div>	<div>DURATION - 0.883 s</div>	<div></div>	<div><div>Steps</div><div>Total - 3</div><div>Pass - 3</div><div>Fail - 0</div><div>Skip - 0</div></div>	<div></div>
<div>/ 11:34:12.112 pm // 11:34:12.995 pm /</div>				
<div>API Test</div>				
<div>@put @regression</div>				

#	Step / Hook Details	Status	Duration
1	Given I send a PUT request to "https://jsonplaceholder.typicode.com/posts/1" with body { "id": 1, "title": "foo", "body": "bar", "userId": 1 }	PASSED	0.851 s

#	Step / Hook Details	Status	Duration
2	Then the response status code should be 200	PASSED	0.000 s
3	And the response should have "title" with value "foo"	PASSED	0.032 s

Delete a resource using DELETE request

PASSED	DURATION - 0.777 s		Steps Total - 2 Pass - 2 Fail - 0 Skip - 0	
/ 11:34:13.010 pm // 11:34:13.787 pm /				
API Test				
@delete @slow @regression				

#	Step / Hook Details	Status	Duration
1	Given I send a DELETE request to "https://jsonplaceholder.typicode.com/posts/1"	PASSED	0.777 s
2	Then the response status code should be 200	PASSED	0.000 s