

HR DASHBOARD

Apr-22

May-22

Jun-22

Jul-22

Aug-22

Sep-22

Oct-22

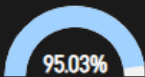
Nov-22

Dec-22

2.8%

Total Leave %

Attendance %

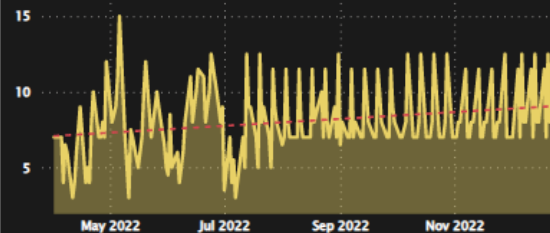


10.3%

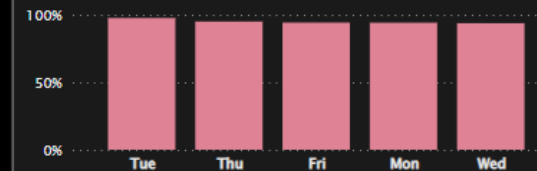
WFH %

Name	01 April 2022	04 April 2022	05 April 2022
Chris Frye	WFH	P	WFH
Ciara Allison	P	P	P
Cristofer Bernard	P	P	P
Dallas Weeks	P	P	P
Dean McLaughlin	P	P	P
Demarcus Gordon	P	P	P
Dominique Benjamin	P	P	P
Ella Roth	P	P	P
Emma Freeman	P	WFH	WFH
Esperanza Irwin	P	P	P
Faith Hamilton	P	P	P
Finnegan Gilbert	P	P	P
Grace Stone	P	P	P
Gregory Carr	WFH	WFH	WFH
Greta Horton	P	P	P
Gustavo Ritter	WFH	WFH	WFH
Hailee Fitzpatrick	P	P	ML
Hillary Kirk	P	P	P
Iris Woodard	P	P	P

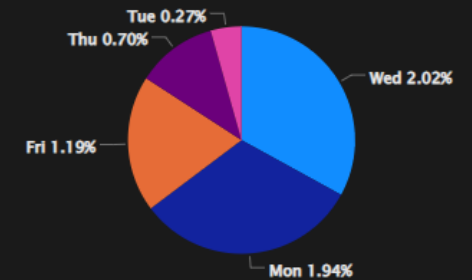
WFH by Date and Month



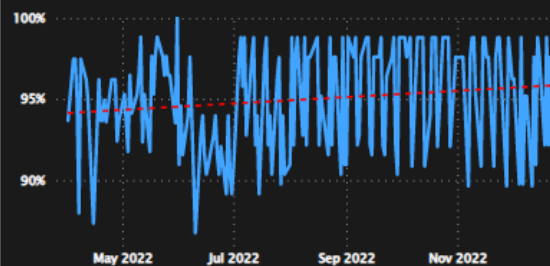
Attendance % by Day of week



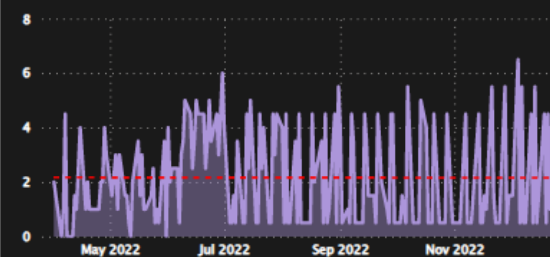
Sick Leave % by Day of week



Attendance by Date and Month



Total Leave by Date and Month



month name	Apr-22			
Name	Attendance %	WFH %	Leave %	PL Count
Dean McLaughlin	90.00%	0.0%	0.0%	1
Demarcus Gordon	90.00%	0.0%	0.0%	2
Dominique Benjamin	100.00%	0.0%	0.0%	0
Ella Roth	90.00%	11.1%	5.6%	1
Emma Freeman	95.00%	15.8%	5.3%	0
Esperanza Irwin	100.00%	0.0%	0.0%	0
Faith Hamilton	95.00%	0.0%	0.0%	1
Finnegan Gilbert	100.00%	10.0%	0.0%	0
Grace Stone	95.00%	5.3%	0.0%	0

HR DASHBOARD

Apr-22

May-22

Jun-22

Jul-22

Aug-22

Sep-22

Oct-22

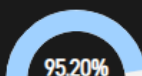
Nov-22

Dec-22

2.1%

Total Leave %

Attendance %



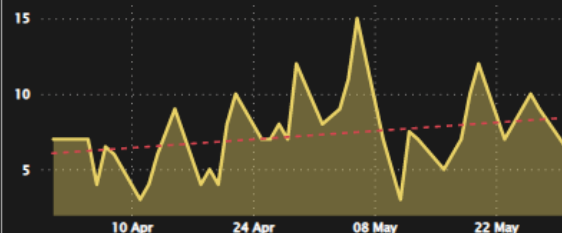
9.3%

WFH %

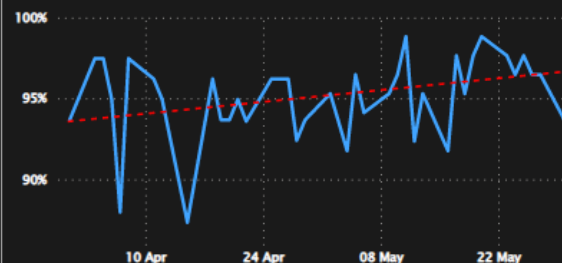
Name 01 April 2022 04 April 2022 05 April 2022

Chris Frye	WFH	P	WFH
Clara Allison	P	P	P
Cristofer Bernard	P	P	P
Dallas Weeks	P	P	P
Dean McLaughlin	P	P	P
Demarcus Gordon	P	P	P
Dominique Benjamin	P	P	P
Ella Roth	P	P	P
Emma Freeman	P	WFH	WFH
Esperanza Irwin	P	P	P
Faith Hamilton	P	P	P
Finnegan Gilbert	P	P	P
Grace Stone	P	P	P
Gregory Carr	WFH	WFH	WFH
Greta Horton	P	P	P
Gustavo Ritter	WFH	WFH	WFH
Hailee Fitzpatrick	P	P	ML
Hillary Kirk	P	P	P
Iris Woodard	P	P	P

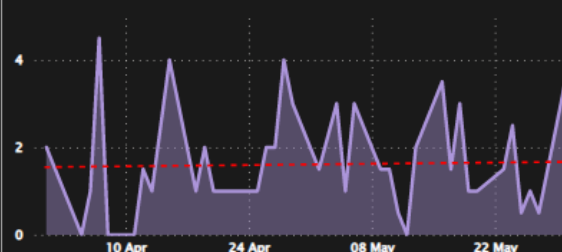
WFH by Date and Month



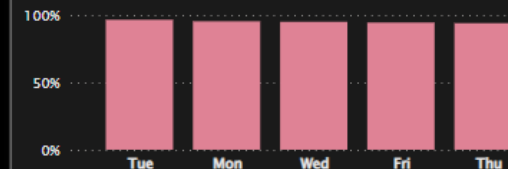
Attendance by Date and Month



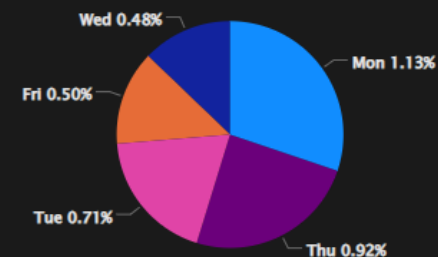
Total Leave by Date and Month



Attendance % by Day of week



Sick Leave % by Day of week



month name	Apr-22			
Name	Attendance %	WFH %	Leave %	PL Count
Dean McLaughlin	90.00%	0.0%	0.0%	1
Demarcus Gordon	90.00%	0.0%	0.0%	2
Dominique Benjamin	100.00%	0.0%	0.0%	0
Ella Roth	90.00%	11.1%	5.6%	1
Emma Freeman	95.00%	15.8%	5.3%	0
Esperanza Irwin	100.00%	0.0%	0.0%	0
Faith Hamilton	95.00%	0.0%	0.0%	1
Finnegan Gilbert	100.00%	10.0%	0.0%	0
Grace Stone	95.00%	5.3%	0.0%	0

HR DASHBOARD

Apr-22

May-22

Jun-22

Jul-22

Aug-22

Sep-22

Oct-22

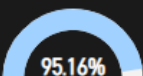
Nov-22

Dec-22

2.8%

Total Leave %

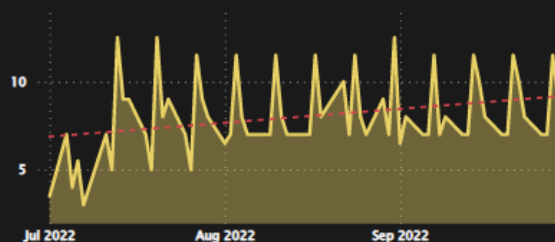
Attendance %



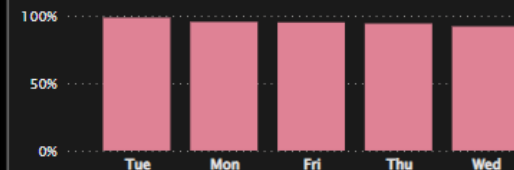
10.2%

WFH %

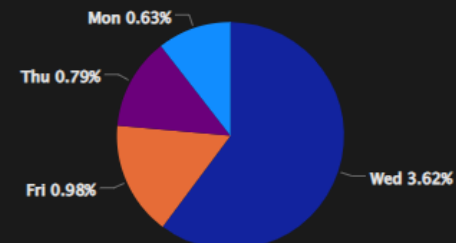
WFH by Date and Month



Attendance % by Day of week

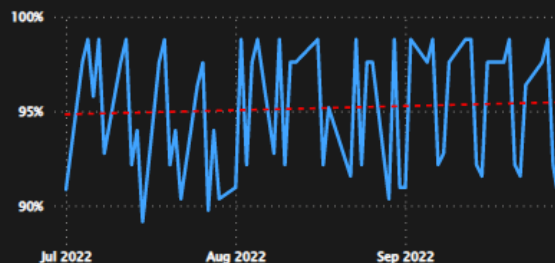


Sick Leave % by Day of week

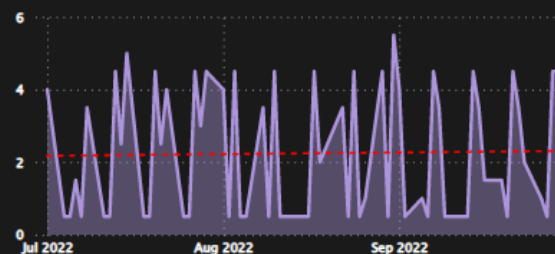


Name	01 July 2022	04 July 2022	05 July 2022	06 July 2022
Adriel Pace	P	WFH	P	WFH
Adyson Moyer	P	P	P	P
Alexander Davenport	WFH	WFH	WFH	WFH
Alyson Huber	P	P	P	P
Ana Little	PL	P	P	P
April Ayers	P	P	P	P
Athena Rios	P	P	P	P
Ayanna Atkins	HSL	HLWP	HLWP	HLW
Bo Cordova	SL	P	P	P
Boston Morse	P	P	P	P
Briley Orr	P	PL	P	PL
Cason David	P	P	P	P
Charity Singleton	P	P	P	P
Chris Frye	P	P	P	P
Cristofer Bernard	P	P	P	P
Dallas Weeks	P	P	P	P
Demarcus Gordon	P	P	P	P
Dominique Benjamin	P	P	P	P
Ella Roth	P	P	P	P

Attendance by Date and Month



Total Leave by Date and Month



month name	Jul-22	Aug-22	Sep-22	Oct-22	Nov-22	Dec-22
Name	Attendance %	WFH %	Leave %	PL Count	At	
Demarcus Gordon	100.00%	0.0%	0.0%	0		
Dominique Benjamin	100.00%	0.0%	0.0%	0		
Ella Roth	100.00%	0.0%	0.0%	0		
Emma Freeman	85.71%	0.0%	16.7%	0		
Esperanza Irwin	85.71%	11.1%	2.8%	0		
Faith Hamilton	100.00%	0.0%	0.0%	0		
Grace Stone	100.00%	0.0%	0.0%	0		
Gustavo Ritter	100.00%	100.0%	0.0%	0		
Hallee Fitzpatrick	90.48%	0.0%	0.0%	2		

HR DASHBOARD

Apr-22

May-22

Jun-22

Jul-22

Aug-22

Sep-22

Oct-22

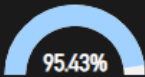
Nov-22

Dec-22

2.6%

Total Leave %

Attendance %

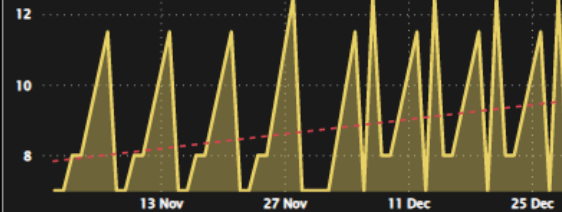


11.1%

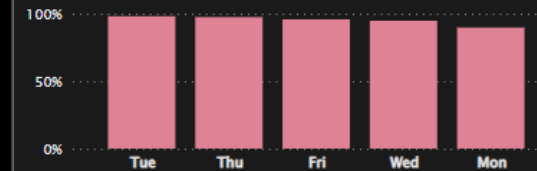
WFH %

Name	01 November 2022	02 November 2022	03 November 2022
Adriel Pace	P	WFH	WFH
Adyson Moyer	P	P	P
Alexander Davenport	WFH	WFH	WFH
Alyson Huber	P	P	P
Ana Little	P	P	P
April Ayers	P	P	P
Athena Rios	P	P	P
Ayanna Atkins	HLWP	HLWP	HLWP
Bo Cordova	P	P	P
Boston Morse	P	P	P
Briley Orr	P	P	P
Cason David	P	P	P
Charity Singleton	P	P	P
Chris Frye	P	P	P
Cristofer Bernard	P	P	P
Dallas Weeks	P	P	P
Demarcus Gordon	P	P	P
Dominique Benjamin	P	P	P
Ella Roth	P	P	P

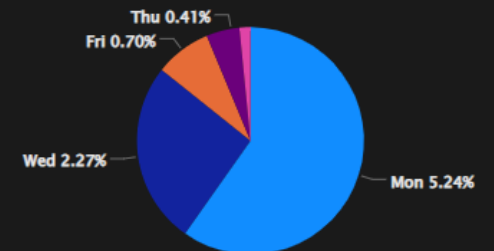
WFH by Date and Month



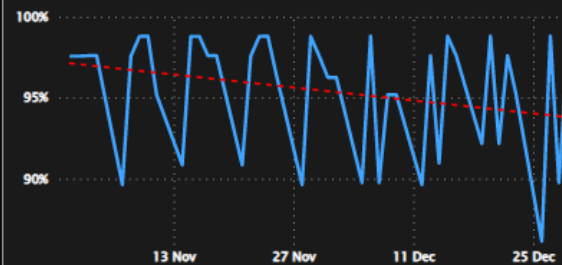
Attendance % by Day of week



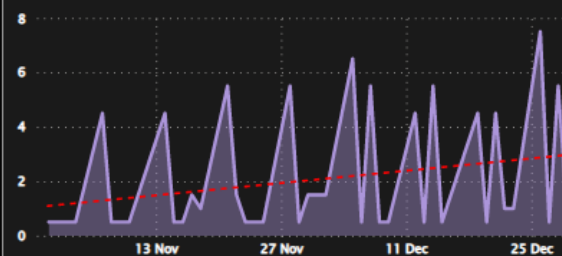
Sick Leave % by Day of week



Attendance by Date and Month



Total Leave by Date and Month



month name	Nov-22				Dec-22
Name	Attendance %	WFH %	Leave %	PL Count	At
Demarcus Gordon	100.00%	0.0%	0.0%	0	
Dominique Benjamin	95.45%	0.0%	4.8%	0	
Ella Roth	95.45%	0.0%	0.0%	1	
Emma Freeman	100.00%	0.0%	0.0%	0	
Esperanza Irwin	90.91%	10.0%	0.0%	0	
Faith Hamilton	100.00%	40.9%	0.0%	0	
Grace Stone	90.91%	0.0%	2.5%	1	
Gustavo Ritter	100.00%	100.0%	0.0%	0	
Hallee Fitzpatrick	81.82%	0.0%	0.0%	4	