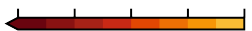


$\log( L(1\mu\text{m}) [\text{erg s}^{-1}] )$

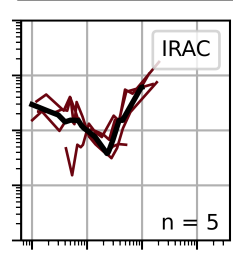
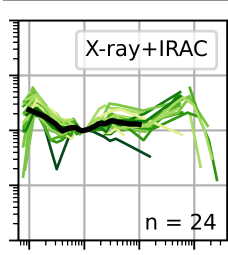
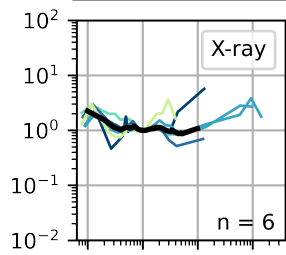
43.0 43.5 44.0 44.5 45.0

43.0 43.5 44.0 44.5 45.0

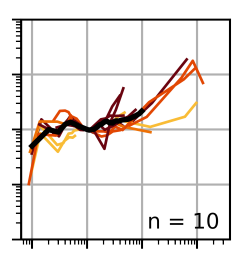
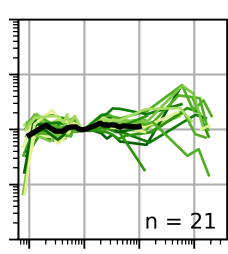
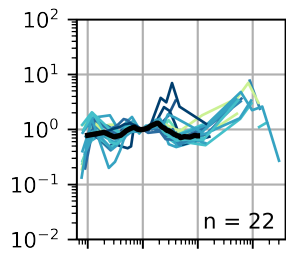
43.0 43.5 44.0 44.5 45.0



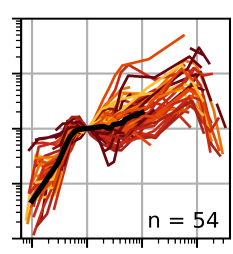
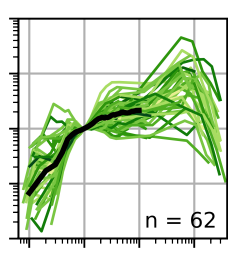
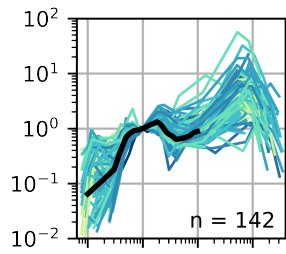
Normalized  $\lambda F_\lambda$  [ $\text{erg s}^{-1} \text{cm}^{-2}$ ]



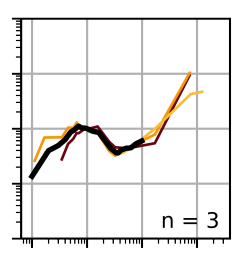
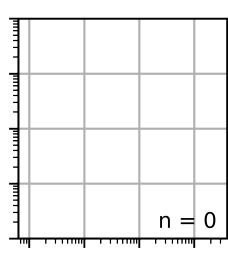
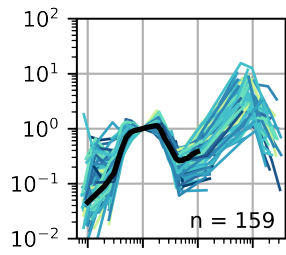
1



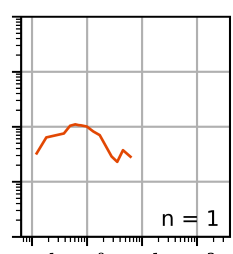
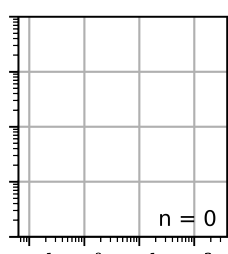
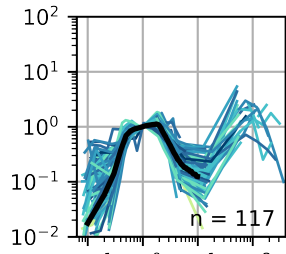
2



3



4



5

$10^{-1} 10^0 10^1 10^2$

$10^{-1} 10^0 10^1 10^2$

$10^{-1} 10^0 10^1 10^2$

$\lambda_{\text{rest}} [\mu\text{m}]$