

HR ANALYTICS DASHBOARD

Education

Employees Count

1,470

Attrition Count

237

Attrition Rate

100.0%

Active Employees

1,233

Avg. age

37.56

Attrition by Gender

Gender

Female

87

Male

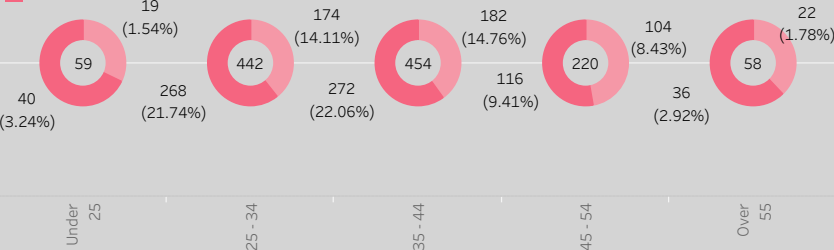
150

Attrition Rate by Gender for different Age group

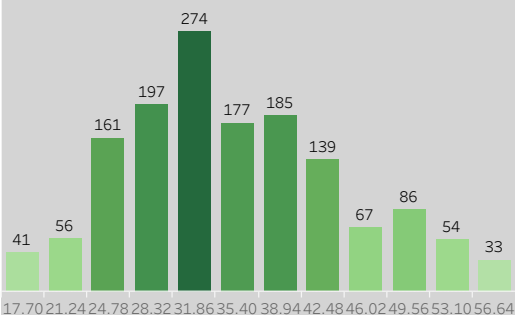
Gender

Female

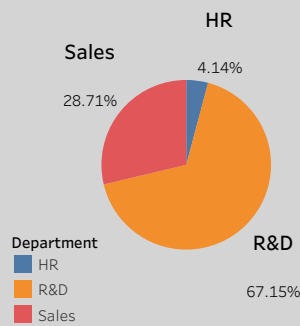
Male



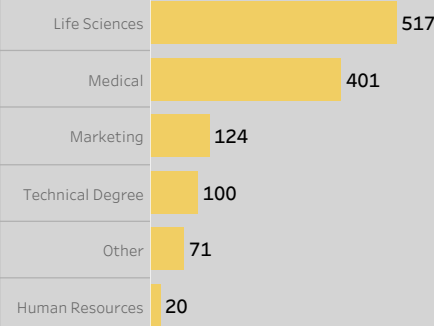
No.of employees by Age Group



Department Wise Attrition



Education field wise Attrition



Job Satisfaction Rating

| Job Role | Job Satisfaction | | | | Grand .. |
|---------------|------------------|-----|-----|-----|----------|
| | 1 | 2 | 3 | 4 | |
| Sales Execu.. | 69 | 54 | 91 | 112 | 326 |
| Research Sc.. | 54 | 53 | 90 | 95 | 292 |
| Laboratory .. | 56 | 48 | 75 | 80 | 259 |
| Healthcare .. | 26 | 19 | 43 | 43 | 131 |
| Manufactur.. | 26 | 32 | 49 | 38 | 145 |
| Manager | 21 | 21 | 27 | 33 | 102 |
| Sales Repre.. | 12 | 21 | 27 | 23 | 83 |
| Research Di.. | 15 | 16 | 27 | 22 | 80 |
| Human Res.. | 10 | 16 | 13 | 13 | 52 |
| Grand Total | 289 | 280 | 442 | 459 | 1,470 |