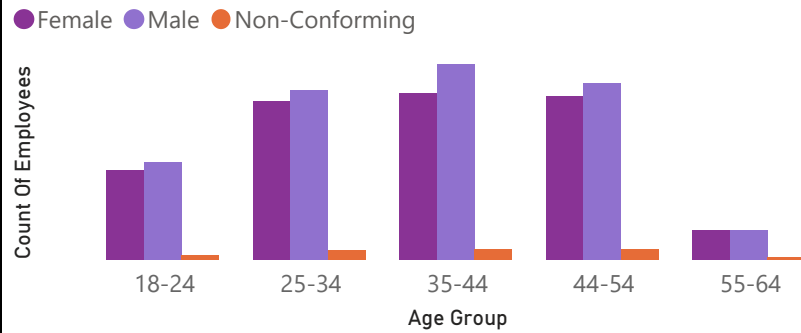


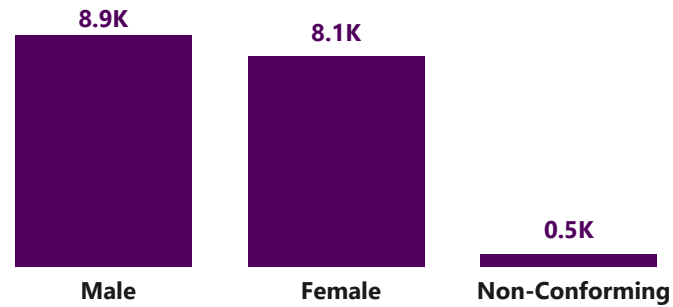
HR EMPLOYEE DISTRIBUTION REPORT

parikshitcarpenter@gmail.com

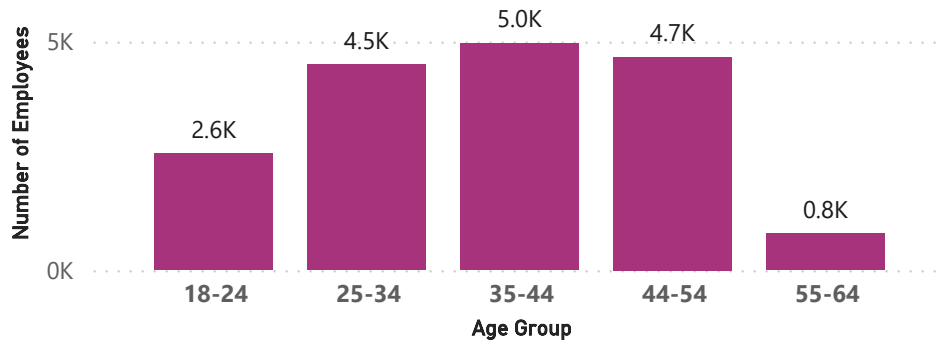
Age Distribution By Gender



Gender Distributions



Age Group Distribution



| department | Sum of termination_rate |
|----------------------|-------------------------|
| Engineering | 0.11 |
| Accounting | 0.11 |
| Sales | 0.11 |
| Product Management | 0.11 |
| Services | 0.11 |
| Support | 0.10 |
| Business Development | 0.09 |
| Marketing | 0.09 |
| Total | 1.43 |

Gender Distribution By Department



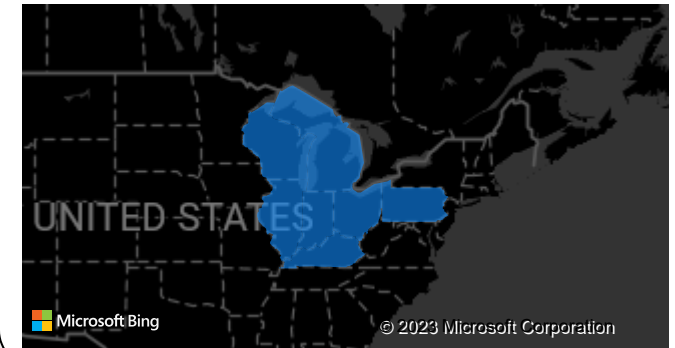
Employees
Termination
Rate %

1.43

Avg.
Employment
Length(YEARS)

8

Employees Locations



Headquarter VS Remote Location Employees

