

blinkit

India's Last Minute App

FILTER PANELS

Outlet Location Type
All

Outlet Size
All

Item Type
All



RESET FILTER

\$1.202M
TOTAL SALES



\$141
AVG SALES



3.92
AVG RATING



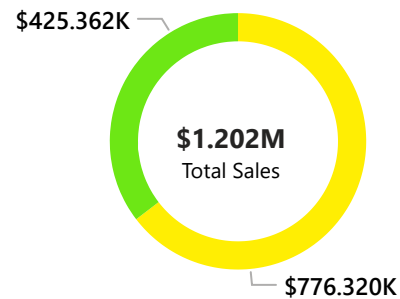
9K
OF ITEMS



Total Sales No of items Avg rating Average sales

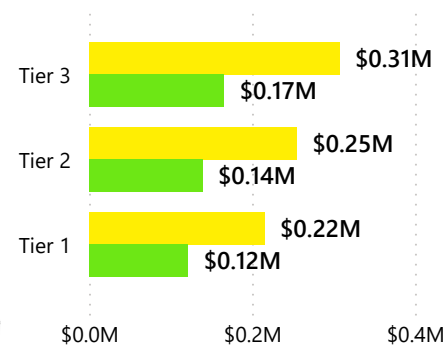
FAT CONTENT

Low Fat Regular

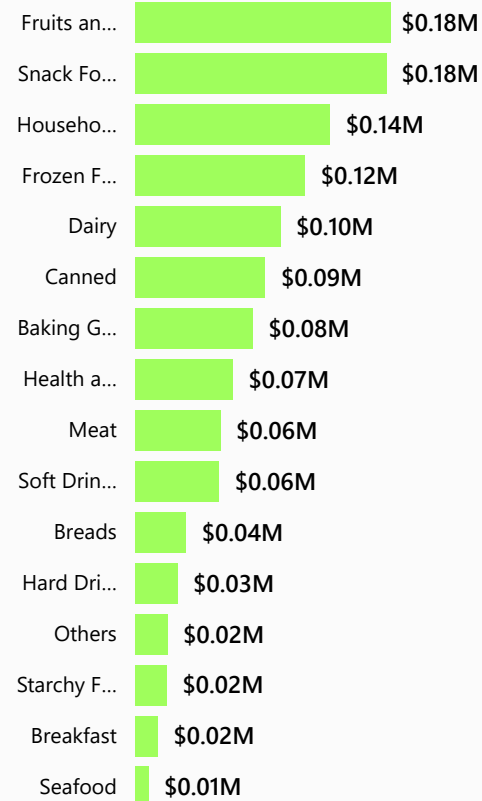


FAT BY OUTLET

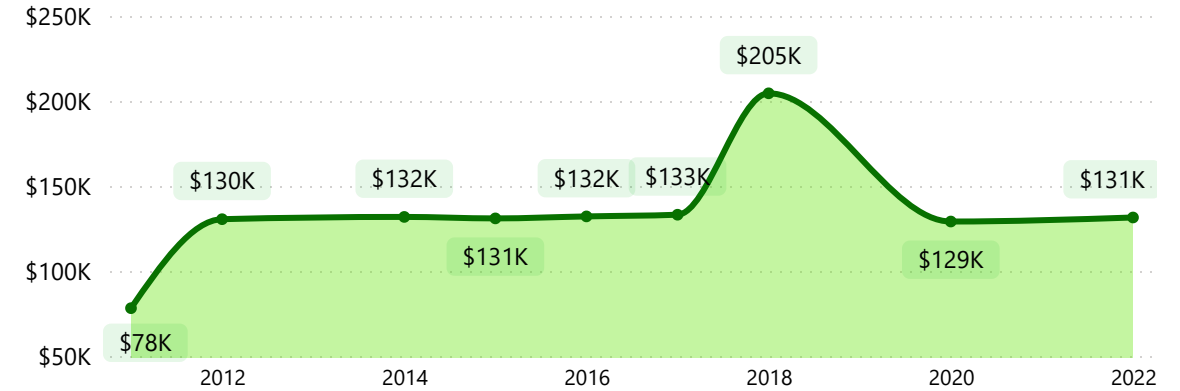
Low Fat Regular



ITEM TYPES

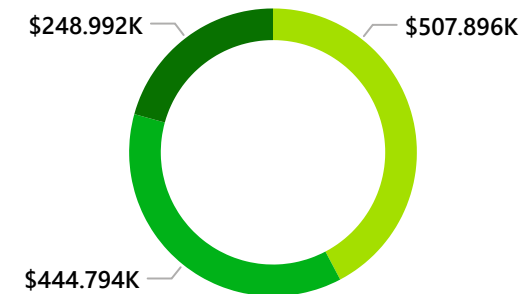


OUTLET ESTABLISHMENT

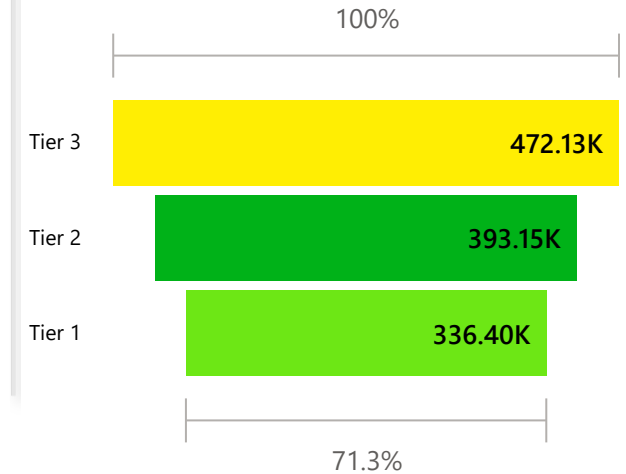


OUTLET SIZE

Medium Small High



OUTLET LOCATION AND SALES



OUTLET TYPE

Outlet Type	Total Sales	No of items	Average sales	Avg rating	Item Visibility
Grocery Store	\$1,51,939.149	1083	\$140	3.93	113.57
Supermarket Type1	\$7,87,549.893	5577	\$141	3.92	338.65
Supermarket Type2	\$1,31,477.776	928	\$142	3.93	56.62
Supermarket Type3	\$1,30,714.675	935	\$140	3.91	54.80