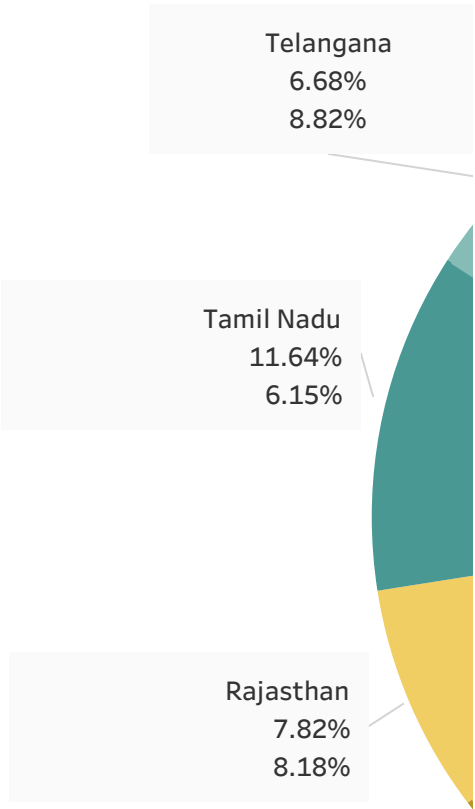


# Top 5 infected States



% of Total Confirmed

100.00%

- State/UnionTerritory
- Andaman and Nicobar Islands
  - Andhra Pradesh
  - Arunachal Pradesh
  - Assam
  - Bihar
  - Chandigarh
  - Chhattisgarh
  - Delhi
  - Goa
  - Gujarat
  - Haryana
  - Himachal Pradesh
  - Jammu and Kashmir
  - Jharkhand
  - Karnataka
  - Ladakh
  - Madhya Pradesh
  - Maharashtra
  - Manipur
  - Meghalaya
  - Mizoram
  - Nagaland
  - Nagaland#
  - Odisha
  - Puducherry
  - Punjab
  - Rajasthan
  - Tamil Nadu
  - Telengana
  - Tripura
  - Unassigned
  - Uttar Pradesh
  - Uttarakhand
  - West Bengal

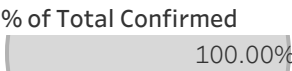


A pie chart illustrating the distribution of 1000 COVID-19 cases across different states in India. The chart is divided into 18 segments of various colors. Two segments are highlighted with callouts: Maharashtra (21.34% and 25.40%) and Delhi (12.70% and 4.93%).

| State       | Percentage 1 | Percentage 2 |
|-------------|--------------|--------------|
| Maharashtra | 21.34%       | 25.40%       |
| Delhi       | 12.70%       | 4.93%        |

100.00%

- Andaman and Nicobar Islands
- Andhra Pradesh
- Arunachal Pradesh
- Assam
- Bihar
- Chandigarh
- Chhattisgarh
- Delhi
- Goa
- Gujarat
- Haryana
- Himachal Pradesh
- Jammu and Kashmir
- Jharkhand
- Karnataka
- Ladakh
- Madhya Pradesh
- Maharashtra
- Manipur
- Meghalaya
- Mizoram
- Nagaland
- Nagaland#
- Odisha
- Puducherry
- Punjab
- Rajasthan
- Tamil Nadu
- Telangana
- Tripura
- Unassigned
- Uttar Pradesh
- Uttarakhand
- West Bengal

# Top 5 infected States



| State/UnionTerritory |                             |
|----------------------|-----------------------------|
| <div></div>          | Andaman and Nicobar Islands |
| <div></div>          | Andhra Pradesh              |
| <div></div>          | Arunachal Pradesh           |
| <div></div>          | Assam                       |
| <div></div>          | Bihar                       |
| <div></div>          | Chandigarh                  |
| <div></div>          | Chhattisgarh                |
| <div></div>          | Delhi                       |
| <div></div>          | Goa                         |
| <div></div>          | Gujarat                     |
| <div></div>          | Haryana                     |
| <div></div>          | Himachal Pradesh            |
| <div></div>          | Jammu and Kashmir           |
| <div></div>          | Jharkhand                   |
| <div></div>          | Karnataka                   |
| <div></div>          | Ladakh                      |
| <div></div>          | Madhya Pradesh              |
| <div></div>          | Maharashtra                 |
| <div></div>          | Manipur                     |
| <div></div>          | Meghalaya                   |
| <div></div>          | Mizoram                     |
| <div></div>          | Nagaland                    |
| <div></div>          | Nagaland#                   |
| <div></div>          | Odisha                      |
| <div></div>          | Puducherry                  |
| <div></div>          | Punjab                      |
| <div></div>          | Rajasthan                   |
| <div></div>          | Tamil Nadu                  |
| <div></div>          | Telengana                   |
| <div></div>          | Tripura                     |
| <div></div>          | Unassigned                  |
| <div></div>          | Uttar Pradesh               |
| <div></div>          | Uttarakhand                 |
| <div></div>          | West Bengal                 |