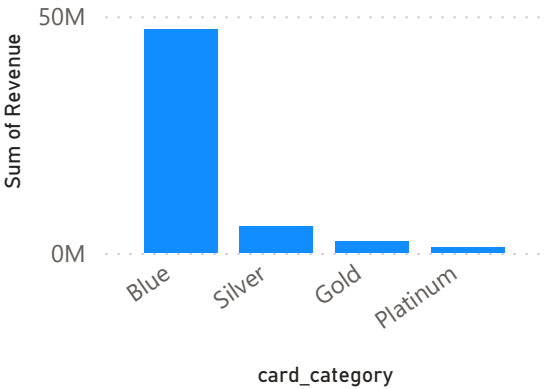
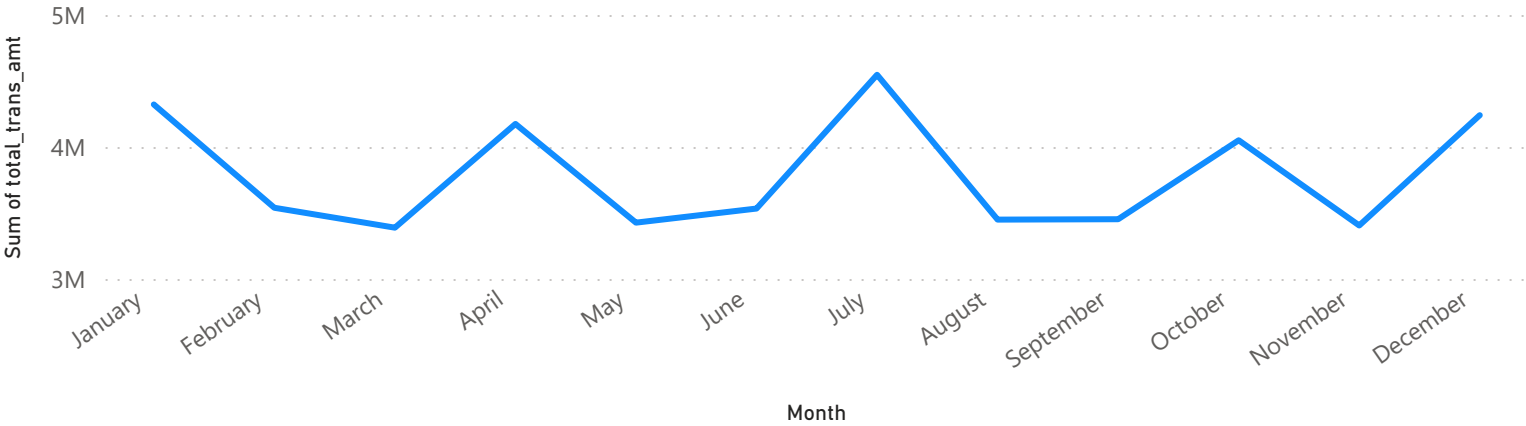


Sum of Revenue by card_category



WEEKNUM2	Previous_week_revenue	Current_week_revenue	wow_revenue
53	933134	1201601	28.8%
52	1070439	933134	-12.8%
51	1026549	1070439	4.3%
50	980152	1026549	4.7%
49	1008777	980152	-2.8%
48	1047120	1008777	-3.7%

Sum of total_trans_amt by Month



Credit Card Transaction Report

57M

8M

46M

667K

Card category

UNKNOWN

LOW

MED

HIGH

Gender

F

M

Average of client_num by qtr

Q4

Q3

Q2

Q1

Card category

Gold

Silver

Blue

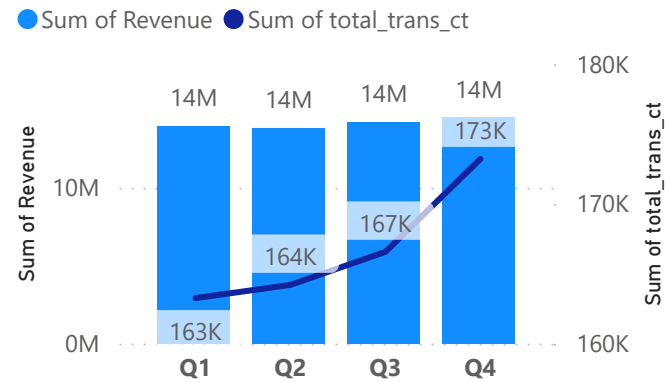
Platin...

week_start_date

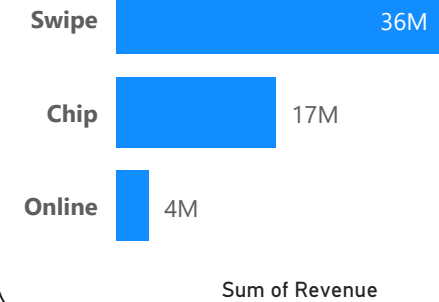
All

card_category	Sum of Revenue	Sum of total_trans_amt	Sum of interest_earned
Blue	47188612	37840749	6614173
Silver	5659109	4647596	821923
Gold	2533682	2091362	384755
Platinum	1135608	953314	161629
Total	56517011	45533021	7982480

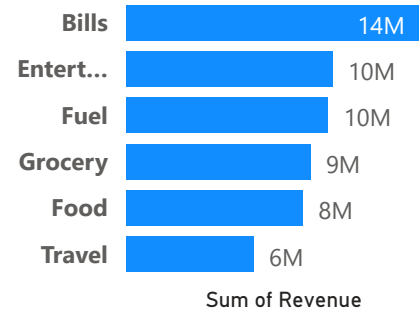
QTR Revenue and sum of total_trans count



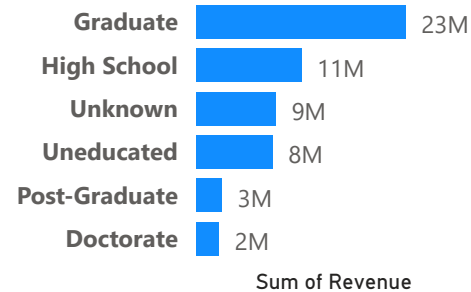
Card_type



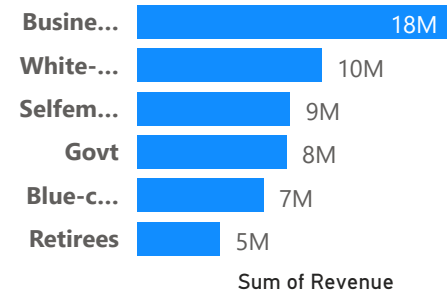
Revenue by exp_type



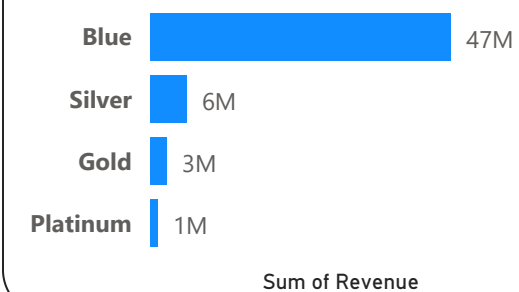
Education_type



Cust Job_type



Card_type



Credit Card Customer Report

Revenue

57M

Interest Earned

8M

Income

588M

CCS

3.19

M

31M

F

26M

Card category

Swipe

Online

Chip

Average of client_num by qtr

Q4

Q3

Q2

Q1

Card category

Gold

Silver

Blue

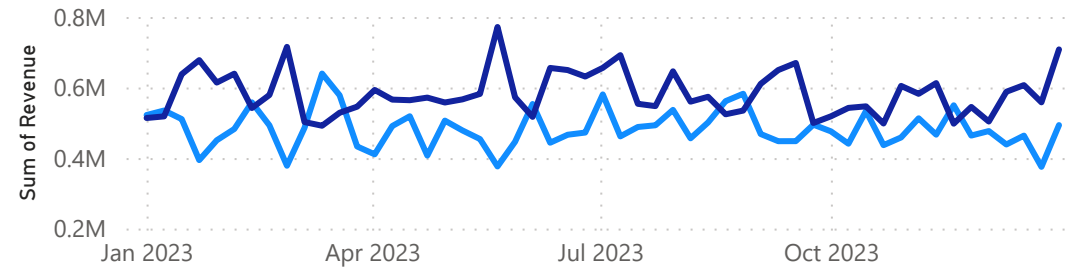
Platin...

week_start_date

All

Revenue by Week

gender ● F ● M



customer_job	Sum of Revenue	Sum of interest_earned	Sum of income
--------------	----------------	------------------------	---------------

Blue-collar	7040606	967751	73516911
-------------	---------	--------	----------

Businessman	17697472	2584604	190350431
-------------	----------	---------	-----------

Govt	8335534	1182231	90834727
------	---------	---------	----------

Retirees	4617448	641692	49619308
----------	---------	--------	----------

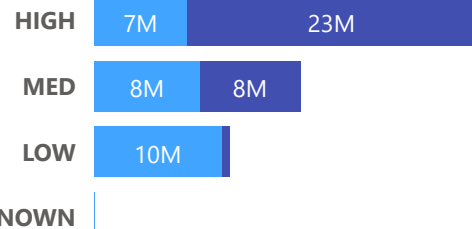
Selfemployeed	8542826	1141510	77659931
---------------	---------	---------	----------

White-collar	10283124	1464691	105618475
--------------	----------	---------	-----------

Total	56517011	7982480	587599783
--------------	-----------------	----------------	------------------

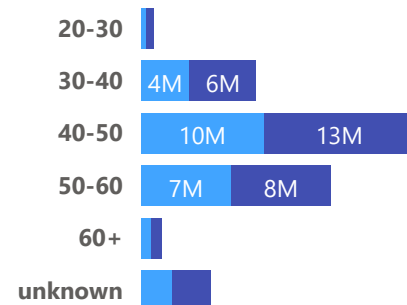
Income

gender ● F ● M



Sum of Revenue

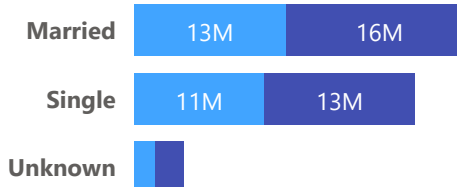
Revenue by age



Sum of Revenue

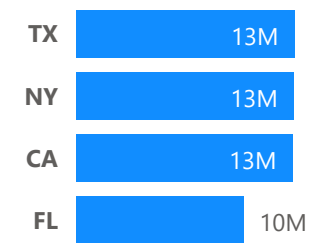
JOB

gender ● F ● M



Sum of Revenue

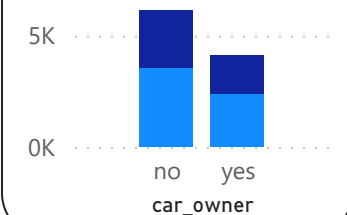
TOP 4 states



Sum of Revenue

car_owner

g... ● F ● M



Sum of Revenue