

HR ANALYTICS DASHBOARD

Human Resources | Research & Deve... | Sales

Overall Employee
63

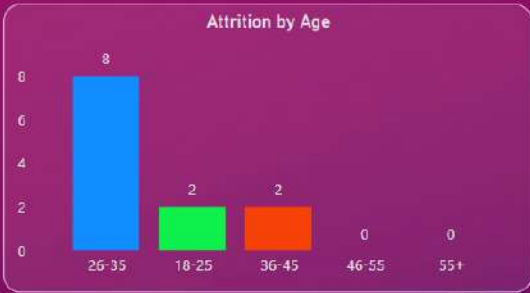
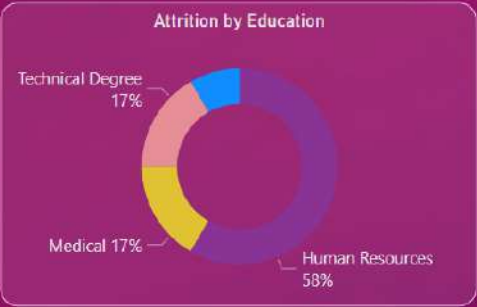
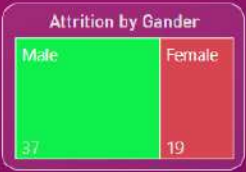
Attrition
12

Attrition Rate
19.0%


Avg Age
38

Avg Salary
6.7K

Years At Company
7.2



JobRole	1	2	3	4	Total
Human Resources	5	2	3	2	12
Manager	0	0	0	0	0
Total	5	2	3	2	12



HR ANALYTICS DASHBOARD

Human Resources

Research & Deve...

Sales

Overall Employee

961

Attrition

133

Attrition Rate

13.8%

Avg Age

37

Avg Salary

6.3K

Years At Company

6.9

Attrition by Gender

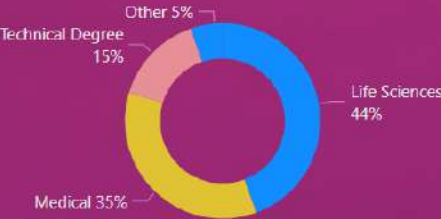
Male

511

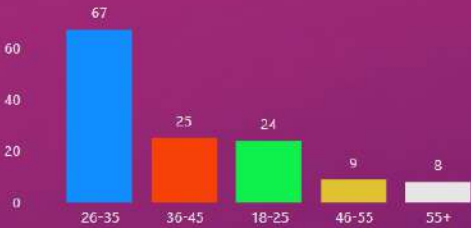
Female

313

Attrition by Education



Attrition by Age



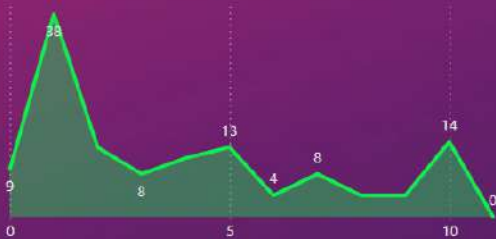
JobRole

	1	2	3	4	Total
Healthcare Representative	2	2	1	4	9
Laboratory Technician	20	8	21	13	62
Manager	1	1	1	0	3
Manufacturing Director	2	2	4	2	10
Research Director	0	1	1	0	2
Research Scientist	13	10	15	9	47
Total	38	24	43	28	133

Attrition by Salary Slab



Attrition by Years At Company



Attrition by Job Role



HR ANALYTICS DASHBOARD

Human Resources

Research & Deve...

Sales

Overall Employee

446

Attrition

92

Attrition Rate

20.6%

Avg Age

37

Avg Salary

7.0K

Years At Company

7.3

Attrition by Gender

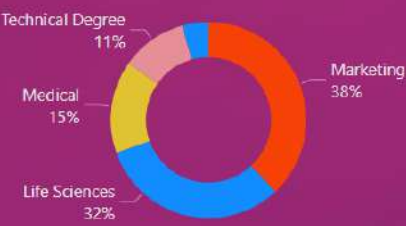
Male

Female

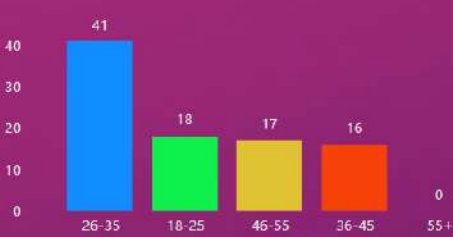
219

157

Attrition by Education



Attrition by Age



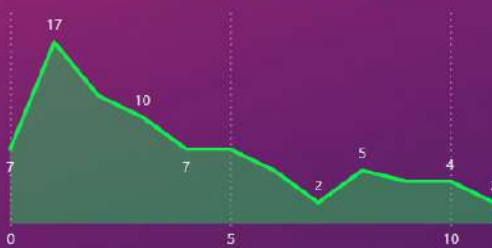
JobRole

	1	2	3	4	Total
Manager	0	1	0	1	2
Sales Executive	16	9	18	14	57
Sales Representative	7	10	9	7	33
Total	23	20	27	22	92

Attrition by Salary Slab



Attrition by Years At Company



Attrition by Job Role



HR ANALYTICS DASHBOARD

Human Resources

Research & Deve...

Sales

Overall Employee

1470

Attrition

237

Attrition Rate

16.1%

Avg Age

37

Avg Salary

6.5K

Years At Company

7.0

Attrition by Gender

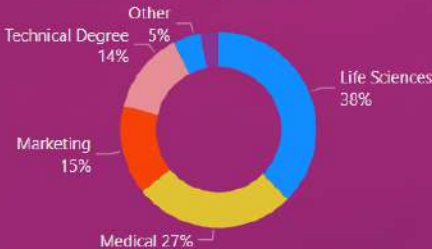
Male

767

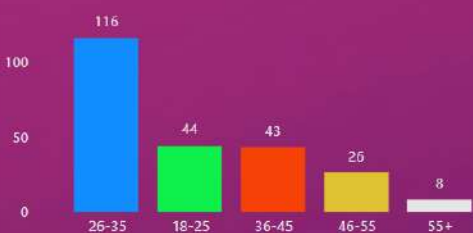
Female

489

Attrition by Education



Attrition by Age



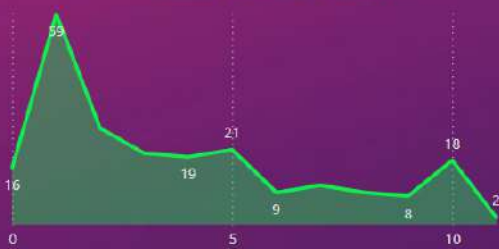
JobRole

	1	2	3	4	Total
Healthcare Representative	2	2	1	4	9
Human Resources	5	2	3	2	12
Laboratory Technician	20	8	21	13	62
Manager	1	2	1	1	5
Manufacturing Director	2	2	4	2	10
Research Director	0	1	1	0	2
Research Scientist	13	10	15	9	47
Sales Executive	16	9	18	14	57
Sales Representative	7	10	9	7	33
Total	66	46	73	52	237

Attrition by Salary Slab



Attrition by Years At Company



Attrition by Job Role

