



ORDERS REPORT

Region

☒ Segment

☒ Home Office

☒ Corporate

☒ Consumer

☒ Category

☒ Technology

☒ Office Supplies

☒ Furniture

☒ Ship Mode

☒ Standard Class

☒ Second Class

☒ Same Day

☒ First Class




of Orders
9,994



of Customers
793

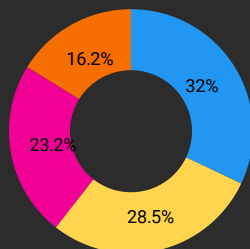


of States
49

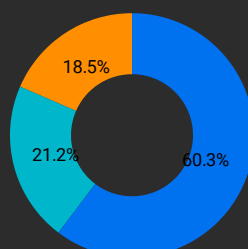


of Segments
3

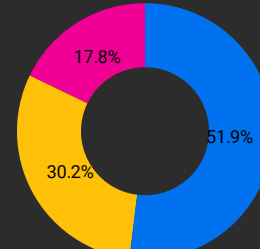
No of Orders by Region



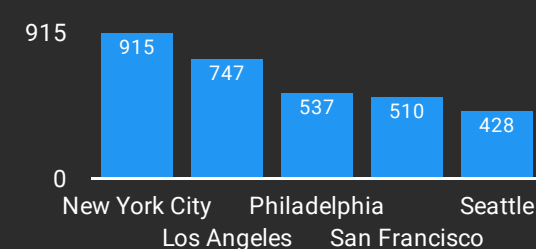
No of Orders by Category



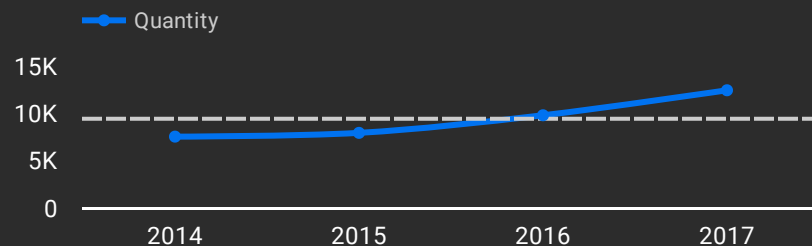
No of Orders by Segment



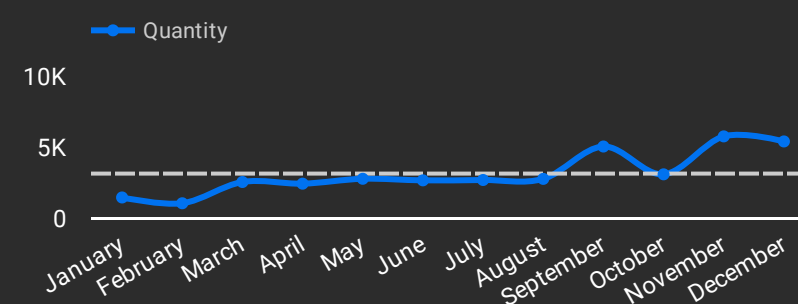
No of Orders by City



Order - Trend (Year)



Order - Trend (Month)



Order Date	Order ID	Quantity	State	Region	Quantity	Customer	Quantity
Oct 23, 2015	CA-2015-132486	26	California	West	7,667	JD-15895	150
Aug 27, 2017	CA-2017-161956	26	New York	East	4,224	WB-21850	146
Jul 16, 2016	CA-2016-157161	26	Texas	Central	3,724	JL-15835	143
Sep 25, 2016	US-2016-125402	25	Pennsylvania	East	2,153	PP-18955	138
Aug 25, 2014	CA-2014-115259	25	Washington	West	1,883	SC-20725	132

101 - 200 / 5009 < >

1 - 49 / 49 < >

1 - 100 / 793 < >