





1. Explore:


Explore ▾	Stories	News	Policy ▾	
Explore	Drop-down	It will show options for quick access filters: <ul style="list-style-type: none">- Top Themes: It will return a list of what are the most mission in the top themes.- Most Ranked: It will return a list of what are the most mission with highest ratings.- Top Favourite: It will return a list of missions with the highest count of favourites.- Random: It will return random mission list.		

2. Notification:


 Notification Clear all


 New mission - Plantation and Afforestation programme


 New News - New page


 Gaurav Prajapati - Recommends this mission - Formez des jeunes à la gestion de budget !


Older


 Volunteering request has been approved for this mission: automationdata1572518901906


 New mission - automationdata1572518901906

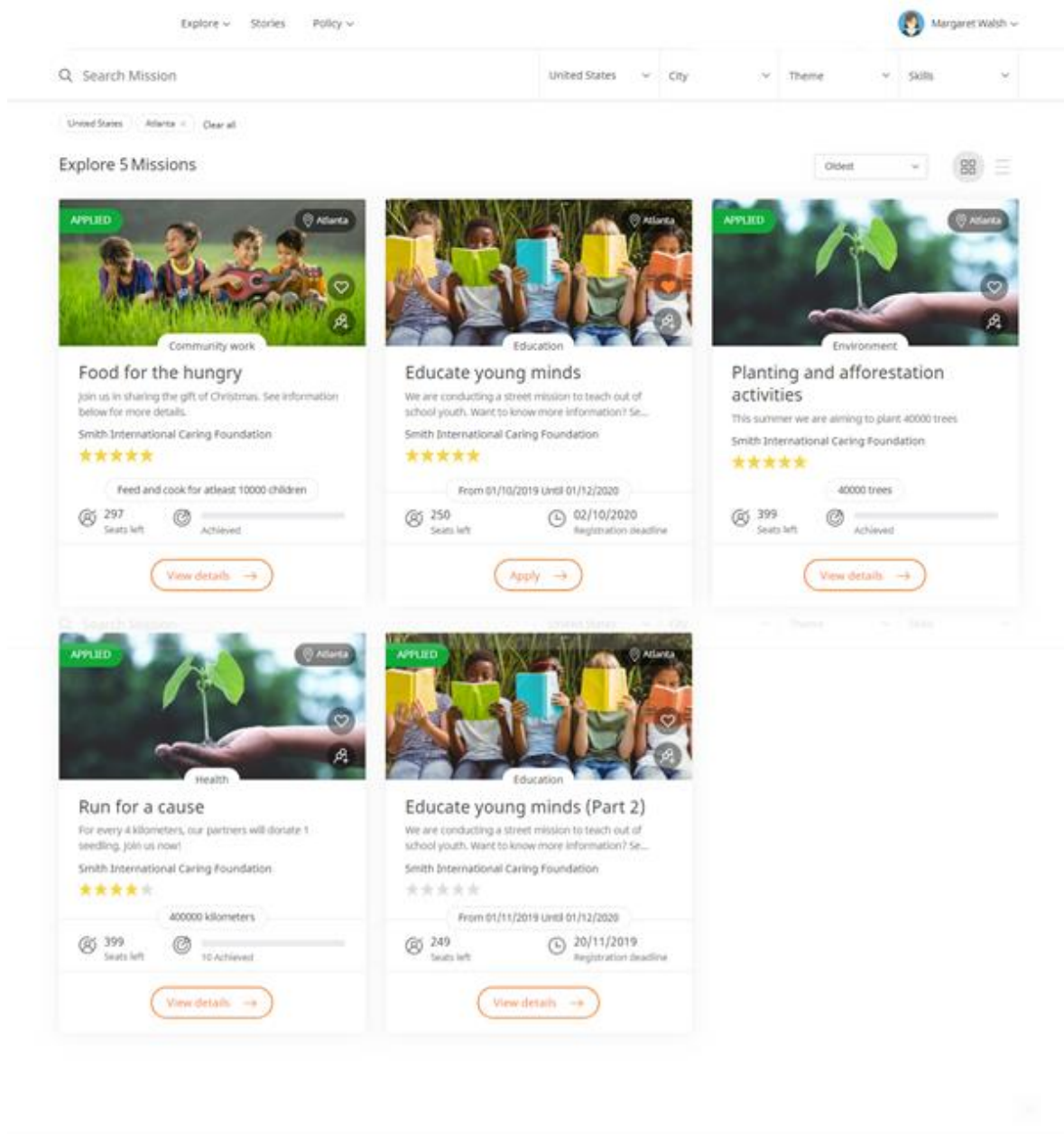
 Volunteering request has been approved for this mission: automationdata1572518876347

 New mission - automationdata1572518876347

 Volunteering request has been approved for this mission: automationdata1572518804155

 New mission - automationdata1572518804155

 Volunteering request has been approved for this mission: automationdata1572518798151



Notification listing

Description

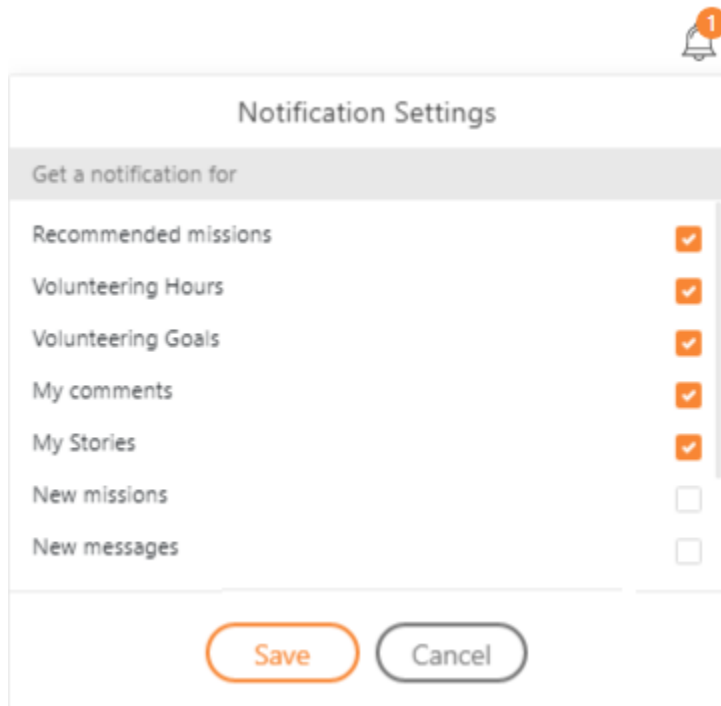
It will show all notifications to a user for which he has enabled it from notification settings.

User can mark any notification as either read or unread. Clicking on notification, user will be redirect to element of the notification.

Features:

#	Feature	Description
	Notification settings	It will show notification settings.

	Clear all	It will clear all notifications from list
	Unread notification	When any notification is unread then it will show orange icon. By clicking on it, user can mark notification as read.
	Read notification	Read notification will have gray icon
	Older notification	It will show notifications which are older than yesterday.



The image shows a 'Notification Settings' dialog box. At the top right, there is a bell icon with a red circle containing the number '1'. The dialog has a title bar 'Notification Settings'. Below the title bar, there is a section 'Get a notification for' with a list of items. Each item has a checkbox to its right. The items are: 'Recommended missions' (checked), 'Volunteering Hours' (checked), 'Volunteering Goals' (checked), 'My comments' (checked), 'My Stories' (checked), 'New missions' (unchecked), and 'New messages' (unchecked). At the bottom of the dialog, there are two buttons: 'Save' (highlighted with an orange border) and 'Cancel' (with a gray border).

Get a notification for	Checkbox
Recommended missions	<input checked="" type="checkbox"/>
Volunteering Hours	<input checked="" type="checkbox"/>
Volunteering Goals	<input checked="" type="checkbox"/>
My comments	<input checked="" type="checkbox"/>
My Stories	<input checked="" type="checkbox"/>
New missions	<input type="checkbox"/>
New messages	<input type="checkbox"/>

Buttons: Save, Cancel

Notification settings

Description

Notification settings will show all available notification types for which user receive notification when logged in.

User will get notification for selected notification types only. User can select option from settings for which he want to receive notification.

It will show only notification types for which tenant setting is enabled by admin.

For example: If a tenant have disabled “Messaging” then notification type “New message” won't list here.

Features:

#	Feature	Type	Description
	Settings	Text	<p>It will show all available type of settings for which user can receive notification. User can set notification settings so that user can choose what notification will receive when logged in.</p> <p>User can check/uncheck notification types from here.</p> <p>Below settings are available in platform:</p> <ul style="list-style-type: none">• Recommended missions - When any user is recommend or invited to a mission.• Volunteering Hours - Volunteering hours approved/declined• Volunteering Goals - Volunteering goals approved/declined• My comments - Comment on mission is approved or declined• My Stories - My story is approved by admin• New missions - When new mission is added which matches user's skill and availability• New messages - When admin sends message to a user• Recommended story - When any user recommends a story.• Mission application - Volunteering application approved/declined• News - When any new news published to platform

	Save	Button	User can save selected notification settings by clicking on 'Save' button.
	Cancel	Button	Cancel button will redirect user to notification listing.

Notification Settings

Get a notification for

Recommended missions

☒

Volunteering Hours

☒

Volunteering Goals

☒

My comments

☒

My Stories

☒

New missions

☒

New messages

☒

Recommended story

☒

Mission application

☐

News

☐

Receive notification by email

☒

Save

Cancel

Receive notifications by email:

Description

User can choose whether to receive notifications by email by checking this field "Receive notification by email"

If this check-box is checked, user will receive emails for notifications that are enabled by him.