



Credit Card Transaction Report

Total Revenue

55M

Total Interest

7.84M

Amount

45M

Count

656K



Week_Start_Date

All

F

M

Blue

Gold

Platinum

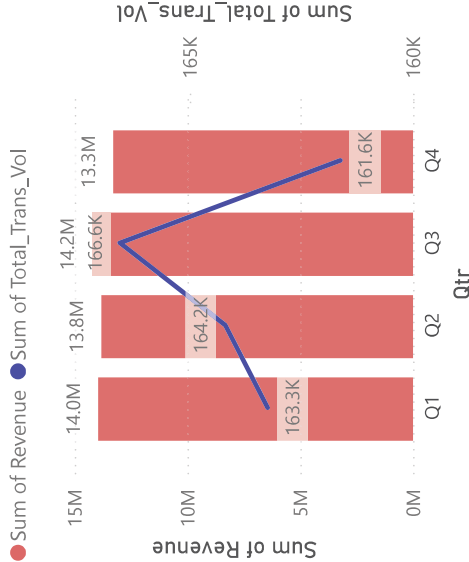
Silver

HIGH

LOW

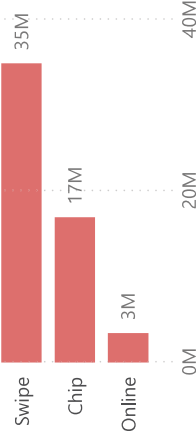
MED

QTR Revenue and Total Trans count

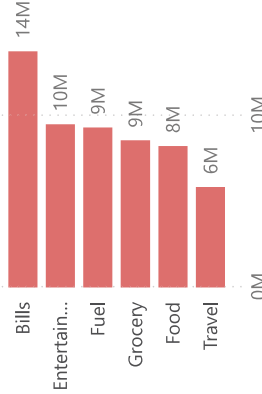


Card_Category	Sum of Revenue	Sum of Total_Trans_Amt	Sum of Interest_Earned
Blue	4,61,39,397.74	36957875	64,95,887.74
Gold	24,54,072.16	2024078	3,73,784.16
Platinum	11,35,608.05	953314	1,61,629.05
Silver	55,86,332.28	4586746	8,12,081.28
Total	5,53,15,410.23	44522013	78,43,382.23

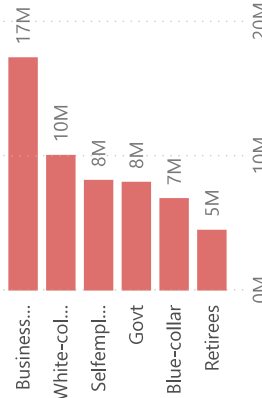
Revenue by Usage



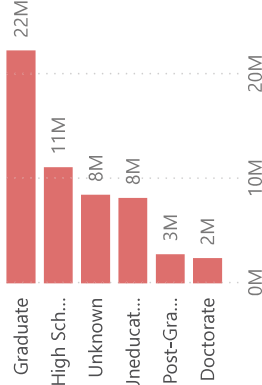
Revenue by Expenditure type



Revenue by JOB



Revenue by Education Level



Revenue by Card Type

