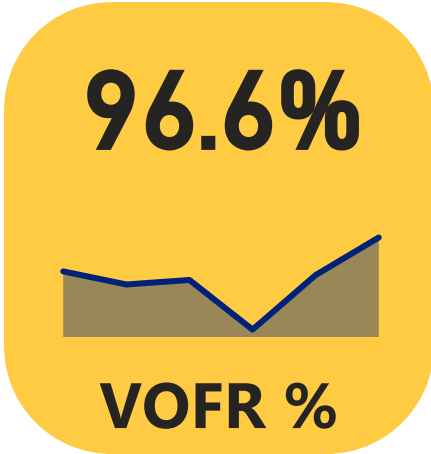
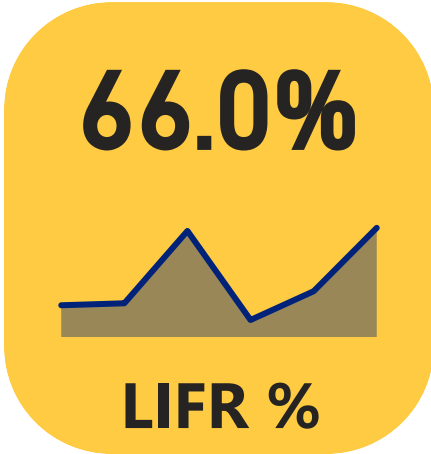
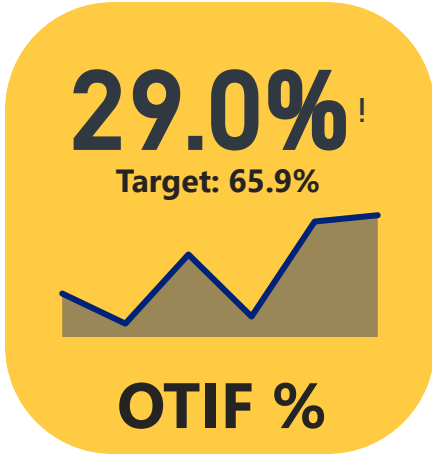
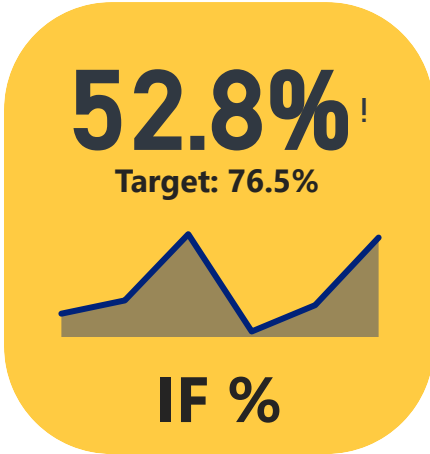
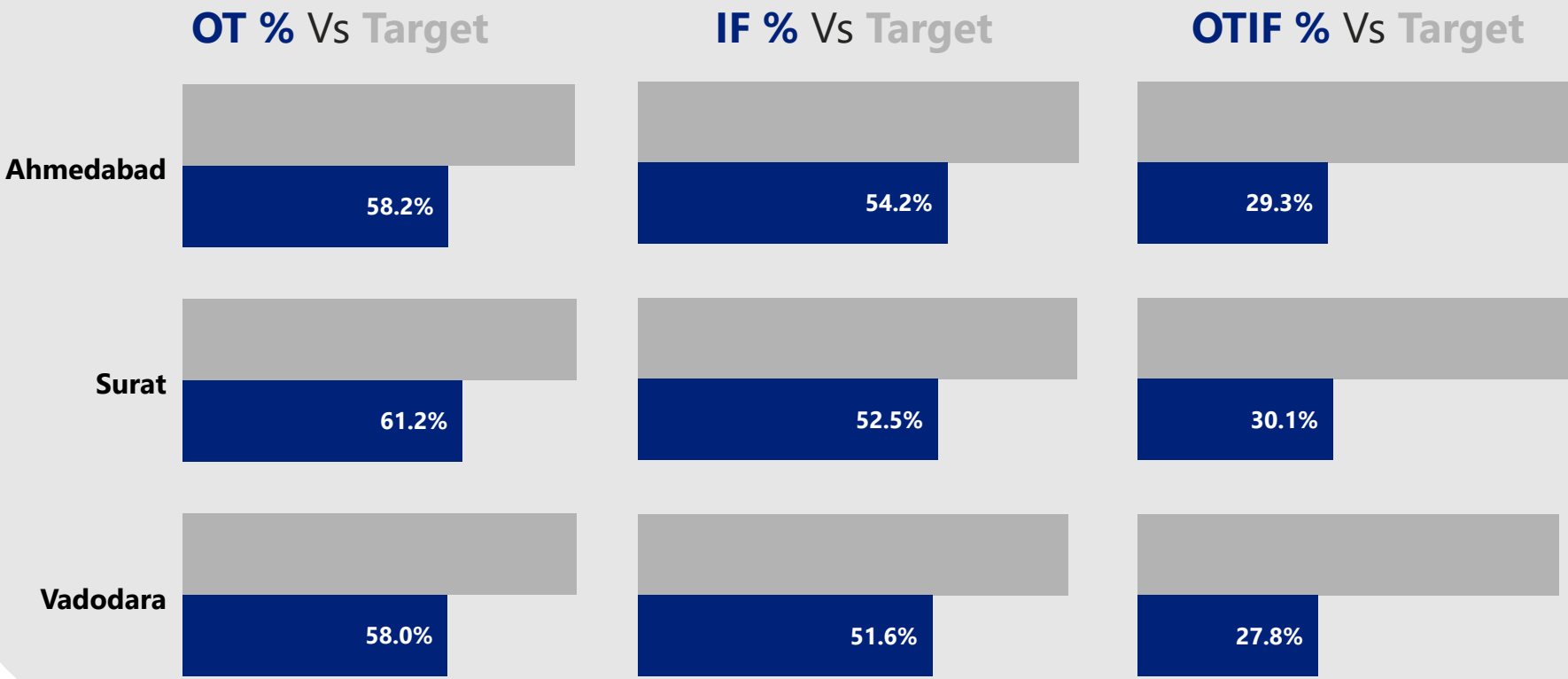


AtliQ Mart - Supply Chain Analysis



SPLIT BY CITIES



FILTERS

customer_name

All

product_name

All

category

All

city

All

week_no

All

Month

All

Product Insights

Product Name	Order Qty	LIFR %	LIFR % by Month	VOFR %	VOFR % by Month	ADDD
AM Biscuits 750	557K	68.0%		96.9%		1.68
AM Milk 500	1254K	67.5%		96.7%		1.66
AM Curd 250	1099K	67.0%		96.7%		1.68
AM Curd 100	1105K	66.7%		96.6%		1.72
AM Ghee 150	194K	66.7%		96.7%		1.67
AM Butter 100	943K	66.7%		96.6%		1.71
AM Tea 500	397K	66.1%		96.5%		1.68
AM Biscuits 500	558K	66.1%		96.5%		1.69
AM Milk 250	1279K	65.9%		96.6%		1.71
AM Ghee 100	186K	65.8%		96.6%		1.72
AM Curd 50	1119K	65.5%		96.6%		1.70
AM Milk 100	1276K	65.5%		96.5%		1.69
AM Tea 100	395K	65.3%		96.6%		1.66
AM Ghee 250	191K	65.3%		96.5%		1.66
AM Butter 500	983K	65.2%		96.5%		1.68
AM Tea 250	392K	65.2%		96.5%		1.67
AM Biscuits 250	563K	65.2%		96.6%		1.71
Total	13427K	66.0%		96.6%		1.69

Customer Insights

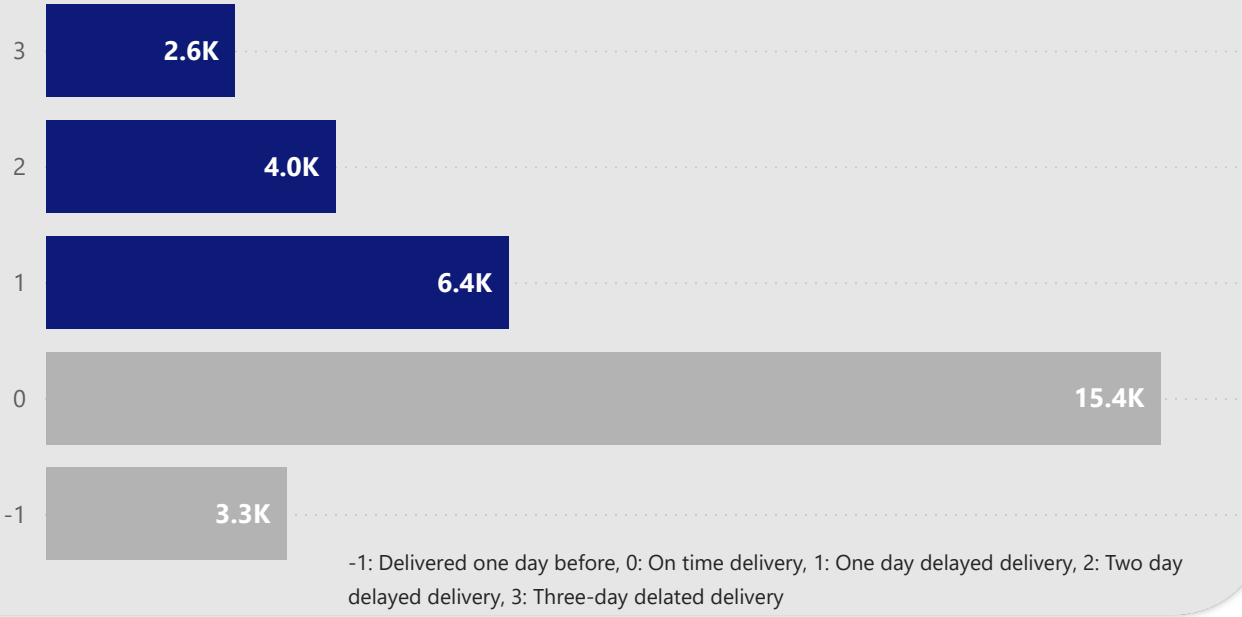
Customer Name	OTIF %	OT %	IF %	LIFR %	VOFR %	Total Orders	ADDD
Acclaimed Stores	15.5%	29.4%	52.4%	58.9%	95.8%	3510	1.81
Atlas Stores	39.6%	71.8%	59.8%	75.5%	97.6%	1646	1.49
Chiptec Stores	38.7%	71.6%	60.4%	75.6%	97.6%	1642	1.46
Coolblue	13.7%	29.1%	44.7%	51.5%	95.1%	2437	1.83
Elite Mart	24.4%	72.4%	37.9%	52.7%	95.3%	1637	1.47
Expert Mart	39.1%	72.5%	59.8%	75.5%	97.4%	1657	1.48
Expression Stores	38.4%	69.9%	60.8%	75.3%	97.5%	1662	1.56
Info Stores	25.5%	70.9%	41.2%	53.1%	95.2%	1669	1.55
Logic Stores	38.8%	70.8%	60.1%	74.4%	97.5%	1676	1.52
Lotus Mart	16.3%	28.1%	53.4%	60.1%	96.0%	3550	1.82
Propel Mart	40.9%	73.6%	59.7%	75.6%	97.7%	2424	1.45
Rel Fresh	38.2%	72.3%	58.7%	74.5%	97.4%	2457	1.52
Sorefoz Mart	25.9%	72.7%	39.2%	53.4%	95.3%	1661	1.48
Vijay Stores	28.3%	72.4%	45.0%	59.2%	95.9%	2468	1.50
Viveks Stores	39.4%	70.6%	60.1%	75.1%	97.6%	1633	1.57
Total	29.0%	59.0%	52.8%	66.0%	96.6%	31729	1.69

Conditional formatted based on the gap to Target, Darker color (high gap) - Lighter color (low gap)

On an average, Orders getting delayed

1.69 days to be delivered from the agreed delivery date

13K Orders have been delivered late from the agreed delivery date



OTIF % Performance Trend

OTIF %

OT %

IF %

LIFR %

VOFR %

