

# Credit Card Transaction Report

F

M

Week\_Start\_Date

All

Revenue

11M

Interest Earned

7.83M

Transaction Amt

44M

Transaction Cost

655K

Low

High

Medium

Q4

Q3

Q2

Q1

Silver

Blue

Gold

Platinum

Card\_Category Sum of Revenue Sum of Total\_Trans\_Amt Sum of Interest\_Earned

Blue	9166248	36897840	6,483,728.13
Silver	998590	4582354	811,510.32
Gold	429994	2024078	373,784.16
Total	10777127	44457586	7,830,651.66

Week\_num2 Previous\_Week\_Revenue Current\_Week\_Revenue WOW\_Revenue

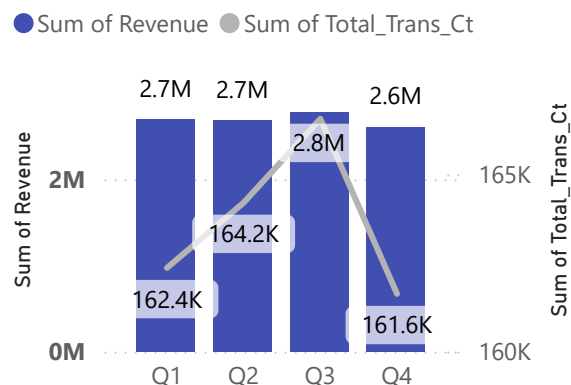
52  
51

205,164.10  
201,758.11

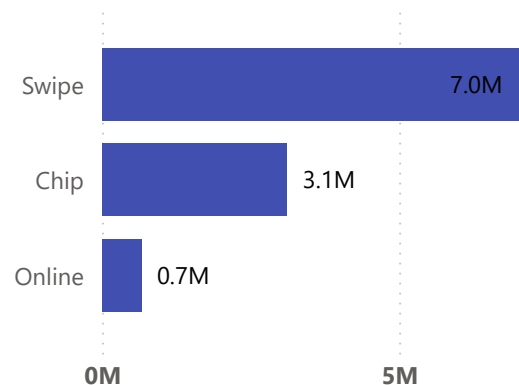
184457  
205164

-10.09%  
1.69%

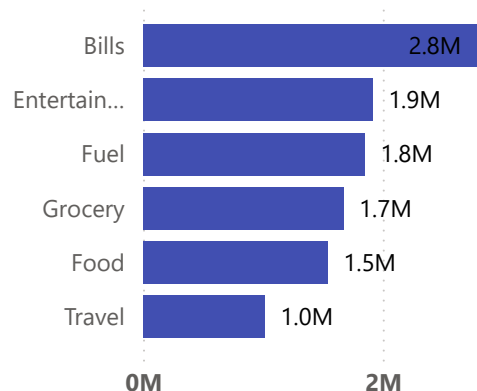
QTR Revenue and Total Trans Count



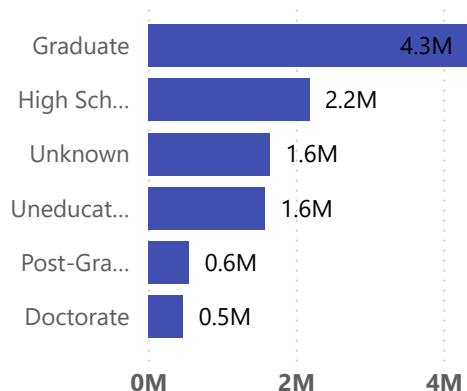
Revenue by Chip Use



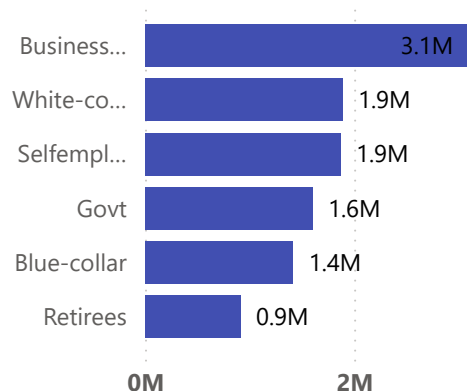
Revenue by Expenditure Type



Revenue by Education



Revenue by Job



Revenue by Card Type

